[MS-WSRVCRR-Diff]:

WS-ReliableMessaging Protocol: Reliable Request-Reply Extension

Intellectual Property Rights Notice for Open Specifications Documentation

- **Technical Documentation.** Microsoft publishes Open Specifications documentation ("this documentation") for protocols, file formats, data portability, computer languages, and standards as well as overviews of the interaction among each of these technologies support. Additionally, overview documents cover inter-protocol relationships and interactions.
- Copyrights. This documentation is covered by Microsoft copyrights. Regardless of any other terms that are contained in the terms of use for the Microsoft website that hosts this documentation, you maycan make copies of it in order to develop implementations of the technologies that are described in the Open Specifications this documentation and maycan distribute portions of it in your implementations usingthat use these technologies or in your documentation as necessary to properly document the implementation. You maycan also distribute in your implementation, with or without modification, any schema, IDL'sschemas, IDLs, or code samples that are included in the documentation. This permission also applies to any documents that are referenced in the Open Specifications, documentation.
- No Trade Secrets. Microsoft does not claim any trade secret rights in this documentation.
- Patents. Microsoft has patents that maymight cover your implementations of the technologies described in the Open Specifications, documentation. Neither this notice nor Microsoft's delivery of thethis documentation grants any licenses under those patents or any other Microsoft patents. However, a given Open Specification maySpecifications document might be covered by the Microsoft Open Specifications Promise or the Microsoft Community Promise. If you would prefer a written license, or if the technologies described in the Open Specificationsthis documentation are not covered by the Open Specifications Promise or Community Promise, as applicable, patent licenses are available by contacting iplg@microsoft.com.
- Trademarks. The names of companies and products contained in this documentation maymight
 be covered by trademarks or similar intellectual property rights. This notice does not grant any
 licenses under those rights. For a list of Microsoft trademarks, visit
 www.microsoft.com/trademarks.
- Fictitious Names. The example companies, organizations, products, domain names, e-mailemail addresses, logos, people, places, and events that are depicted in this documentation are fictitious. No association with any real company, organization, product, domain name, email address, logo, person, place, or event is intended or should be inferred.

Reservation of Rights. All other rights are reserved, and this notice does not grant any rights other than <u>as</u> specifically described above, whether by implication, estoppel, or otherwise.

Tools. The Open Specifications dodocumentation does not require the use of Microsoft programming tools or programming environments in order for you to develop an implementation. If you have access to Microsoft programming tools and environments, you are free to take advantage of them. Certain Open Specifications documents are intended for use in conjunction with publicly available standards specifications and network programming art, and assumes, as such, assume that the reader either is familiar with the aforementioned material or has immediate access to it.

Revision Summary

Date	Revision History	Revision Class	Comments
4/8/2008	0.1	New	Version 0.1 release
6/20/2008	0.1.1	Editorial	Changed language and formatting in the technical content.
7/25/2008	0.1.2	Editorial	Changed language and formatting in the technical content.
8/29/2008	0.1.3	Editorial	Changed language and formatting in the technical content.
10/24/2008	0.1.4	Editorial	Changed language and formatting in the technical content.
12/5/2008	0.1.5	Editorial	Changed language and formatting in the technical content.
1/16/2009	0.1.6	Editorial	Changed language and formatting in the technical content.
2/27/2009	0.1.7	Editorial	Changed language and formatting in the technical content.
4/10/2009	0.1.8	Editorial	Changed language and formatting in the technical content.
5/22/2009	0.1.9	Editorial	Changed language and formatting in the technical content.
7/2/2009	0.1.10	Editorial	Changed language and formatting in the technical content.
8/14/2009	0.1.11	Editorial	Changed language and formatting in the technical content.
9/25/2009	0.2	Minor	Clarified the meaning of the technical content.
11/6/2009	0.2.1	Editorial	Changed language and formatting in the technical content.
12/18/2009	1.0	Major	Updated and revised the technical content.
1/29/2010	1.0.1	Editorial	Changed language and formatting in the technical content.
3/12/2010	2.0	Major	Updated and revised the technical content.
4/23/2010	2.0.1	Editorial	Changed language and formatting in the technical content.
6/4/2010	2.0.2	Editorial	Changed language and formatting in the technical content.
7/16/2010	3.0	Major	Updated and revised the technical content.
8/27/2010	4.0	Major	Updated and revised the technical content.
10/8/2010	4.0	None	No changes to the meaning, language, or formatting of the technical content.
11/19/2010	4.0	None	No changes to the meaning, language, or formatting of the technical content.
1/7/2011	4.0	None	No changes to the meaning, language, or formatting of the technical content.
2/11/2011	4.0	None	No changes to the meaning, language, or formatting of the technical content.
3/25/2011	4.0	None	No changes to the meaning, language, or formatting of the technical content.
5/6/2011	4.0	None	No changes to the meaning, language, or formatting of the technical content.

Date	Revision History	Revision Class	Comments
6/17/2011	4.1	Minor	Clarified the meaning of the technical content.
9/23/2011	4.1	None	No changes to the meaning, language, or formatting of the technical content.
12/16/2011	5.0	Major	Updated and revised the technical content.
3/30/2012	5.0	None	No changes to the meaning, language, or formatting of the technical content.
7/12/2012	5.0	None	No changes to the meaning, language, or formatting of the technical content.
10/25/2012	5.0	None	No changes to the meaning, language, or formatting of the technical content.
1/31/2013	5.1	Minor	Clarified the meaning of the technical content.
8/8/2013	5.1	None	No changes to the meaning, language, or formatting of the technical content.
11/14/2013	5.1	None	No changes to the meaning, language, or formatting of the technical content.
2/13/2014	6.0	Major	Updated and revised the technical content.
5/15/2014	7.0	Major	Updated and revised the technical content.
6/30/2015	8.0	Major	Significantly changed the technical content.
10/16/2015	8.0	No Change <u>None</u>	No changes to the meaning, language, or formatting of the technical content.

Table of Contents

1			tion	
	1.1		sary	
	1.2		erences	
	1.2.1		Normative References	
	1.2.2		Informative References	
	1.3		rview	
	1.4	Rela	tionship to Other Protocols	. 9
	1.5	Prei	equisites/Preconditions	10
	1.6		licability Statement	
	1.7	Ver	sioning and Capability Negotiation	10
	1.8	Ven	dor-Extensible Fields	10
	1.9	Sta	ndards Assignments	10
2	Moss	200	S	11
_	2.1		nsport	
	2.1		sage Syntax	
	2.2.1		Request Message	
	2.2.1			
	2.2.2		Response Message	
	2.2.3		CreateSequence Message	
			CreateSequenceResponse Message	
	2.2.5		CloseSequence Message	
	2.2.6		CloseSequenceResponse Message	
	2.2.7		TerminateSequence Message	
	2.2.8		TerminateSequenceResponse Message	
	2.2.9		Application Request Message	
	2.2.1		Application Response Message	
	2.2.1	1	Empty Response Message	13
	2 2 4	~		
	2.2.1	2	Null Response Message	14
3				
3		ocol	Null Response Message	15
3	Proto	col Reli	Null Response Message Details able Messaging Source Role Details	15 15
3	Proto 3.1 3.1.1	col Reli	Null Response Message Details	1 5 15 15
3	Proto 3.1 3.1.1 3.1	col Reli	Null Response Message	15 15 15 17
3	Proto 3.1 3.1.1 3.1 3.1	Reli	Null Response Message Details able Messaging Source Role Details Abstract Data Model INITIALIZED State OPENING State	15 15 15 17 17
3	Proto 3.1 3.1.1 3.1 3.1 3.1	.1.1 .1.2	Null Response Message Details able Messaging Source Role Details Abstract Data Model INITIALIZED State OPENING State OPEN State	15 15 15 17 17
3	Proto 3.1 3.1.1 3.1 3.1 3.1 3.1	.1.1 .1.2 .1.3	Null Response Message Details able Messaging Source Role Details Abstract Data Model INITIALIZED State OPENING State OPEN State CLOSING_SEQUENCES_PENDING State	15 15 17 17 18 18
3	Proto 3.1 3.1.1 3.1 3.1 3.1 3.1 3.1	.1.1 .1.2 .1.3	Null Response Message Details able Messaging Source Role Details Abstract Data Model. INITIALIZED State OPENING State OPEN State CLOSING_SEQUENCES_PENDING State CLOSING_SEQUENCES_COMPLETE State	15 15 17 17 18 18
3	Proto 3.1 3.1.1 3.1 3.1 3.1 3.1 3.1 3.1	.1.1 .1.2 .1.3 .1.4	Null Response Message Details able Messaging Source Role Details Abstract Data Model INITIALIZED State OPENING State OPEN State CLOSING_SEQUENCES_PENDING State CLOSING_SEQUENCES_COMPLETE State TERMINATING State	15 15 17 17 18 18 18
3	Proto 3.1 3.1.1 3.1 3.1 3.1 3.1 3.1 3.1 3.1	Reli .1.1 .1.2 .1.3 .1.4 .1.5 .1.6 .1.7	Null Response Message Details able Messaging Source Role Details Abstract Data Model. INITIALIZED State OPENING State OPEN State CLOSING_SEQUENCES_PENDING State CLOSING_SEQUENCES_COMPLETE State TERMINATING State CLOSED State	15 15 17 17 18 18 18 18
3	Proto 3.1 3.1.1 3.1 3.1 3.1 3.1 3.1 3.1	.1.1 .1.2 .1.3 .1.4 .1.5 .1.6	Null Response Message Details able Messaging Source Role Details Abstract Data Model. INITIALIZED State OPENING State. OPEN State CLOSING_SEQUENCES_PENDING State CLOSING_SEQUENCES_COMPLETE State TERMINATING State CLOSED State Timers	15 15 17 17 18 18 18 18
3	Proto 3.1 3.1.1 3.1 3.1 3.1 3.1 3.1 3.1 3.1 3	Reli .1.1 .1.2 .1.3 .1.4 .1.5 .1.6 .1.7	Null Response Message Details able Messaging Source Role Details Abstract Data Model. INITIALIZED State OPENING State. OPEN State CLOSING_SEQUENCES_PENDING State CLOSING_SEQUENCES_COMPLETE State TERMINATING State CLOSED State Timers Initialization	15 15 17 17 18 18 18 18 18
3	Proto 3.1 3.1.1 3.1 3.1 3.1 3.1 3.1 3.1 3.1 3	Reli .1.1 .1.2 .1.3 .1.4 .1.5 .1.6 .1.7	Null Response Message Details able Messaging Source Role Details Abstract Data Model. INITIALIZED State OPENING State OPEN State CLOSING_SEQUENCES_PENDING State CLOSING_SEQUENCES_COMPLETE State TERMINATING State CLOSED State Timers Initialization Higher-Layer Triggered Events	15 15 17 17 18 18 18 18 19
3	Proto 3.1 3.1.1 3.1 3.1 3.1 3.1 3.1 3.1 3.1.2 3.1.3 3.1.4 3.1.4	Reli .1.1 .1.2 .1.3 .1.4 .1.5 .1.6 .1.7	Null Response Message Details able Messaging Source Role Details Abstract Data Model. INITIALIZED State OPENING State OPEN State CLOSING_SEQUENCES_PENDING State CLOSING_SEQUENCES_COMPLETE State TERMINATING State CLOSED State Timers Initialization Higher-Layer Triggered Events OPEN Event	15 15 17 17 18 18 18 18 19 19
3	Proto 3.1 3.1.1 3.1 3.1 3.1 3.1 3.1 3.1 3.1 3	Reli .1.1 .1.2 .1.3 .1.4 .1.5 .1.6 .1.7	Null Response Message Details able Messaging Source Role Details Abstract Data Model	15 15 17 17 18 18 18 18 19 19 19
3	Proto 3.1 3.1.1 3.1 3.1 3.1 3.1 3.1 3.1 3.1 3	Reli .1.1 .1.2 .1.3 .1.4 .1.5 .1.6 .1.7	Null Response Message Details able Messaging Source Role Details Abstract Data Model	15 15 17 17 18 18 18 18 19 19 19 20
3	Proto 3.1 3.1.1 3.1 3.1 3.1 3.1 3.1 3.1 3.1 3	Reli .1.1 .1.2 .1.3 .1.4 .1.5 .1.6 .1.7	Null Response Message Details able Messaging Source Role Details Abstract Data Model	15 15 17 17 18 18 18 18 19 19 19 20 20
3	Proto 3.1 3.1.1 3.1 3.1 3.1 3.1 3.1 3.1 3.1.2 3.1.3 3.1.4 3.1 3.1 3.1.5 3.1	.1.1 .1.2 .1.3 .1.4 .1.5 .1.6 .1.7	Null Response Message Details able Messaging Source Role Details. Abstract Data Model. INITIALIZED State OPENING State OPEN State CLOSING_SEQUENCES_PENDING State CLOSING_SEQUENCES_COMPLETE State TERMINATING State. CLOSED State Timers Initialization. Higher-Layer Triggered Events OPEN Event. SEND_REQUEST Event CLOSE Event Message Processing Events and Sequencing Rules RESPONSE_RECEIVED Event	15 15 17 17 18 18 18 18 19 19 19 20 20
3	Prote 3.1 3.1.1 3.1 3.1 3.1 3.1 3.1 3.1.2 3.1.3 3.1.4 3.1 3.1 3.1.5 3.1 3.1.5 3.1 3.1.6	.1.1 .1.2 .1.3 .1.4 .1.5 .1.6 .1.7	Null Response Message Details able Messaging Source Role Details Abstract Data Model. INITIALIZED State OPENING State CLOSING_SEQUENCES_PENDING State CLOSING_SEQUENCES_COMPLETE State TERMINATING State CLOSED State Timers Initialization Higher-Layer Triggered Events OPEN Event SEND_REQUEST Event CLOSE Event Message Processing Events and Sequencing Rules RESPONSE_RECEIVED Event Timer Events	15 15 17 18 18 18 18 19 19 20 20 22
3	Prote 3.1 3.1.1 3.1 3.1 3.1 3.1 3.1.3 3.1.3 3.1.4 3.1 3.1.5 3.1 3.1.5 3.1 3.1.6 3.1.7	.1.1 .1.2 .1.3 .1.4 .1.5 .1.6 .1.7	Null Response Message Details able Messaging Source Role Details Abstract Data Model. INITIALIZED State OPENING State OPEN State CLOSING_SEQUENCES_PENDING State CLOSING_SEQUENCES_COMPLETE State TERMINATING State CLOSED State Timers Initialization Higher-Layer Triggered Events OPEN Event SEND_REQUEST Event CLOSE Event Message Processing Events and Sequencing Rules RESPONSE_RECEIVED Event Timer Events. Other Local Events	15 15 17 18 18 18 18 19 19 20 20 22 22 22
3	Prote 3.1 3.1.1 3.1 3.1 3.1 3.1 3.1.2 3.1.3 3.1.4 3.1 3.1.5 3.1 3.1.5 3.1 3.1.5 3.1 3.1.6 3.1.7 3.1	.1.1 .1.2 .1.3 .1.4 .1.5 .1.6 .1.7	Null Response Message Details able Messaging Source Role Details Abstract Data Model INITIALIZED State OPENING State OPEN State CLOSING_SEQUENCES_PENDING State CLOSING_SEQUENCES_COMPLETE State TERMINATING State CLOSED State Timers Initialization Higher-Layer Triggered Events OPEN Event SEND_REQUEST Event CLOSE Event Message Processing Events and Sequencing Rules RESPONSE_RECEIVED Event Timer Events Other Local Events FAULT Event	15 15 17 18 18 18 18 19 19 20 22 22 22 22
3	Prote 3.1 3.1.1 3.1 3.1 3.1 3.1 3.1.3 3.1 3.1	.1.1 .1.2 .1.3 .1.4 .1.5 .1.6 .1.7	Null Response Message Details able Messaging Source Role Details Abstract Data Model INITIALIZED State OPENING State OPEN State CLOSING_SEQUENCES_PENDING State CLOSING_SEQUENCES_COMPLETE State TERMINATING State CLOSED State Timers Initialization Higher-Layer Triggered Events OPEN Event SEND_REQUEST Event CLOSE Event Message Processing Events and Sequencing Rules RESPONSE_RECEIVED Event Timer Events Other Local Events FAULT Event SEQUENCES_COMPLETE Event	15 15 17 18 18 18 18 19 19 20 22 22 22 22 22
3	Prote 3.1 3.1.1 3.1 3.1 3.1 3.1 3.1 3.1 3.1 3	.1.1 .1.2 .1.3 .1.4 .1.5 .1.6 .1.7 .4.1 .4.2 .4.3 .5.1	Null Response Message Details able Messaging Source Role Details Abstract Data Model INITIALIZED State OPENING State OPEN State CLOSING_SEQUENCES_PENDING State CLOSING_SEQUENCES_COMPLETE State TERMINATING State CLOSED State Timers Initialization Higher-Layer Triggered Events OPEN Event SEND_REQUEST Event CLOSE Event Message Processing Events and Sequencing Rules RESPONSE_RECEIVED Event Timer Events Other Local Events FAULT Event SEQUENCES_COMPLETE Event PREPARE_ACKNOWLEDGEMENT Event	15 15 17 17 18 18 18 18 19 19 20 22 22 22 22 23
3	Prote 3.1 3.1.1 3.1 3.1 3.1 3.1 3.1 3.1 3.1 3	.1.1 .1.2 .1.3 .1.4 .1.5 .1.6 .1.7 .4.1 .7.1 .7.2 .7.3 Reli	Null Response Message Details able Messaging Source Role Details Abstract Data Model INITIALIZED State OPENING State OPEN State CLOSING_SEQUENCES_PENDING State CLOSING_SEQUENCES_COMPLETE State TERMINATING State CLOSED State Timers Initialization Higher-Layer Triggered Events OPEN Event SEND_REQUEST Event CLOSE Event Message Processing Events and Sequencing Rules RESPONSE_RECEIVED Event Timer Events Other Local Events FAULT Event SEQUENCES_COMPLETE Event PREPARE_ACKNOWLEDGEMENT Event able Messaging Destination Details	15 15 17 18 18 18 18 19 19 20 22 22 22 23 23
3	Prote 3.1 3.1.1 3.1 3.1 3.1 3.1 3.1 3.1.3 3.1 3.1	.1.1 .1.2 .1.3 .1.4 .1.5 .1.6 .1.7 .4.1 .7.1 .7.2 .7.3 Reli	Null Response Message Details able Messaging Source Role Details Abstract Data Model	15 15 17 18 18 18 18 19 19 20 22 22 23 23 23

	3.2.1.2	OPEN State	
	3.2.1.3	TERMINATING State	26
	3.2.1.4	CLOSED State	26
	3.2.2	Timers	26
	3.2.3	Initialization	26
	3.2.4	Higher-Layer Triggered Events	26
	3.2.4.1	SEND_RESPONSE Event	
	3.2.5	Message Processing Events and Sequencing Rules	27
	3.2.5.1	REQUEST_RECEIVED	27
		Timer Events	
	3.2.7	Other Local Events	30
	3.2.7.1	FAULT Event	
	3.2.7.2	ACKNOWLEDGEMENT_RECEIVED Event	30
	3.2.7.3	PREPARE_ACKNOWLEDGEMENT Event	30
1	Protocol	Examples	31
•		ReliableMessaging 1.0	
		Establish the Sequences	
		Reliable Request-Response Exchange	
		Close and Terminate the Sequences	
		ReliableMessaging 1.1	
		Establish the Sequences	
		Reliable Request-Response Exchange	
		Close and Terminate the Sequences	
_	Security		42
,		urity Considerations for Implementers	
		x of Security Parameters	
		·	
5	Appendix	A: Product Behavior	43
7	Change T	racking	44
2	Index	_	45

1 Introduction

The WS-ReliableMessaging Protocol: Reliable Request-Reply Extension, as specified in [WSRM1-0] and [WSRM1-1], assumes the use of duplex underlying protocols in order to provide support for applications that want to interact using a request-response message exchange pattern. The WS-ReliableMessaging Protocol: Reliable Request-Reply Extension enables these applications to communicate reliably over transfer protocols that support only **SOAP Request-Response**.

Sections 1.5, 1.8, 1.9, 2, and 3 of this specification are normative and can contain the terms MAY, SHOULD, MUST, MUST NOT, and SHOULD NOT as defined in [RFC2119]. Sections 1.5 and 1.9 are also normative but do not contain those terms. All other sections and examples in this specification are informative.

1.1 Glossary

The This document uses the following terms are specific to this document:

- **anonymous IRI**: The anonymous Internationalized Resource Identifier as specified in section 3.2.1 of [WSA].
- **endpoint**: An entity, processor, or resource that can be referenced where Web service messages are originated or targeted.
- endpoint reference (EPR): As specified in section 2 of [WSA].
- **Reliable Messaging (RM):** The transfer of **SOAP** messages between distributed applications in the presence of software component, system, or network failures.
- **reliable messaging destination (RMD)**: An endpoint that receives a message. For more information, see [WSRM1-0], [WSRM1-1], and [WSRM1-2].
- **reliable messaging source (RMS)**: An endpoint that sends a message. For more information, see [WSRM1-0], [WSRM1-1], and [WSRM1-2].
- replay: A rule of usage defined in the replay model, as specified in [WSO2-Replay].
- **request**: A **SOAP** message with additional constraints as specified in [MS-WSRVCRR] section 2.2.1.
- **request message**: A **SOAP** message with additional constraints as specified in Request Message (section 2.2.1).
- **response**: A **SOAP** message with additional constraints as specified in [MS-WSRVCRR] section 2.2.2.
- **response message**: A **SOAP** message with additional constraints as specified in Response Message (section 2.2.2).
- sequence: A one-way, uniquely identifiable batch of messages between an RMS and an RMD.
- **SOAP**: A lightweight protocol for exchanging structured information in a decentralized, distributed environment. **SOAP** uses XML technologies to define an extensible messaging framework, which provides a message construct that can be exchanged over a variety of underlying protocols. The framework has been designed to be independent of any particular programming model and other implementation-specific semantics. SOAP 1.2 supersedes SOAP 1.1. See [SOAP1.2-1/2003].
- **SOAP Request-Response**: The SOAP Request-Response Message Exchange Pattern as specified in [SOAP1.2-2/2007] section 6 or SOAP over HTTP as specified in [SOAP1.1] section 6.

- **Uniform Resource Identifier (URI)**: A string that identifies a resource. The URI is an addressing mechanism defined in Internet Engineering Task Force (IETF) Uniform Resource Identifier (URI): Generic Syntax [RFC3986].
- **Web Services Reliable Messaging (WSRM) Protocol**: A protocol that defines mechanisms that enable web services to ensure delivery of messages over unreliable communication networks. The WSRM Protocol allows different operating and middleware systems to reliably exchange these messages.
- **WSRM Protocol**: The Web Services Reliable Messaging Protocol (WS-ReliableMessaging) as specified in [WSRM1-0] and [WSRM1-1].
- MAY, SHOULD, MUST, SHOULD NOT, MUST NOT: These terms (in all caps) are used as defined in [RFC2119]. All statements of optional behavior use either MAY, SHOULD, or SHOULD NOT.

1.2 References

Links to a document in the Microsoft Open Specifications library point to the correct section in the most recently published version of the referenced document. However, because individual documents in the library are not updated at the same time, the section numbers in the documents may not match. You can confirm the correct section numbering by checking the Errata.

1.2.1 Normative References

We conduct frequent surveys of the normative references to assure their continued availability. If you have any issue with finding a normative reference, please contact dochelp@microsoft.com. We will assist you in finding the relevant information.

[RFC2119] Bradner, S., "Key words for use in RFCs to Indicate Requirement Levels", BCP 14, RFC 2119, March 1997, http://www.rfc-editor.org/rfc/rfc2119.txt

[SOAP1.1] Box, D., Ehnebuske, D., Kakivaya, G., et al., "Simple Object Access Protocol (SOAP) 1.1", May 2000, http://www.w3.org/TR/2000/NOTE-SOAP-20000508/

[SOAP1.2-1/2007] Gudgin, M., Hadley, M., Mendelsohn, N., et al., "SOAP Version 1.2 Part 1: Messaging Framework (Second Edition)", W3C Recommendation 27, April 2007, http://www.w3.org/TR/2007/REC-soap12-part1-20070427/

[SOAP1.2-2/2007] Gudgin, M., Hadley, M., Mendelsohn, N., et al., "SOAP Version 1.2 Part 2: Adjuncts (Second Edition)", W3C Recommendation, April 2007, http://www.w3.org/TR/2007/REC-soap12-part2-20070427

[WSASB] Gudgin, M., Hadley, M., and Rogers, T., Eds., "Web Services Addressing 1.0 - SOAP Binding", W3C Recommendation, May 2006, http://www.w3.org/TR/2006/REC-ws-addr-soap-20060509/

[WSA] Gudgin, M., Hadley, M., and Rogers, T., "Web Services Addressing 1.0 - Core", W3C Recommendation, May 2006, http://www.w3.org/TR/2006/REC-ws-addr-core-20060509/

[WSRM1-0] Bilorusets, R., "Web Services Reliable Messaging Protocol (WS-ReliableMessaging)", February 2005, http://specs.xmlsoap.org/ws/2005/02/rm/

[WSRM1-1] Fremantle, P., Patil, S., Davis, D., et al., "Web Services Reliable Messaging (WS-ReliableMessaging) Version 1.1", January 2008, http://docs.oasis-open.org/ws-rx/wsrm/200702/wsrm-1.1-spec-os-01-e1.html

[WSRM1-2] Fremantle, P., Patil, S., Davis, D., et al., "Web Services Reliable Messaging (WS-ReliableMessaging) Version 1.2", February 2009, http://docs.oasis-open.org/ws-rx/wsrm/200702/wsrm-1.2-spec-os.html

1.2.2 Informative References

[RFC4346] Dierks, T., and Rescorla, E., "The Transport Layer Security (TLS) Protocol Version 1.1", RFC 4346, April 2006, http://www.ietf.org/rfc/rfc4346.txt

[WSO2-Replay] Fremantle, P., and Goodner, M., "Replay Model", http://wso2.org/library/2792

[WSSP1.3] OASIS Standard, "WS-SecurityPolicy 1.3", February 2009, http://docs.oasis-open.org/ws-sx/ws-securitypolicy/v1.3/os/ws-securitypolicy-1.3-spec-os.doc

1.3 Overview

The WS-ReliableMessaging Protocol: Reliable Request-Reply Extension specifies a composition of the **WSRM Protocol** with the SOAP Request-Response specified in [SOAP1.2-2/2007] section 6 or SOAP over HTTP as specified in [SOAP1.1] section 6. The composition is achieved by restricting the use of the WSRM Protocol. A key restriction is a rule of usage known as **replay** [WSO2-Replay]. Replay stipulates that a **Reliable Messaging Source (RMS)** is to continue to retransmit a **request** until a **response** is received that includes an acknowledgment header block that acknowledges the request. These replays provide a mechanism for the **RMD** to retransmit unacknowledged responses.

The following figure illustrates part of a message exchange between an RM Source (RMS) and an RMD, where the RMS is anonymous and the message exchange pattern is request-response. The RMS establishes a pair of **sequences** and attempts to send three **request messages**: request 1, request 2, and request 3. The responses that the RMD sends are response 1, response 2, and response 3, respectively. Response 2 is lost and the RMS replays request 2, even though response 3 acknowledged request 2 in order to provide the RMD with an opportunity to replay response 2. After the RMS receives response 2, the RMS closes the sequences (acknowledging all the responses) and then terminates the sequences.

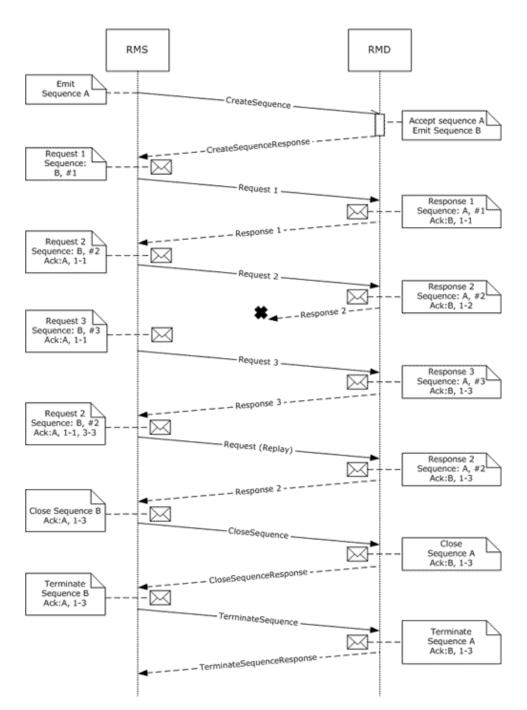


Figure 1: Message flow with replay

1.4 Relationship to Other Protocols

The WS-ReliableMessaging Protocol: Reliable Request-Reply Extension requires the use of [WSRM1-0], [WSRM1-1] or [WSRM1-2]. There is no preferred WSRM Protocol to be used with the WS-ReliableMessaging Protocol: Reliable Request-Reply Extension.

1.5 Prerequisites/Preconditions

The WS-ReliableMessaging Protocol: Reliable Request-Reply Extension has the following preconditions:

- The underlying protocol supports SOAP Request-Response.
- An implementation of the WSRM Protocol is available.

1.6 Applicability Statement

The WS-ReliableMessaging Protocol: Reliable Request-Reply Extension is applicable when it is required, when an application request-response message exchange pattern is to be used, and when uncorrelated two-way **SOAP** messaging is not possible.

1.7 Versioning and Capability Negotiation

This specification covers versioning issues in the following areas:

- **Supported Transports:** This protocol can be implemented by using transports that support the SOAP Request-Response as described in section 2.1.
- Protocol Versions: This protocol requires [WSRM1-0] and [WSRM1-1].<1><2>
- **Capability Negotiation:** This protocol does not support negotiation of the version to use. Instead, <u>configure</u> an implementation <u>must be configured</u> to process only messages as described in section 2.1.

1.8 Vendor-Extensible Fields

This protocol has no vendor-extensible fields.

1.9 Standards Assignments

There are no standards assignments for this protocol.

2 Messages

2.1 Transport

The underlying protocol MUST support the SOAP Request-Response as specified in [SOAP1.2-2/2007] section 6 or SOAP over HTTP as specified in [SOAP1.1] section 6.

2.2 Message Syntax

This section describes the messages used by the WS-ReliableMessaging Protocol: Reliable Request-Reply Extension. The messages specified in this section are SOAP messages as specified in [SOAP1.1] section 4 or [SOAP1.2-1/2007] section 5 and they make use of the addressing properties defined in [WSA] section 3. Addressing properties MUST be rendered into SOAP as specified in [WSASB].

The messages use elements that are specified by the WSRM Protocol and place additional constraints on their syntax. Except where noted, these constraints are the same for [WSRM1-0] and [WSRM1-1] elements.

2.2.1 Request Message

Request messages are SOAP messages with the following additional constraints:

- Request messages MUST use the anonymous IRI address as the address of the reply endpoint and [fault endpoint] addressing properties.
- Request messages MUST include the [action], [destination], and [reference parameters] addressing properties as specified in [WSA] section 3.3.
- Request messages MUST include a [message id] addressing property.

2.2.2 Response Message

Response messages are SOAP messages with the following additional constraints:

- Response messages MUST include the [action], [destination], [relationship], and [reference parameters] addressing properties as specified in [WSA] section 3.4.
- Response messages MUST follow the rules for use of the anonymous IRI address specified in [WSASB] section 5.1.

2.2.3 CreateSequence Message

The CreateSequence message is a request message used for establishing a pair of sequences.

- The SOAP body MUST be the CreateSequence element as specified in [WSRM1-0] section 3.4 or [WSRM1-1] section 3.4 with the following additional constraints:
 - The CreateSequence element MUST include an Offer element.
 - For [WSRM1-1]:
 - The Address element of the Endpoint Reference element in the Endpoint element in the Offer element MUST be the anonymous IRI.
 - The Address element of the endpoint reference element in the AcksTo element MUST be the anonymous IRI.

2.2.4 CreateSequenceResponse Message

The CreateSequenceResponse message is a response message used for establishing a pair of sequences.

- For [WSRM1-1]:
 - The SOAP body MUST be the CreateSequenceResponse element, as specified in [WSRM1-1] section 3.4, with the following additional constraints:
 - The Accept element MUST be present.
- For [WSRM1-0]:
 - The SOAP body MUST be the CreateSequenceResponse element, as specified in [WSRM1-0] section 3.4.

2.2.5 CloseSequence Message

The CloseSequence message is a request message used for closing a pair of sequences.

- For [WSRM1-0]:
 - The SOAP body MUST be empty.
 - The SOAP header element MUST include a sequence header block.
 - The sequence header block MUST include a LastMessage element.
 - The SOAP header element MUST include a SequenceAcknowledgement header block.
- For [WSRM1-1]:
 - The SOAP body MUST be the CloseSequence element, as specified in [WSRM1-1] section 3.5, with the following additional constraints:
 - A LastMsgNumber element MUST be present.
 - The SOAP header element MUST include a SequenceAcknowledgement header block.

2.2.6 CloseSequenceResponse Message

The CloseSequenceResponse message is a response message used for closing a pair or sequences:

- For [WSRM1-0]:
 - The SOAP body MUST be empty.
 - The SOAP header element MUST include a Sequence header block, which MUST include a LastMessage element.
 - The SOAP header element MUST include a SequenceAcknowledgement header block.
- For [WSRM1-1]:
 - The SOAP body MUST be the CloseSequenceResponse element as specified in [WSRM1-1] section 3.5.
 - The SOAP header element MUST include a SequenceAcknowledgement header block.
- A LastMsgNumber element MUST be present.

2.2.7 TerminateSequence Message

The TerminateSequence message is a request message used for terminating a pair of sequences:

- The SOAP body MUST be the TerminateSequence element as specified in [WSRM1-0] section 3.5 and [WSRM1-1] section 3.6.
- The SOAP header element MUST contain a SequenceAcknowledgement header block.

2.2.8 TerminateSequenceResponse Message

The TerminateSequenceResponse message is a response message used for terminating a pair of sequences:

- For [WSRM1-0]:
 - The SOAP body MUST be the TerminateSequence element as specified in [WSRM1-0] section 3.5.
 - The SOAP header element MUST contain a SequenceAcknowledgement header block.
- For [WSRM1-1]:
 - The SOAP body MUST be the TerminateSequenceResponse element as specified in [WSRM1-1] section 3.6.
 - The SOAP header element MUST contain a SequenceAcknowledgement header block.

2.2.9 Application Request Message

The Application Request message is a request message with the following additional constraints:

• The SOAP header element MUST contain a Sequence header block.

2.2.10 Application Response Message

The Application Response message is a response message with the following additional constraints:

- The SOAP header element MUST contain a SequenceAcknowledgement header block.
- For [WSRM1-1]:
 - The SequenceAcknowledgement header block MUST NOT contain the Final element.
- The SOAP header element MUST contain a Sequence header block.

2.2.11 Empty Response Message

The Empty Response message is a response message with the following additional constraints:

- The SOAP header element MUST contain a SequenceAcknowledgement header block.
- For [WSRM1-1]:
 - The SequenceAcknowledgement header block MUST NOT contain the Final element.
- The value of the action addressing information element MUST be:
 - For [WSRM1-0] SequenceAcknowledgement

• For [WSRM1-1] SequenceAcknowledgement

2.2.12 Null Response Message

The Null Response message represents the response to a request message for which there is no response, as specified in [SOAP1.2-2/2007] section 6.2 and [SOAP1.1] section 6.2.

3 Protocol Details

This section describes the WS-ReliableMessaging Protocol: Reliable Request-Reply Extension from the perspective of two distinct roles. The RMS role describes behaviors and requirements relevant to a pair of sequences that an RMS manages. The RMD role describes behaviors and requirements relevant to a pair of sequences that an RMD manages. These requirements and behaviors are described in section 3.1 for the RMS role and in section 3.2 for the RMD role.

3.1 Reliable Messaging Source Role Details

3.1.1 Abstract Data Model

This section describes a conceptual model of possible data organization that an implementation maintains to participate in this protocol. The described organization is provided to facilitate the explanation of how the protocol behaves. This document does not mandate that implementations adhere to this model as long as their external behavior is consistent with that described in this document.

An RMS MUST maintain the following data elements:

- State: An enumeration with the following possible values:
 - INITIALIZED
 - OPENING
 - OPEN
 - CLOSING_SEQUENCES_PENDING
 - CLOSING_SEQUENCES_COMPLETE
 - TERMINATING
 - CLOSED
 - FAULTED
- **Next Sequence Number:** A nonnegative integer value. This value is the sequence number for the next Application Request message.
- **Maximum Replay Count:** A nonnegative integer value: the maximum number of times a given request can be replayed.
- Transmission Timeout: A nonnegative time span. This value is the amount of time to wait for response messages.
- **Request List:** A list of Request Holder objects. A Request Holder object MUST include the following data elements about a single request:
 - Request Identifier: A unique identifier used for finding a Request Holder when a protocol request finishes.
 - Request Message: An Application Request message.
 - Replay Count: A nonnegative integer value, the number of times a request message has been replayed.

- **Response Sequence Number List:** A list of nonnegative integer values that contains the sequence numbers of all Application Response messages received.
- **Inbound Sequence Identifier:** The unique **Uniform Resource Identifier (URI)** of the sequence used for **reliable** transfer of messages from the RMD to the RMS.
- **Outbound Sequence Identifier:** The unique URI of the sequence used for reliable transfer of messages from the RMS to the RMD.
- For the **WSRM Version:** An enumeration with the following possible values:
 - WSRM10
 - WSRM11
 - WSRM12
- The following figure shows the relationship among the RMS role states.

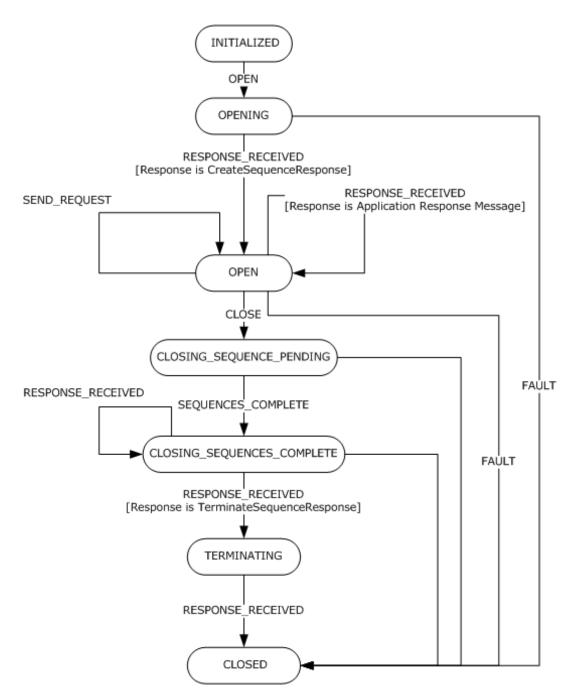


Figure 2: State diagram for the RMS role

3.1.1.1 INITIALIZED State

The following Higher-Layer event is processed in this state:

OPEN

3.1.1.2 OPENING State

The following Message Processing event is processed in this state:

RESPONSE_RECEIVED

The following Local event is processed in this state:

FAULT

3.1.1.3 OPEN State

The following Higher-Layer events are processed in this state:

- SEND_REQUEST
- CLOSE

The following Message Processing event is processed in this state:

RESPONSE RECEIVED

The following Local event is processed in this state:

FAULT

3.1.1.4 CLOSING_SEQUENCES_PENDING State

The following Message Processing event is processed in this state:

RESPONSE_RECEIVED

The following Local events are processed in this state:

- SEQUENCES COMPLETE
- FAULT

3.1.1.5 CLOSING_SEQUENCES_COMPLETE State

The following Message Processing event is processed in this state:

RESPONSE_RECEIVED

The following Local event is processed in this state:

FAULT

3.1.1.6 TERMINATING State

The following Message Processing event is processed in this state:

RESPONSE_RECEIVED

3.1.1.7 CLOSED State

No events are signaled in this state.

3.1.2 Timers

No timers are defined for the RMS role.

3.1.3 Initialization

During initialization of the RMS role:

- The **State** field MUST be set to INITIALIZED.
- The **Next Sequence Number** field MUST be set to 1.
- The Request List list MUST be created and empty.
- The Maximum Replay Count field MUST be set to an implementation-specific value.
- The **Transmission Timeout** field MUST be set to an implementation-specific value.
- The Response Sequence Number List MUST be created and empty.
- The value of the **Inbound Sequence Identifier** field MUST be empty.
- The value of the Outbound Sequence Identifier field MUST be empty.
- The value of the WSRM Version field MUST be set according to the version of the WSRM that the RMS wants to use: WSRM10 for [WSRM1-0] or WSRM11 for [WSRM1-1].

3.1.4 Higher-Layer Triggered Events

3.1.4.1 OPEN Event

If the OPEN event is signaled, the RMS role MUST perform the following actions:

- Set the value of the **State** field to OPENING.
- Create a new CreateSequence message.
- Set Inbound Sequence Identifier to the value of a new unique URI.
- Set the Identifier element in the Offer element in the CreateSequence element in the body of the CreateSequence message to the value of **Inbound Sequence Identifier**.
- Send the CreateSequence message on the underlying protocol.

3.1.4.2 SEND_REQUEST Event

This event MUST be signaled with the following argument:

Request: A request message

If the SEND_REQUEST event is signaled, the RMS role MUST perform the following actions:

- Add a Sequence header block to request.
- Set the value of the Identifier element in the Sequence header block to the value of the Outbound Sequence Identifier field.
- Set the value of the MessageNumber element in the Sequence header block to the value of the Next Sequence Number field.
- Increment the value of the Next Sequence Number field by 1.
- If Response Sequence Number List is not empty:

- Add a SequenceAcknowledgement header block to the Header element of the request.
- Set the value of the Identifier element in the SequenceAcknowledgement block in the Header element of the request to the value of the Inbound Sequence Identifier field.
- Add the sequence numbers in Response Sequence Number List to the SequenceAcknowledgement header block in the Header element of request by adding Acknowledgement Range elements as specified in [WSRM1-0] section 3.2 or [WSRM1-1] section 3.9.
- Create a new Request Holder.
- Create a new Unique Identifier.
- Set the value of the Request Identifier field of the Request Holder to the value of the Unique Identifier.
- Set the Request Message field of the Request Holder to request.
- Set the **Replay Count** field of the Request Holder to 0.
- Add the Request Holder to the **Request List**.
- Send the request on the underlying protocol passing Transmission Timeout and the Unique Identifier.

3.1.4.3 CLOSE Event

If the CLOSE event is signaled, the RMS role MUST perform the following actions:

- Set the value of the **State** field to CLOSING_SEQUENCES_PENDING.
- If the Request List is empty:
 - Signal the SEQUENCES_COMPLETE event.

3.1.5 Message Processing Events and Sequencing Rules

3.1.5.1 RESPONSE RECEIVED Event

This event is signaled by the underlying protocol when a response message is received. This event MUST be signaled with the following arguments:

- Response: A response message.
- **Request Identifier:** A unique identifier previously used when sending a request message on the underlying protocol.
- Timeout Expired: A BOOLEAN value; true if the underlying protocol request time-out expired, false otherwise.

If RESPONSE RECEIVED is signaled, the RMS role MUST perform the following actions:

- If the value of the **State** field is OPENING:
 - If Response is a CreateSequenceResponse message:
 - Set the value of the **Outbound Sequence Identifier** field to the value of the Identifier element in the CreateSequenceResponse element in the body of Response.

- Set the value of the State field to OPEN.
- Otherwise:
 - Signal the FAULT event.
- Otherwise, if the value of the State field is OPEN or CLOSING_SEQUENCES_PENDING:
 - Look up a Request Holder in the Request List where the value of the Request Identifier field is equal to the value of Request Identifier.
 - If the lookup is successful:
 - If Timeout Expired is true or Response is a Null Response message:
 - Increment the value of the **Replay Count** field of the Request Holder by 1.
 - If the value of the **Replay Count** field of the Request Holder is greater than the value of the **Maximum Replay Count** field:
 - Signal the FAULT event.
 - Otherwise:
 - Send the Request Message field of the Request Holder on the underlying protocol passing Transmission Timeout and Request Identifier.
 - Otherwise, if Response is an Application Response message:
 - If the SequenceAcknowledgement header block in the Header element of Response does not acknowledge the sequence number in the Sequence header block in the Header element of the **Request** field of Holder:
 - Signal the FAULT event.
 - Remove the Request Holder from the Request List.
 - For each Sequence Number acknowledged in the Acknowledgement Range elements in the SequenceAcknowledgement header block in the Header element of Response:
 - Look up the Sequence Number in the Response Sequence Number List.
 - If the lookup is not successful:
 - Add the Sequence Number to the Response Sequence Number List.
 - If the Request List is empty and the value of the State field is CLOSING SEQUENCES PENDING:
 - Signal the SEQUENCES_COMPLETE event.
 - Otherwise:
 - Signal the FAULT event.
- Otherwise, if the value of the State field is CLOSING_SEQUENCES_COMPLETE:
 - If Response is a CloseSequenceResponse message:
 - Set the value of the **State** field to TERMINATING.
 - Create a new TerminateSequence message.

- Set the value of the Identifier element in the TerminateSequence element in the body of the TerminateSequence message to the value of the Outbound Sequence Identifier field
- Signal the PREPARE_ACKNOWELDGEMENT event passing the TerminateSequence message.
- Send the TerminateSequence message on the underlying protocol.
- Otherwise:
 - Signal the FAULT event.
- Otherwise, if the value of the **State** field is TERMINATING:
 - Set the value of the **State** field to CLOSED.
- Otherwise:
 - Do nothing.

3.1.6 Timer Events

No timer events are defined for the RMS role.

3.1.7 Other Local Events

3.1.7.1 FAULT Event

If the FAULT event is signaled, the RMS role MUST perform the following actions:

- Set the value of the **State** field to CLOSED.
- Return an implementation-specific error to the higher-layer logic.

3.1.7.2 SEQUENCES_COMPLETE Event

If the SEQUENCES COMPLETE event is signaled, the RMS role MUST perform the following actions:

- Set the value of the State field to CLOSING_SEQUENCES_COMPLETE.
- Create a new CloseSequence message.
- If the value of the WSRM Version field is WSRM10:
 - Set the value of the Identifier element in the Sequence header block in the Header element of the CloseSequence message to the value of the **Outbound Sequence Identifier** field.
 - Set the value of the MessageNumber element in the Sequence header block in the Header element of the CloseSequence message to the value of the Next Sequence Number field.
- Otherwise:
 - Set the value of the Identifier element in the CloseSequence element in the body of the CloseSequence message to the value of the **Outbound Sequence Identifier** field.
 - Set the value of the LastMsgNumber element in the CloseSequence element in the body of the CloseSequence message to the value of the Next Sequence Number field.

- Signal the PREPARE_ACKNOWLEDGEMENT event passing the CloseSequence message.
- Send the CloseSequence message on the underlying protocol.

3.1.7.3 PREPARE_ACKNOWLEDGEMENT Event

This event MUST be signaled with the following argument:

Request: A request message.

If PREPARE ACKNOWLEDGEMENT is signaled, the RMS role MUST perform the following actions:

- Set the value of the Identifier element in the SequenceAcknowledgement block in the headers element of the request to the value of the **Inbound Sequence Identifier** field.
- Add the sequence numbers in the **Response Sequence Number List** to the SequenceAcknowledgement header block in the Header element of the Response by adding Acknowledgement Range elements as specified in [WSRM1-0] section 3.9.

3.2 Reliable Messaging Destination Details

3.2.1 Abstract Data Model

This section describes a conceptual model of possible data organization that an implementation maintains to participate in this protocol. The described organization is provided to facilitate the explanation of how the protocol behaves. This document does not mandate that implementations adhere to this model so long as their external behavior is consistent with that described in this document.

An RMD MUST maintain the following data elements:

- **State:** An enumeration with the following possible values:
 - INITIALIZED
 - OPENING
 - OPEN
 - TERMINATING
 - CLOSED
 - FAULTED
- Next Sequence Number: A nonnegative integer value, this value is the sequence number for the next Application Response message.
- Response List: A list of Response Holder objects. A Response Holder object MUST include the following data elements about a single request:
 - Request Identifier: A unique identifier used for finding a Response Holder when the higher-layer logic finishes processing of a request message.
 - **State:** An enumeration with the following possible values:
 - RESPONSE UNKNOWN
 - RESPONSE_KNOWN

- RESPONSE_ACKNOWLEDGED
- **Response Message**: An Application Response message, this field is the Application Response message related to an Application Request message.
- **Request Sequence Number:** The sequence number of the Application Request message related to a response message.
- **Response Sequence Number**: The sequence number of a Response message.
- **Inbound Sequence Identifier**: The unique URI of the sequence used for reliable transfer of messages from the RMS to the RMD.
- Outbound Sequence Identifier: The unique URI of the sequence used for reliable transfer of messages from the RMD to the RMS.
- WSRM Version: An enumeration with the following possible values:
 - WSRM10
 - WSRM11
 - WSRM12

The following figure shows the relationship among the RMD role states.

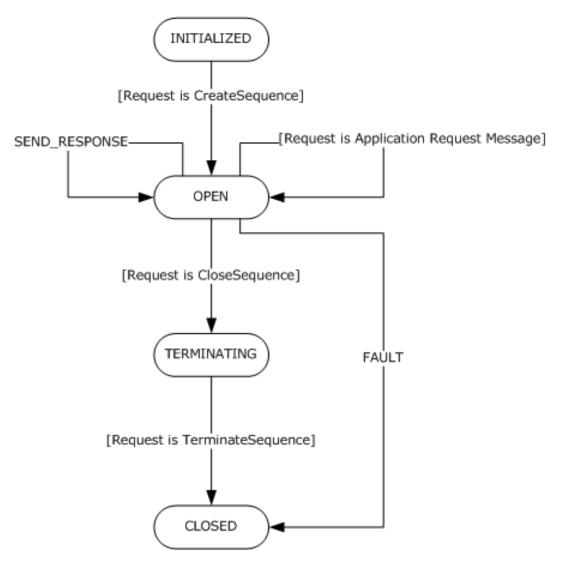


Figure 3: State diagram for the RMD role

3.2.1.1 INITIALIZED State

The following Message Processing event is processed in this state:

REQUEST_RECEIVED

3.2.1.2 OPEN State

The following Higher-Layer event is processed in this state:

SEND_RESPONSE

The following Message Processing event is processed in this state:

REQUEST RECEIVED

The following Local event is processed in this state:

FAULT

3.2.1.3 TERMINATING State

The following Message Processing event is processed in this state:

REQUEST RECEIVED

3.2.1.4 CLOSED State

No events are processed in this state.

3.2.2 Timers

No timers are defined for the RMD role.

3.2.3 Initialization

During initialization of the RMD role:

- The **State** field MUST be set to INITIALIZED.
- The **Next Sequence Number** field MUST be set to 1.
- The Response List MUST be created and empty.
- The value of the Inbound Sequence Identifier field MUST be empty.
- The value of the Outbound Sequence Identifier field MUST be empty.
- The value of the **WSRM Version** field MUST be set according to the version of the WSRM Protocol that the RMS uses: WSRM10 for [WSRM1-0] and WSRM11 for [WSRM1-1].

3.2.4 Higher-Layer Triggered Events

3.2.4.1 SEND_RESPONSE Event

This event is signaled by the higher-layer logic to send a response message related to a request message previously provided by the RMS role. This event MUST be signaled with the following arguments:

- **Response:** A response message.
- Request Identifier: A unique identifier provided by the RMS role with the request message related to Response

If SEND_RESPONSE is signaled, the RMD role MUST perform the following actions:

- Look up a Response Holder in the Response List where the value of the **Request Identifier** field is equal to the value of **Request Identifier**.
- If the lookup is successful:
 - If the value of the [action] addressing property is not empty:
 - Add a Sequence header block to the header element of Response.
 - Set the value of the Identifier element in the Sequence header block in the header element of Response to the value of the **Outbound Sequence Identifier** field.

- Set the value of the MessageNumber element in the Sequence header block in the header element of Response to Next Sequence Number.
- Increment the value of Next Sequence Number by 1.
- Otherwise:
 - If the value of the WSRM Version field is equal to WSRM10:
 - Set the value of the [action] addressing property of Response to SequenceAcknowledgement.
 - Otherwise:
 - Set the value of the [action] addressing property of Response to SequenceAcknowledgement.
- Signal the PREPARE_ACKNOWLEDGEMENT event passing Response.
- Set the Response message of the Response Holder to Response.
- Set the value of the State field of the Response Holder to RESPONSE_KNOWN.
- Send Response by using the underlying protocol passing Request Identifier.
- Otherwise:
 - Raise the FAULT event.

3.2.5 Message Processing Events and Sequencing Rules

3.2.5.1 REQUEST_RECEIVED

This event is signaled by the underlying protocol when a request message is received. This event MUST be signaled with the following arguments:

- Request: A request message.
- **Request Identifier:** A unique identifier used to identify a response message related to the request.

If REQUEST_RECEIVED is signaled, the RMD role MUST perform the following actions:

- If the value of the State field is INITIALIZED:
 - If the request is a CreateSequence message:
 - Set the value of **Outbound Sequence Identifier** to the value of the Identifier element in the Offer element in the CreateSequence element in the body of request.
 - Create a new CreateSequenceResponse message.
 - Set **Inbound Sequence Identifier** to the value of a new unique URI.
 - Set the Identifier element in the CreateSequenceResponse element in the body of the SequenceResponse message to the value of the Inbound Sequence Identifier field.
 - Set the value of the State field to OPEN.
 - Send Response on the underlying protocol passing Request Identifier.

- Otherwise:
 - Signal the FAULT event.
- Otherwise, if the value of the State field is OPEN:
 - If the request is an Application Request message:
 - If the header element in the request has a SequenceAcknowledgement header block:
 - Signal ACKNOWLEDGEMENT RECEIVED passing the request.
 - Let Request Sequence Number be equal to the value of the Sequence Number element in the Sequence header block in the header element of the request.
 - Look up a Response Holder in the Response List where the value of the Request
 Sequence Number field is equal to the value of Request Sequence Number.
 - If the lookup is successful:
 - If the value of the State field of the Response Holder is RESPONSE_UNKNOWN:
 - Send a Null Response message by using the underlying protocol passing Request Identifier.
 - Otherwise, if the value of the State field of the Response Holder is RESPONSE KNOWN:
 - Send the Response Message field of the Response Holder on the underlying protocol passing Request Identifier.
 - Otherwise:
 - Create a new Empty Response message.
 - Signal the PREPARE_ACKNOWLEDGEMENT event passing the Empty Response message.
 - Send the Empty Response message by using the underlying protocol passing Request Identifier.
 - Otherwise:
 - Create a new Response Holder.
 - Set the value of the Request Identifier field of the Response Holder to Request Identifier.
 - Set the value of the State field of the Response Holder to RESPONSE UNKNOWN.
 - Set the value of the **Request Sequence Number** field of the Response Holder to the value of Request Sequence Number.
 - Add the Response Holder to the Response List.
 - Provide a request to the higher-layer logic passing Request Identifier.
 - Otherwise, if the request is a CloseSequence message:
 - Signal the ACKNOWLEDGEMENT RECEIVED event passing the request.
 - Create a new CreateSequenceResponse message.

- If the value of the WSRM field is WSRM10:
 - Set the value of the Identifier element in the Sequence header block in the body of the CreateSequenceResponse message to the value of the Output Sequence Identifier field.
 - Set the value of the MessageNumber element in the Sequence header block in the body of the CreateSequenceResponse message to the value of the Next Sequence Number field.
- Otherwise:
 - Set the value of the Identifier element in the CloseSequenceResponse element in the body of the CreateSequenceResponse message to the value of the **Outbound** Sequence Identifier field.
 - Set the value of the LastMsgNumber element in the SequenceAcknowledgement header block in the headers element of the CreateSequenceResponse message to the value of the **Next Sequence Number** field.
- Signal the PREPARE_ACKNOWLEDGEMENT event passing the CreateSequenceResponse message.
- Set the value of the **State** field to TERMINATING.
- Send the CreateSequenceResponse message by using the underlying protocol passing Request Identifier.
- Otherwise:
 - Signal the FAULT event.
- Otherwise, if the value of the **State** field is TERMINATING and the request is a TerminateSequence message:
 - Create a new TerminateSequenceResponse message.
 - If the value of the WSRM field is WSRM10:
 - Set the value of the Identifier element in the TerminateSequence element in the body of the TerminateSequenceResponse message to the value of the **Outbound Sequence Identifier** field.
 - Otherwise:
 - Set the value of the Identifier element in the TerminateSequenceResponse element in the body of the TerminateSequenceResponse message to the value of the **Outbound** Sequence Identifier field.
 - Signal the PREPARE_ACKNOWLEDGEMENT event passing the TerminateSequenceResponse message.
 - Send the TerminateSequenceResponse message by using the underlying protocol passing Request Identifier.
- Otherwise:
 - Do nothing.

3.2.6 Timer Events

No timer events are defined for the RMD role.

3.2.7 Other Local Events

3.2.7.1 FAULT Event

If the FAULT event is signaled, the RMD role MUST perform the following actions:

- Set the value of the **State** field to CLOSED.
- Return an implementation-specific error to the higher-layer logic.

3.2.7.2 ACKNOWLEDGEMENT_RECEIVED Event

This event MUST be signaled with the following argument:

Request: A request message

If ACKNOWLEDGEMENT RECEIVED is signaled, the RMD role MUST perform the following actions:

- For each Sequence Number acknowledged in the Acknowledgement Range elements in the SequenceAcknowledgement header block in the headers element of the request:
 - Look up a Holder in Response List where the value of the Response Sequence Number field is equal to the value of Sequence Number.
 - If the lookup is successful:
 - Set the value of the **State** field of Holder to RESPONSE ACKNOWLEDGED.

3.2.7.3 PREPARE_ACKNOWLEDGEMENT Event

This event MUST be signaled with the following argument:

Response: A Response message

If PREPARE ACKNOWLEDGEMENT is signaled, the RMD role MUST perform the following actions:

- Set the value of the Identifier element in the SequenceAcknowledgement block in the header element of Response to the value of the **Inbound Sequence Identifier** field.
- For each Holder in Response List:
 - Add the value of the **Request Sequence Number** field to an Acknowledgement Range element in the SequenceAcknowledgement header block in the header element of Response as specified in [WSRM1-0] section 3.2 or [WSRM1-1] section 3.9.

4 Protocol Examples

4.1 WS-ReliableMessaging 1.0

4.1.1 Establish the Sequences

The RMS emits a new sequence identifier and sends it to the RMD on a CreateSequence message that includes an Offer element (lines 15-17). The CreateSequence message indicates the RMS is anonymous (an empty projection of the [reply endpoint] addressing property implies an anonymous reply endpoint, as specified in [WSASB]) and carries an anonymous address in the AcksTo Endpoint (lines 12-14).

```
<?xml version="1.0" encoding="utf-8"?>
1
      <s:Envelope xmlns:s="http://www.w3.org/2003/05/soap-envelope"
2
3
                  xmlns:a="http://www.w3.org/2005/08/addressing">
4
          <s:Header>
              <a:Action s:mustUnderstand="1">
5
                  http://schemas.xmlsoap.org/ws/2005/02/rm
                  /CreateSequence</a:Action>
7
              <a:MessageID>urn:uuid:20c29d59-2f5d-401a-80c7
                  -55a6f57ffd52</a:MessageID>
8
              <a:To s:mustUnderstand="1">http://localhost/RMD</a:To>
9
          </s:Header>
10
           <s:Bodv>
              <CreateSequence xmlns="http://schemas.xmlsoap.org/ws</pre>
                      /2005/02/rm">
12
                   <AcksTo>
13
                       <a:Address>http://www.w3.org/2005/08
                           /addressing/anonymous</a:Address>
14
                   </AcksTo>
15
                   <Offer>
                       <Identifier>urn:uuid:f29e9c52-5b2e-4fc4-821f
16
                       -85abe541d973</Identifier>
17
                   </Offer>
               </CreateSequence>
18
19
          </s:Body>
20
      </s:Envelope>
```

The RMD responds by emitting a new sequence identifier and sending it to the RMS on a CreateSequenceResponse message (line 11). The CreateSequenceResponse message indicates acceptance of the offered sequence (lines 12-16).

```
<?xml version="1.0" encoding="utf-8"?>
1
      <s:Envelope xmlns:s="http://www.w3.org/2003/05/soap-envelope"
2
                 xmlns:a="http://www.w3.org/2005/08/addressing">
3
          <s:Header>
4
5
              <a:Action s:mustUnderstand="1">
6
                  http://schemas.xmlsoap.org/ws/2005/02/rm
                  /CreateSequenceResponse</a:Action>
7
              <a:RelatesTo>urn:uuid:20c29d59-2f5d-401a-80c7
                    -55a6f57ffd52</a:RelatesTo>
8
          </s:Header>
q
          <s:Body>
10
               <CreateSequenceResponse
                     xmlns="http://schemas.xmlsoap.org/ws/2005/02/rm">
11
                   <Identifier>urn:uuid:57c7d4a2-2b43-4621-bc78
                       -38c78f2defbd</Identifier>
12
                   <Accept>
13
                       <AcksTo>
                           <a:Address>http://localhost/RMD</a:Address>
```

4.1.2 Reliable Request-Response Exchange

The RMS sends the first reliable request message on the sequence that is provided by the RMD (lines 6-9) and that indicates an anonymous reply endpoint (lines 11-13).

```
<?xml version="1.0" encoding="utf-8"?>
1
2
      <s:Envelope xmlns:s="http://www.w3.org/2003/05/soap-envelope"
                 xmlns:r="http://schemas.xmlsoap.org/ws/2005/02/rm"
3
4
                  xmlns:a="http://www.w3.org/2005/08/addressing">
5
          <s:Header>
             <r:Sequence s:mustUnderstand="1">
6
7
                 <r:Identifier>urn:uuid:57c7d4a2-2b43-4621-bc78
                     -38c78f2defbd</r:Identifier>
8
                 <r:MessageNumber>1</r:MessageNumber>
              </r:Sequence>
10
              <a:Action s:mustUnderstand="1">http://tempuri.org/RMD
                     /Operation</a:Action>
              <a:ReplyTo>
11
                  <a:Address>http://www.w3.org/2005/08/addressing
                   /anonymous</a:Address>
1.3
              </a:ReplyTo>
14
             <a:To s:mustUnderstand="1">http://localhost/RMD</a:To>
1.5
          </s:Header>
          <s:Body>
             <!-- Application Data -->
17
18
          </s:Body>
19
     </s:Envelope>
```

The RMD delivers the first reliable request and, after the higher-layer logic provides a response, sends a reliable Response message by using the sequence provided by the RMS (lines 6-9) and acknowledges receipt of the related reliable request (lines 10-13).

```
<?xml version="1.0" encoding="utf-8"?>
1
      <s:Envelope xmlns:s="http://www.w3.org/2003/05/soap-envelope"
2
3
                  xmlns:r="http://schemas.xmlsoap.org/ws/2005/02/rm"
4
                  xmlns:a="http://www.w3.org/2005/08/addressing">
5
         <s:Header>
              <r:Sequence s:mustUnderstand="1">
6
7
                 <r:Identifier>urn:uuid:57c7d4a2-2b43-4621-bc78
                     -38c78f2defbd</r:Identifier>
8
                 <r:MessageNumber>1</r:MessageNumber>
9
              </r:Sequence>
              <a:Action s:mustUnderstand="1">http://tempuri.org/RMD
10
                    /Operation</a:Action>
11
              <a:ReplyTo>
12
                   <a:Address>http://www.w3.org/2005/08/addressing
                   /anonymous</a:Address>
1.3
             </a:ReplyTo>
14
              <a:To s:mustUnderstand="1">http://localhost/RMD</a:To>
1.5
          </s:Header>
16
          <s:Body>
              <!-- Application Data -->
17
18
          </s:Body>
19
      </s:Envelope>
```

The RMS sends the second reliable request message on the sequence provided by the RMD (lines 10-13), indicating an anonymous reply endpoint (lines 15-17) and acknowledging all the responses received (lines 6-9).

```
<?xml version="1.0" encoding="utf-8"?>
1
2
      <s:Envelope xmlns:s="http://www.w3.org/2003/05/soap-envelope"
                  xmlns:r="http://schemas.xmlsoap.org/ws/2005/02/rm"
3
                  xmlns:a="http://www.w3.org/2005/08/addressing">
4
5
          <s:Header>
6
              <r:SequenceAcknowledgement>
7
                  <r:Identifier>urn:uuid:f29e9c52-5b2e-4fc4-821f
                     -85abe541d973</r:Identifier>
8
                  <r:AcknowledgementRange Lower="1" Upper="1">
                 </r:AcknowledgementRange>
9
              </r:SequenceAcknowledgement>
               <r:Sequence s:mustUnderstand="1">
10
11
                   <r:Identifier>urn:uuid:57c7d4a2-2b43-4621-bc78
                     -38c78f2defbd</r:Identifier>
12
                   <r:MessageNumber>2</r:MessageNumber>
13
              </r:Sequence>
              <a:Action s:mustUnderstand="1">http://tempuri.org/RMD
14
                    /Operation</a:Action>
15
              <a:ReplyTo>
                   <a:Address>http://www.w3.org/2005/08/addressing
16
                    /anonymous</a:Address>
17
              </a:ReplyTo>
18
              <a:To s:mustUnderstand="1">http://localhost/RMD</a:To>
19
           </s:Header>
20
           <s:Body>
21
               <!-- Application Data -->
           </s:Body>
22
2.3
       </s:Envelope>
```

The RMD delivers the second reliable request and, after the higher-layer logic provides a response, sends a reliable response message using the sequence provided by the RMS (lines 6-9) and acknowledges receipt of the related reliable request (lines 10-13).

```
<?xml version="1.0" encoding="utf-8"?>
1
      <s:Envelope xmlns:s="http://www.w3.org/2003/05/soap-envelope"
2
3
                  xmlns:r="http://schemas.xmlsoap.org/ws/2005/02/rm"
                  xmlns:a="http://www.w3.org/2005/08/addressing">
4
5
          <s:Header>
              <r:Sequence s:mustUnderstand="1">
6
                  <r:Identifier>urn:uuid:f29e9c52-5b2e-4fc4-821f
7
                     -85abe541d973</r:Identifier>
8
                  <r:MessageNumber>2</r:MessageNumber>
9
              </r:Sequence>
10
               <r:SequenceAcknowledgement>
11
                    <r:Identifier>urn:uuid:57c7d4a2-2b43-4621-bc78
                       -38c78f2defbd</r:Identifier>
12
                    <r:AcknowledgementRange Lower="1" Upper="2">
                   </r:AcknowledgementRange>
1.3
              </r:SequenceAcknowledgement>
14
               <a:Action s:mustUnderstand="1">
1.5
                  http://tempuri.org/RMS/OperationResponse
16
               </a:Action>
17
           </s:Header>
18
           <s:Body>
19
               <!-- Application Data -->
20
           </s:Body>
21
      </s:Envelope>
```

4.1.3 Close and Terminate the Sequences

The RMS completes the exchange by sending a [WSRM1-0] CloseSequence message, ending the sequence provided by the RMD (line 13) and acknowledging all the responses received (lines 6-9).

```
<?xml version="1.0" encoding="utf-8"?>
1
2
      <s:Envelope xmlns:s="http://www.w3.org/2003/05/soap-envelope"
                 xmlns:r="http://schemas.xmlsoap.org/ws/2005/02/rm"
3
                  xmlns:a="http://www.w3.org/2005/08/addressing">
4
5
         <s:Header>
6
              <r:SequenceAcknowledgement>
7
                  <r:Identifier>urn:uuid:c107badb-a401-4d57-b74d-72be
                         4451b2c5</r:Identifier>
8
                  <r:AcknowledgementRange Lower="1" Upper="2">
                  </r:AcknowledgementRange>
9
               </r:SequenceAcknowledgement>
10
              <r:Sequence s:mustUnderstand="1">
                   <r:Identifier>urn:uuid:1f5ce322-c000-4e66-8f73
11
                        -6dbd5ab8d21d</r:Identifier>
12
                  <r:MessageNumber>3</r:MessageNumber>
                   <r:LastMessage></r:LastMessage>
13
14
              </r:Sequence>
               <a:Action s:mustUnderstand="1">
15
16
                  http://schemas.xmlsoap.org/ws/2005/02/rm
                        /LastMessage</a:Action>
17
              <a:To s:mustUnderstand="1">http://localhost/RMD</a:To>
          </s:Header>
18
        <s:Body></s:Body>
19
20
      </s:Envelope>
```

The RMD responds by sending a [WSRM1-0] CloseSequenceResponse message, ending the sequence provided by the RMS (line 9) and acknowledging all the requests received (lines 11-14).

```
<?xml version="1.0" encoding="utf-8"?>
1
2
      <s:Envelope xmlns:s="http://www.w3.org/2003/05/soap-envelope"
                 xmlns:r="http://schemas.xmlsoap.org/ws/2005/02/rm"
3
                  xmlns:a="http://www.w3.org/2005/08/addressing">
4
5
          <s:Header>
              <r:Sequence s:mustUnderstand="1">
6
7
                  <r:Identifier>urn:uuid:c107badb-a401-4d57-b74d-72be
                       4451b2c5</r:Identifier>
8
                  <r:MessageNumber>3</r:MessageNumber>
                  <r:LastMessage></r:LastMessage>
1.0
              </r:Sequence>
              <r:SequenceAcknowledgement>
                  <r:Identifier>urn:uuid:1f5ce322-c000-4e66-8f73-6dbd
12
                       5ab8d21d</r:Identifier>
                  <r:AcknowledgementRange Lower="1" Upper="3">
13
                  </r:AcknowledgementRange>
14
              </r:SequenceAcknowledgement>
              <a:Action s:mustUnderstand="1">
15
                       http://schemas.xmlsoap.org/ws/2005/02/rm
                       /LastMessage</a:Action>
17
           </s:Header>
18
           <s:Body></s:Body>
19
       </s:Envelope>
```

The RMS sends a [WSRM1-0] TerminateSequence message, terminating the sequence provided by the RMD (line 17) and acknowledging all the responses received (lines 6-9).

```
3
                  xmlns:r="http://schemas.xmlsoap.org/ws/2005/02/rm"
4
                  xmlns:a="http://www.w3.org/2005/08/addressing">
          <s:Header>
              <r:SequenceAcknowledgement>
6
                  <r:Identifier>urn:uuid:c107badb-a401-4d57-b74d-72be
                       4451b2c5</r:Identifier>
                  <r:AcknowledgementRange Lower="1" Upper="3">
8
                  </r:AcknowledgementRange>
q
              </r:SequenceAcknowledgement>
              <a:Action s:mustUnderstand="1">
                       http://schemas.xmlsoap.org/ws/2005/02/rm
11
                       /TerminateSequence</a:Action>
             <a:MessageID>urn:uuid:ac81c6c7-bdd8-4d9e-bb64-6d5098aca
12
                       2ee</a:MessageID>
13
             <a:To s:mustUnderstand="1">http://localhost/RMD</a:To>
14
          </s:Header>
15
          <s:Body>
16
              <r:TerminateSequence>
                  <r:Identifier>urn:uuid:1f5ce322-c000-4e66-8f73-6dbd
17
                       5ab8d21d</r:Identifier>
1.8
              </r:TerminateSequence>
19
           </s:Bodv>
20
      </s:Envelope>
```

The RMD responds by sending a [WSRM1-0] TerminateSequenceResponse message, terminating the sequence provided by the RMS (line 15) and acknowledging all the requests received (lines 6-9).

```
<?xml version="1.0" encoding="utf-8"?>
1
2
      <s:Envelope xmlns:s="http://www.w3.org/2003/05/soap-envelope"
                  xmlns:r="http://schemas.xmlsoap.org/ws/2005/02/rm"
3
4
                  xmlns:a="http://www.w3.org/2005/08/addressing">
5
         <s:Header>
6
              <r:SequenceAcknowledgement>
                  <r:Identifier>urn:uuid:1f5ce322-c000-4e66-8f73-6dbd
                       5ab8d21d</r:Identifier>
8
                  <r:AcknowledgementRange Lower="1" Upper="3">
                  </r:AcknowledgementRange>
9
              </r:SequenceAcknowledgement>
10
              <a:Action s:mustUnderstand="1">
11
                       http://schemas.xmlsoap.org/ws/2005/02/rm
                       /TerminateSequence</a:Action>
12
          </s:Header>
13
           <s:Body>
14
             <r:TerminateSequence>
1.5
                  <r:Identifier>urn:uuid:c107badb-a401-4d57-b74d-72be
                  4451b2c5</r:Identifier>
16
             </r:TerminateSequence>
17
           </s:Body>
18
      </s:Envelope>
```

4.2 WS-ReliableMessaging 1.1

4.2.1 Establish the Sequences

The RMS emits a new sequence identifier and sends it to the RMD on a CreateSequence message that includes an Offer element (lines 16-24). The CreateSequence message indicates the RMS is anonymous by using the [reply endpoint] addressing property (an empty projection of the [reply endpoint] information property implies an anonymous reply endpoint as specified in [WSASB]) and by using the anonymous address in the Endpoint element of the Offer element (lines 18-20). The CreateSequence message carries an anonymous address in the AcksTo Endpoint (lines 13-15).

```
1
      <?xml version="1.0" encoding="utf-8"?>
2
      <s:Envelope xmlns:s="http://www.w3.org/2003/05/soap-envelope"
                  xmlns:a="http://www.w3.org/2005/08/addressing">
3
4
          <s:Header>
              <a:Action s:mustUnderstand="1">
5
                   http://docs.oasis-open.org/ws-rx/wsrm/200702
6
                   /CreateSequence
7
              </a:Action>
8
              <a:MessageID>urn:uuid:c961f2ab-a5f5-4450-9c57-5e54471ac
                  24d</a:MessageID>
9
              <a:To s:mustUnderstand="1">http://localhost/RMD</a:To>
10
           </s:Header>
11
           <s:Body>
              <CreateSequence xmlns="http://docs.oasis-open.org</pre>
12
                       /ws-rx/wsrm/200702">
13
                   <AcksTo>
14
                      <a:Address>http://www.w3.org/2005/08/addressing
                      /anonymous</a:Address>
1.5
                   </AcksTo>
                   <Offer>
                        <Identifier>urn:uuid:533a5de9-b2a8-41dd-b587-
17
                             704e104eb350</Identifier>
18
                        <Endpoint>
19
                             <a:Address>http://www.w3.org/2005/08
                             /addressing/anonymous</a:Address>
2.0
                        </Endpoint>
21
                        <IncompleteSequenceBehavior>
2.2
                             DiscardFollowingFirstGap
23
                        </IncompleteSequenceBehavior>
24
                   </Offer>
25
               </CreateSequence>
26
           </s:Body>
27
       </s:Envelope>
```

The RMD responds by emitting a new sequence identifier and sending it to the RMS on a CreateSequenceResponse message (line 13). The CreateSequenceResponse message indicates acceptance of the offered sequence (lines 17-21).

```
<?xml version="1.0" encoding="utf-8"?>
1
2
      <s:Envelope xmlns:s="http://www.w3.org/2003/05/soap-envelope"
3
                  xmlns:a="http://www.w3.org/2005/08/addressing"
4
                  xmlns:r="http://docs.oasis-open.org/ws-rx/wsrm
                    /200702">
5
          <s:Header>
6
              <a:Action s:mustUnderstand="1">
7
                  http://docs.oasis-open.org/ws-rx/wsrm/200702
                  /CreateSequenceResponse
8
              </a:Action>
9
              <a:RelatesTo>urn:uuid:c961f2ab-a5f5-4450-9c57-
                  5e54471ac24d</a:RelatesTo>
10
           </s:Header>
11
           <s:Body>
12
               <r:CreateSequenceResponse>
13
                  <Identifier>urn:uuid:74a45cb6-6ddb-40cf-ae30-
                      0e3f1b1542f6</Identifier>
14
                  <IncompleteSequenceBehavior>
                      DiscardFollowingFirstGap
15
16
                  </IncompleteSequenceBehavior>
17
                  <Accept>
18
                      <AcksTo>
19
                          <a:Address>http://localhost/RMD</a:Address>
20
                      </AcksTo>
21
                  </Accept>
               </r:CreateSequenceResponse>
22
           </s:Body>
```

4.2.2 Reliable Request-Response Exchange

The RMS sends the first reliable request on the sequence provided by the RMD (lines 6-9) and indicating an anonymous reply endpoint (lines 11-13).

```
<?xml version="1.0" encoding="utf-8"?>
1
2
      <s:Envelope xmlns:s="http://www.w3.org/2003/05/soap-envelope"
                 xmlns:r="http://docs.oasis-open.org/ws-rx/wsrm
3
                   /200702"
4
                  xmlns:a="http://www.w3.org/2005/08/addressing">
5
          <s:Header>
              <r:Sequence s:mustUnderstand="1">
7
                  <r:Identifier>urn:uuid:74a45cb6-6ddb-40cf-ae30-0e
                        3f1b1542f6</r:Identifier>
8
                 <r:MessageNumber>1</r:MessageNumber>
9
              </r:Sequence>
10
              <a:Action s:mustUnderstand="1">http://tempuri.org/RMD
                        /Operation</a:Action>
11
              <a:ReplyTo>
                  <a:Address>http://www.w3.org/2005/08/addressing
12
                  /anonymous</a:Address>
13
              </a:ReplyTo>
14
              <a:To s:mustUnderstand="1">http://localhost/RMD</a:To>
15
          </s:Header>
16
          <s:Body>
17
              <!-- Application Data -->
18
          </s:Bodv>
      </s:Envelope>
```

The RMD delivers the first reliable request and, after the higher layer logic provides a response, sends a reliable Response message using the sequence provided by the RMS (lines 6-9) and acknowledges receipt of the related reliable request (lines 10-14).

```
1
      <?xml version="1.0" encoding="utf-8"?>
2
      <s:Envelope xmlns:s="http://www.w3.org/2003/05/soap-envelope"
3
                  xmlns:r="http://docs.oasis-open.org
                       /ws-rx/wsrm/200702"
                  xmlns:a="http://www.w3.org/2005/08/addressing">
4
5
         <s:Header>
              <r:Sequence s:mustUnderstand="1">
6
                  <r:Identifier>urn:uuid:533a5de9-b2a8-41dd-b587
                        -704e104eb350</r:Identifier>
8
                  <r:MessageNumber>1</r:MessageNumber>
9
              </r:Sequence>
10
               <r:SequenceAcknowledgement>
11
                   <r:Identifier>urn:uuid:74a45cb6-6ddb-40cf-ae30
                        -0e3f1b1542f6</r:Identifier>
12
                   <r:AcknowledgementRange Lower="1" Upper="1">
13
                   </r:AcknowledgementRange>
14
               </r:SequenceAcknowledgement>
               <a:Action s:mustUnderstand="1">
1.5
16
                  http://tempuri.org/RMS/OperationResponse
17
               </a:Action>
18
          </s:Header>
19
           <s:Body>
               <!-- Application Data -->
2.0
21
           </s:Body>
22
      </s:Envelope>
```

The RMS sends the second reliable request message on the sequence provided by the RMD (lines 10-13), indicating an anonymous reply endpoint (lines 15-17) and acknowledging all the responses received (lines 6-9).

```
<?xml version="1.0" encoding="utf-8"?>
1
2
      <s:Envelope xmlns:s="http://www.w3.org/2003/05/soap-envelope"
                  xmlns:r="http://docs.oasis-open.org/ws-rx/wsrm
3
                  xmlns:a="http://www.w3.org/2005/08/addressing">
4
5
          <s:Header>
6
              <r:SequenceAcknowledgement>
                  <r:Identifier>urn:uuid:533a5de9-b2a8-41dd-b587-
7
                     704e104eb350</r:Identifier>
                  <r:AcknowledgementRange Lower="1" Upper="1">
8
                    </r:AcknowledgementRange>
9
              </r:SequenceAcknowledgement>
              <r:Sequence s:mustUnderstand="1">
10
                  <r:Identifier>urn:uuid:74a45cb6-6ddb-40cf-ae30-
11
                     0e3f1b1542f6</r:Identifier>
12
                  <r:MessageNumber>2</r:MessageNumber>
               </r:Sequence>
13
               <a:Action s:mustUnderstand="1">http://tempuri.org/RMD
                  /Operation</a:Action>
1.5
               <a:ReplyTo>
                  <a:Address>http://www.w3.org/2005/08/addressing
16
                  /anonymous</a:Address>
17
               </a:ReplyTo>
               <a:To s:mustUnderstand="1">http://localhost/RMD</a:To>
18
         </s:Header>
19
20
           <s:Body>
               <!-- Application Data -->
21
           </s:Body>
2.2
2.3
     </s:Envelope>
```

The RMD delivers the second reliable request and, after the higher-layer logic provides a response, sends a reliable Response message using the sequence provided by the RMS (lines 6-9) and acknowledges receipt of the related reliable request (lines 10-13).

```
<?xml version="1.0" encoding="utf-8"?>
1
      <s:Envelope xmlns:s="http://www.w3.org/2003/05/soap-envelope"
2
                  \verb|xmlns:r="http://docs.oasis-open.org/ws-rx/wsrm|\\
3
                  xmlns:a="http://www.w3.org/2005/08/addressing">
4
5
          <s:Header>
              <r:Sequence s:mustUnderstand="1">
6
7
                  <r:Identifier>urn:uuid:533a5de9-b2a8-41dd-b587-
                    704e104eb350</r:Identifier>
8
                  <r:MessageNumber>2</r:MessageNumber>
9
              </r:Sequence>
10
              <r:SequenceAcknowledgement>
                  <r:Identifier>urn:uuid:74a45cb6-6ddb-40cf-ae30-
11
                     0e3f1b1542f6</r:Identifier>
                  <r:AcknowledgementRange Lower="1" Upper="2">
12
                  </r:AcknowledgementRange>
13
              </r:SequenceAcknowledgement>
              <a:Action s:mustUnderstand="1">
14
                 http://tempuri.org/RMS/OperationResponse
1.5
              </a:Action>
16
17
           </s:Header>
18
           <s:Body>
               <!-- Application Data -->
19
20
           </s:Body>
2.1
      </s:Envelope>
```

4.2.3 Close and Terminate the Sequences

The RMS completes the exchange by sending a [WSRM1-1] CloseSequence message, ending the sequence provided by the RMD (line 19) and acknowledging all the responses received (lines 6-10) as final (line 9).

```
<?xml version="1.0" encoding="utf-8"?>
1
2
      <s:Envelope xmlns:s="http://www.w3.org/2003/05/soap-envelope"
                  xmlns:r="http://docs.oasis-open.org/ws-
3
                       rx/wsrm/200702"
4
                  xmlns:a="http://www.w3.org/2005/08/addressing">
5
          <s:Header>
               <r:SequenceAcknowledgement>
6
                  <r:Identifier>urn:uuid:533a5de9-b2a8-41dd-b587-
7
                       704e104eb350</r:Identifier>
8
                  <r:AcknowledgementRange Lower="1" Upper="2">
                  </r:AcknowledgementRange>
9
                  <r:Final></r:Final>
10
               </r:SequenceAcknowledgement>
               <a:Action s:mustUnderstand="1">
11
12
                       http://docs.oasis-open.org/ws-
                       rx/wsrm/200702/CloseSequence
13
              </a:Action>
               <a:MessageID>urn:uuid:fb74ba73-ac42-4780-bc88-
14
                       0de5a8c5f27f</a:MessageID>
1.5
              <a:To s:mustUnderstand="1">http://localhost/RMD</a:To>
         </s:Header>
16
17
          <s:Body>
18
              <r:CloseSequence>
19
                   <r:Identifier>urn:uuid:74a45cb6-6ddb-40cf-ae30-
                       0e3f1b1542f6</r:Identifier>
2.0
                   <r:LastMsgNumber>2</r:LastMsgNumber>
21
               </r:CloseSequence>
2.2
           </s:Bodv>
23
      </s:Envelope>
```

The RMD responds with a CloseSequenceResponse message, ending the sequence provided by the RMS (line 18) and acknowledging all the requests (lines 6-11) as final (line 9).

```
<?xml version="1.0" encoding="utf-8"?>
      <s:Envelope xmlns:s="http://www.w3.org/2003/05/soap-envelope"
2
                  xmlns:r="http://docs.oasis-open.org/ws-
3
                       rx/wsrm/200702"
4
                  xmlns:a="http://www.w3.org/2005/08/addressing">
5
           <s:Header>
6
               <r:SequenceAcknowledgement>
                  <r:Identifier>urn:uuid:74a45cb6-6ddb-40cf-ae30-
                       0e3f1b1542f6</r:Identifier>
8
                  <r:AcknowledgementRange Lower="1" Upper="2">
                  </r:AcknowledgementRange>
9
                  <r:Final></r:Final>
10
               </r:SequenceAcknowledgement>
               <a:Action s:mustUnderstand="1">
11
12
                       http://docs.oasis-open.org/ws-
                       rx/wsrm/200702/CloseSequenceResponse
13
               </a:Action>
               <a:RelatesTo>urn:uuid:fb74ba73-ac42-4780-bc88-
14
                       0de5a8c5f27f</a:RelatesTo>
15
           </s:Header>
16
           <s:Bodv>
17
               <r:CloseSequenceResponse>
                   <r:Identifier>urn:uuid:74a45cb6-6ddb-40cf-ae30-
18
                       0e3f1b1542f6</r:Identifier>
19
               </r:CloseSequenceResponse>
20
           </s:Body>
2.1
      </s:Envelope>
```

The RMS sends a [WSRM1-1] TerminateSequence message, terminating the sequence provided by the RMD (line 19) and acknowledging all the responses received (lines 6-10).

```
<?xml version="1.0" encoding="utf-8"?>
1
2
      <s:Envelope xmlns:s="http://www.w3.org/2003/05/soap-envelope"
                  xmlns:r="http://docs.oasis-open.org/ws-
rx/wsrm/200702"
3
4
                  xmlns:a="http://www.w3.org/2005/08/addressing">
5
          < s:Header>
6
               <r:SequenceAcknowledgement>
                  <r:Identifier>urn:uuid:533a5de9-b2a8-41dd-b587-
7
                         704e104eb350</r:Identifier>
8
                  <r:AcknowledgementRange Lower="1" Upper="2">
                  </r:AcknowledgementRange>
9
                  <r:Final></r:Final>
               </r:SequenceAcknowledgement>
10
11
               <a:Action s:mustUnderstand="1">
                        http://docs.oasis-open.org/ws-
12
                        rx/wsrm/200702/TerminateSequence
13
               </a:Action>
               <a:MessageID>urn:uuid:03e0dbb1-1508-4af7-83ee-
14
                        5d63725c7a4a</a:MessageID>
15
               <a:To s:mustUnderstand="1">http://localhost/RMD</a:To>
16
          </s:Header>
17
           <s:Body>
               <r:TerminateSequence>
18
19
                  <r:Identifier>urn:uuid:74a45cb6-6ddb-40cf-ae30-
                         0e3f1b1542f6</r:Identifier>
                  <r:LastMsgNumber>2</r:LastMsgNumber>
20
21
               </r:TerminateSequence>
22
           </s:Body>
2.3
      </s:Envelope>
```

The RMD responds by sending a [WSRM1-1] TerminateSequenceResponse message, terminating the sequence provided by the RMS (line 18) and acknowledging all the requests received (lines 6-10).

```
1
      <?xml version="1.0" encoding="utf-8"?>
2
      <s:Envelope xmlns:s="http://www.w3.org/2003/05/soap-envelope"
                 xmlns:r="http://docs.oasis-open.org/ws-
3
                       rx/wsrm/200702"
4
                 xmlns:a="http://www.w3.org/2005/08/addressing">
5
          <s:Header>
              <r:SequenceAcknowledgement>
                  <r:Identifier>urn:uuid:74a45cb6-6ddb-40cf-ae30-
                        0e3f1b1542f6</r:Identifier>
8
                  <r:AcknowledgementRange Lower="1" Upper="2">
                  </r:AcknowledgementRange>
9
                  <r:Final></r:Final>
10
               </r:SequenceAcknowledgement>
11
               <a:Action s:mustUnderstand="1">
12
                        http://docs.oasis-open.org/ws-
                        rx/wsrm/200702/TerminateSequenceResponse
13
               </a:Action>
14
               <a:RelatesTo>urn:uuid:03e0dbb1-1508-4af7-83ee-
                        5d63725c7a4a</a:RelatesTo>
15
           </s:Header>
16
           <s:Body>
               <r:TerminateSequenceResponse>
17
                   <r:Identifier>urn:uuid:74a45cb6-6ddb-40cf-ae30-
18
                        0e3f1b1542f6</r:Identifier>
19
               </r:TerminateSequenceResponse>
20
           </s:Body>
```

5 Security

5.1 Security Considerations for Implementers

The WS-ReliableMessaging Protocol: Reliable Request-Reply Extension is a restricted use of [WSRM1-0], [WSRM1-1], or [WSRM1-2] and therefore the same security considerations of [WSRM1-0], [WSRM1-1], or [WSRM1-2] apply.

For information about securing a reliable session, see section 5 of [WSRM1-0], [WSRM1-1], or [WSRM1-2].

Note: Section 5.2.1 of [WSRM1-2] identifies that mechanisms described by [WSSP1.3] MAYcan be used by services to describe the requirements and constraints of the use of SSL/TLS [RFC4346]. The WS-ReliableMessaging Protocol: Reliable Request-Reply Extension only supports security policy elements in namespace http://docs.oasis-open.org/ws-sx/ws-securitypolicy/200702 as described in [WSSP1.3].

5.2 Index of Security Parameters

The WS-ReliableMessaging Protocol: Reliable Request-Reply Extension has no security parameters.

6 Appendix A: Product Behavior

The information in this specification is applicable to the following Microsoft products or supplemental software. References to product versions include released service packs.

This document specifies version-specific details in the Microsoft .NET Framework. For information about which versions of .NET Framework are available in each released Windows product or as supplemental software, see [MS-NETOD] section 4.

- Microsoft .NET Framework 3.0
- Microsoft .NET Framework 3.5
- Microsoft .NET Framework 4.0
- Microsoft .NET Framework 4.5
- Microsoft .NET Framework 4.6

Exceptions, if any, are noted below. If a service pack or Quick Fix Engineering (QFE) number appears with the product version, behavior changed in that service pack or QFE. The new behavior also applies to subsequent service packs of the product unless otherwise specified. If a product edition appears with the product version, behavior is different in that product edition.

Unless otherwise specified, any statement of optional behavior in this specification that is prescribed using the terms SHOULD or SHOULD NOT implies product behavior in accordance with the SHOULD or SHOULD NOT prescription. Unless otherwise specified, the term MAY implies that the product does not follow the prescription.

<1> Section 1.7: In .NET Framework 3.0, the WS-ReliableMessaging Protocol: Reliable Request-Reply Extension is supported using [WSRM1-0].

<2> Section 1.7: In .NET Framework 3.5, .NET Framework 4.0, .NET Framework 4.5, and .NET Framework 4.6, the WS-ReliableMessaging Protocol: Reliable Request-Reply Extension is supported using [WSRM1-0] and [WSRM1-1].

7 Change Tracking

No table of changes is available. The document is either new or has had no changes since its last release.

8 Index

A

Abstract data model destination role 23 source role 15 Applicability 10 Application Request Message message 13 Application Response Message message 13

C

Capability negotiation 10 Change tracking 44 CloseSequence Message message 12 CloseSequenceResponse Message message 12 CreateSequence Message message 11 CreateSequenceResponse Message message 12

D

Data model - abstract
destination role 23
source role 15
Destination role
abstract data model 23
higher-layer triggered events 26
initialization 26
local events 30
message processing 27
sequencing rules 27
timer events 30
timers 26

Ε

Empty Response Message message 13

F

Fields - vendor-extensible 10

G

Glossary 6

Н

Higher-layer triggered events destination role 26 source role 19

Ι

Implementer - security considerations 42
Index of security parameters 42
Informative references 8
Initialization
destination role 26
source role 19
Introduction 6

L

Local events destination role 30 source role 22

М

Message processing destination role 27 source role 20 Messages Application Request Message 13 Application Response Message 13 CloseSequence Message 12 CloseSequenceResponse Message 12 CreateSequence Message 11 CreateSequenceResponse Message 12 Empty Response Message 13 Null Response Message 14 Request Message 11 Response Message 11 syntax 11 TerminateSequence Message 13 TerminateSequenceResponse Message 13 transport 11

Ν

Normative references 7 Null Response Message message 14

0

Overview (synopsis) 8

P

Parameters - security index 42 Preconditions 10 Prerequisites 10 Product behavior 43 Protocol Details overview 15

\mathbf{R}

References 7 informative 8 normative 7 Relationship to other protocols 9 Request Message message 11 Response Message message 11

S

Security
implementer considerations 42
parameter index 42
Sequencing rules
destination role 27
source role 20
Source role
abstract data model 15

higher-layer triggered events 19 initialization 19 local events 22 message processing 20 sequencing rules 20 timer events 22 timers 18
Standards assignments 10
Syntax 11

Т

TerminateSequence Message message 13
TerminateSequenceResponse Message message 13
Timer events
 destination role 30
 source role 22
Timers
 destination role 26
 source role 18
Tracking changes 44
Transport 11
Triggered events - higher-layer
 destination role 26
 source role 19

V

Vendor-extensible fields 10 Versioning 10