# [MS-RDPEMC]:

# Remote Desktop Protocol: Multiparty Virtual Channel Extension

Intellectual Property Rights Notice for Open Specifications Documentation

- **Technical Documentation.** Microsoft publishes Open Specifications documentation ("this documentation") for protocols, file formats, data portability, computer languages, and standards support. Additionally, overview documents cover inter-protocol relationships and interactions.
- **Copyrights**. This documentation is covered by Microsoft copyrights. Regardless of any other terms that are contained in the terms of use for the Microsoft website that hosts this documentation, you can make copies of it in order to develop implementations of the technologies that are described in this documentation and can distribute portions of it in your implementations that use these technologies or in your documentation as necessary to properly document the implementation. You can also distribute in your implementation, with or without modification, any schemas, IDLs, or code samples that are included in the documentation. This permission also applies to any documents that are referenced in the Open Specifications documentation.
- No Trade Secrets. Microsoft does not claim any trade secret rights in this documentation.
- Patents. Microsoft has patents that might cover your implementations of the technologies described in the Open Specifications documentation. Neither this notice nor Microsoft's delivery of this documentation grants any licenses under those patents or any other Microsoft patents. However, a given Open Specifications document might be covered by the Microsoft Open Specifications Promise or the Microsoft Community Promise. If you would prefer a written license, or if the technologies described in this documentation are not covered by the Open Specifications Promise or Community Promise, as applicable, patent licenses are available by contacting iplq@microsoft.com.
- **License Programs**. To see all of the protocols in scope under a specific license program and the associated patents, visit the <u>Patent Map</u>.
- **Trademarks**. The names of companies and products contained in this documentation might be covered by trademarks or similar intellectual property rights. This notice does not grant any licenses under those rights. For a list of Microsoft trademarks, visit <a href="https://www.microsoft.com/trademarks">www.microsoft.com/trademarks</a>.
- **Fictitious Names**. The example companies, organizations, products, domain names, email addresses, logos, people, places, and events that are depicted in this documentation are fictitious. No association with any real company, organization, product, domain name, email address, logo, person, place, or event is intended or should be inferred.

**Reservation of Rights**. All other rights are reserved, and this notice does not grant any rights other than as specifically described above, whether by implication, estoppel, or otherwise.

**Tools**. The Open Specifications documentation does not require the use of Microsoft programming tools or programming environments in order for you to develop an implementation. If you have access to Microsoft programming tools and environments, you are free to take advantage of them. Certain Open Specifications documents are intended for use in conjunction with publicly available standards specifications and network programming art and, as such, assume that the reader either is familiar with the aforementioned material or has immediate access to it.

**Support.** For questions and support, please contact <u>dochelp@microsoft.com</u>.

# **Revision Summary**

Date	Revision History	Revision Class	Comments
2/22/2007	0.01	New	Version 0.01 release
6/1/2007	1.0	Major	Updated and revised the technical content.
7/3/2007	1.0.1	Editorial	Changed language and formatting in the technical content.
7/20/2007	1.0.2	Editorial	Changed language and formatting in the technical content.
8/10/2007	1.0.3	Editorial	Changed language and formatting in the technical content.
9/28/2007	1.0.4	Editorial	Changed language and formatting in the technical content.
10/23/2007	1.0.5	Editorial	Changed language and formatting in the technical content.
11/30/2007	1.0.6	Editorial	Changed language and formatting in the technical content.
1/25/2008	1.0.7	Editorial	Changed language and formatting in the technical content.
3/14/2008	1.0.8	Editorial	Changed language and formatting in the technical content.
5/16/2008	1.0.9	Editorial	Changed language and formatting in the technical content.
6/20/2008	1.1	Minor	Clarified the meaning of the technical content.
7/25/2008	1.1.1	Editorial	Changed language and formatting in the technical content.
8/29/2008	1.1.2	Editorial	Changed language and formatting in the technical content.
10/24/2008	1.2	Minor	Clarified the meaning of the technical content.
12/5/2008	2.0	Major	Updated and revised the technical content.
1/16/2009	2.0.1	Editorial	Changed language and formatting in the technical content.
2/27/2009	2.0.2	Editorial	Changed language and formatting in the technical content.
4/10/2009	2.0.3	Editorial	Changed language and formatting in the technical content.
5/22/2009	3.0	Major	Updated and revised the technical content.
7/2/2009	3.1	Minor	Clarified the meaning of the technical content.
8/14/2009	3.2	Minor	Clarified the meaning of the technical content.
9/25/2009	3.3	Minor	Clarified the meaning of the technical content.
11/6/2009	4.0	Major	Updated and revised the technical content.
12/18/2009	5.0	Major	Updated and revised the technical content.
1/29/2010	6.0	Major	Updated and revised the technical content.
3/12/2010	6.0.1	Editorial	Changed language and formatting in the technical content.
4/23/2010	6.0.2	Editorial	Changed language and formatting in the technical content.
6/4/2010	6.0.3	Editorial	Changed language and formatting in the technical content.
7/16/2010	6.0.3	None	No changes to the meaning, language, or formatting of the technical content.

Date	Revision History	Revision Class	Comments
8/27/2010	6.0.3	None	No changes to the meaning, language, or formatting of the technical content.
10/8/2010	6.0.3	None	No changes to the meaning, language, or formatting of the technical content.
11/19/2010	7.0	Major	Updated and revised the technical content.
1/7/2011	7.0	None	No changes to the meaning, language, or formatting of the technical content.
2/11/2011	7.1	Minor	Clarified the meaning of the technical content.
3/25/2011	8.0	Major	Updated and revised the technical content.
5/6/2011	8.0	None	No changes to the meaning, language, or formatting of the technical content.
6/17/2011	8.1	Minor	Clarified the meaning of the technical content.
9/23/2011	8.1	None	No changes to the meaning, language, or formatting of the technical content.
12/16/2011	9.0	Major	Updated and revised the technical content.
3/30/2012	9.0	None	No changes to the meaning, language, or formatting of the technical content.
7/12/2012	9.0	None	No changes to the meaning, language, or formatting of the technical content.
10/25/2012	9.0	None	No changes to the meaning, language, or formatting of the technical content.
1/31/2013	9.0	None	No changes to the meaning, language, or formatting of the technical content.
8/8/2013	9.0	None	No changes to the meaning, language, or formatting of the technical content.
11/14/2013	9.0	None	No changes to the meaning, language, or formatting of the technical content.
2/13/2014	9.0	None	No changes to the meaning, language, or formatting of the technical content.
5/15/2014	9.0	None	No changes to the meaning, language, or formatting of the technical content.
6/30/2015	10.0	Major	Significantly changed the technical content.
10/16/2015	10.0	None	No changes to the meaning, language, or formatting of the technical content.
7/14/2016	11.0	Major	Significantly changed the technical content.
6/1/2017	11.0	None	No changes to the meaning, language, or formatting of the technical content.

# **Table of Contents**

1		ction	-
		ssary	
		ferences	
	1.2.1	Normative References	
	1.2.2	Informative References	
		erview	
	1.3.1	Messages	7
	1.3.1.1	11	
	1.3.1.2		
	1.3.1.3		
		ationship to Other Protocols	
		erequisites/Preconditions	
		plicability Statement	
		rsioning and Capability Negotiation	
		ndor-Extensible Fields	
	1.9 Sta	andards Assignments	9
2	Message	es1	0
		insport	
		ssage Syntax1	
	2.2.1	Common Order Header (ORDER HDR)	
	2.2.2	Unicode String (UNICODE_STRING)	
	2.2.3	Application and Window Filtering	
	2.2.3.1		.1
	2.2.3.2	Application-Created PDU (OD_APP_CREATED) 1	.2
	2.2.3.3	Application-Removed PDU (OD_APP_REMOVED) 1	.3
	2.2.3.4	Window-Created PDU (OD_WND_CREATED)1	.3
	2.2.3.5		
	2.2.3.6		
	2.2.3.7	Window Region Update PDU (OD_WND_REGION_UPDATE)	.5
	2.2.4	Participant Management	
	2.2.4.1		
	2.2.4.2		
	2.2.4.3		.7
	2.2.4.4		
		(OD_PARTICIPANT_CTRL_CHANGE_RESPONSE) 1	
	2.2.5	Graphics Stream Control	.9
	2.2.5.1		
	2.2.5.2	Graphics Stream-Resumed PDU (OD_GRAPHICS_STREAM_RESUMED) 1	.9
3	Protoco	l Details2	0
	3.1 Coi	mmon Details 2	0
	3.1.1	Abstract Data Model	
	3.1.2	Timers	1
	3.1.3	Initialization	2
	3.1.4	Higher-Layer Triggered Events 2	2
	3.1.5	Message-Processing Events and Sequencing Rules	
	3.1.5.1	Processing the Common PDU Header 2	2
	3.1.5.2	Processing UNICODE_STRING Fields	23
	3.1.5.3	Processing Application, Window, and Participant IDs	23
	3.1.6	Timer Events	
	3.1.7	Other Local Events	
	3.2 Par	ticipant Details2	:3
	3.2.1	Abstract Data Model	
	3.2.2	Timers 2	4

8	Index	
7	Change Tracking	37
6	Appendix A: Product Behavior	
5	5.1 Security Considerations for Implementers	33
	Security	
	4.2.1 Request Control Level Change PDU	32
4	4.2 Participant-Generated PDUs	
	4.1.10 Window Region Update PDU	
	4.1.9 Request Control Level Change Response PDU	
	4.1.8 Window-Created PDU	
	4.1.5 Application-Removed PDU	
	4.1.5 Application-Created PDU	
	4.1.4 Filter-Updated PDU 2	
	4.1.3 Participant-Removed PDU	
	4.1.2 Participant-Created PDU	
	4.1.1 Filter-Updated PDU 1	
4	4.1 Sharing Manager-Generated PDUs	28
4	Protocol Examples	
	3.3.7 Other Local Events	27
	3.3.6 Timer Events	27
	3.3.5.2.2 Processing a Participant-Removed PDU	27
	3.3.5.2.1 Processing a Participant-Created PDU	
	3.3.5.2 Participant Management	27
	3.3.5.1.1 Processing the Show Window PDU	
	3.3.5.1 Application and Window Filtering	
	3.3.5 Message Processing Events and Sequencing Rules	
	3.3.4 Higher-Layer Triggered Events	
	3.3.2 Timers	
	3.3.1 Abstract Data Model	
3	3.3 Sharing Manager Details	
	3.2.7 Other Local Events	
	3.2.6 Timer Events	
	3.2.5.3.2 Processing a Graphics Stream-Resumed PDU	26
	3.2.5.3.1 Processing a Graphics Stream-Paused PDU	26
	3.2.5.3 Graphics Stream Control	
	3.2.5.2.3 Processing the Change Participant Control Level Response PDU	
	3.2.5.2.2 Processing a Participant-Removed PDU	
	3.2.5.2. Participant Management	
	3.2.5.1.6 Processing a Window Region Update PDU	25
	3.2.5.1.5 Processing a Window Removed PDU	25
	3.2.5.1.4 Processing a Window Processing a Window Roll	
	3.2.5.1.3 Processing a Filter-Updated PDU	
	3.2.5.1.2 Processing an Application-Removed PDU	
	3.2.5.1.1 Processing an Application-Created PDU	
	3.2.5.1 Application and Window Filtering	
	3.2.5 Message-Processing Events and Sequencing Rules	24
	3.2.4 Higher-Layer Triggered Events	24
	3.2.3 Initialization	24

#### 1 Introduction

The Remote Desktop Protocol: Multiparty Virtual Channel Extension describes the messages that are exchanged between a remote desktop **host** and the **participants** with which it is engaging in multiparty application sharing. Examples include communicating the names of the participants that are sharing the session or the list of applications that are currently shared. Additional messages allow participants to negotiate **control levels** to give participants control of mouse and keyboard input to a shared desktop.

Sections 1.5, 1.8, 1.9, 2, and 3 of this specification are normative. All other sections and examples in this specification are informative.

#### 1.1 Glossary

This document uses the following terms:

ANSI character: An 8-bit Windows-1252 character set unit.

control level: The permissions that are granted to a participant in a shared desktop. The control levels include "view" (the participant is able to see, but not interact with, shared content), "full" (the participant is able to both see and interact with shared content), and "none" (the participant can neither see nor interact with shared content).

**filtering**: To **share** a subset of the **host** applications or windows with **participants** instead of sharing all of the applications and windows.

host: The machine with the desktop or applications that are being shared with the other participants.

**HRESULT**: An integer value that indicates the result or status of an operation. A particular HRESULT can have different meanings depending on the protocol using it. See <a href="MS-ERREF">[MS-ERREF]</a> section 2.1 and specific protocol documents for further details.

participant: A machine that is accessing the desktop content shared by the host.

**protocol data unit (PDU)**: Information that is delivered as a unit among peer entities of a network and that may contain control information, address information, or data. For more information on remote procedure call (RPC)-specific PDUs, see [C706] section 12.

share: To make content on a host desktop available to participants. Participants with a sufficient control level can interact remotely with the host desktop by sending input commands.

**sharing manager**: The application or program used by the **host** to initiate and control the sharing of desktop content.

Unicode character: Unless otherwise specified, a 16-bit UTF-16 code unit.

**MAY, SHOULD, MUST, SHOULD NOT, MUST NOT:** These terms (in all caps) are used as defined in [RFC2119]. All statements of optional behavior use either MAY, SHOULD, or SHOULD NOT.

#### 1.2 References

Links to a document in the Microsoft Open Specifications library point to the correct section in the most recently published version of the referenced document. However, because individual documents in the library are not updated at the same time, the section numbers in the documents may not match. You can confirm the correct section numbering by checking the <a href="Errata">Errata</a>.

Release: June 1, 2017

#### 1.2.1 Normative References

We conduct frequent surveys of the normative references to assure their continued availability. If you have any issue with finding a normative reference, please contact <a href="mailto:dochelp@microsoft.com">dochelp@microsoft.com</a>. We will assist you in finding the relevant information.

[MS-ERREF] Microsoft Corporation, "Windows Error Codes".

[MS-RDPBCGR] Microsoft Corporation, "Remote Desktop Protocol: Basic Connectivity and Graphics Remoting".

[MS-RDPEPS] Microsoft Corporation, "Remote Desktop Protocol: Session Selection Extension".

[RFC2119] Bradner, S., "Key words for use in RFCs to Indicate Requirement Levels", BCP 14, RFC 2119, March 1997, <a href="http://www.rfc-editor.org/rfc/rfc2119.txt">http://www.rfc-editor.org/rfc/rfc2119.txt</a>

#### 1.2.2 Informative References

None.

#### 1.3 Overview

The Remote Desktop Protocol: Basic Connectivity and Graphics Remoting Protocol (as specified in <a href="MS-RDPBCGR">[MS-RDPBCGR</a>]) enables the remote display of desktop and application content. To effectively implement an application-sharing or collaborative solution, additional information is conveyed to keep the **participants** apprised of who else is involved, in addition to which applications or windows are being shared. The Remote Desktop Protocol: Multiparty Virtual Channel Extension defines a set of messages that are used to communicate the information between the participants and to signal the occurrence of significant events.

#### 1.3.1 Messages

#### 1.3.1.1 Application and Window Filtering

A **host** can choose to **share** all application windows on a desktop or, instead, limit the sharing to a subset. The process of limiting the sharing to a subset is known as **filtering**. Application filtering is used when the host wants to share the current windows for a specific application in addition to any others subsequently created while the application is being shared. Although the term "application" is operating system specific, it generally denotes all windows created by a certain process as well as all windows related to the original windows by window hierarchy. Window filtering is purely explicit. A window is selected for sharing, and any subsequent windows created by an application have to be manually added to the sharing list. The precise mode of operation depends on a combination of user preference and the features of a **sharing manager**.

The filtering functionality of the Remote Desktop Protocol: Multiparty Virtual Channel Extension makes it highly desirable for a sharing manager to communicate the list of windows and applications that are displayed to better coordinate between participants. Protocol messages are provided to communicate filtering state, application names, and window names to the participants.

For more information, see sections 3.2.5.1 and 3.3.5.1.

#### 1.3.1.2 Participant Management

Participant management facilities allow the **sharing manager** to send notifications to all participants when an individual **participant** connects or disconnects from the sharing session or when a participant's **control level** changes.

Release: June 1, 2017

For more information, see sections 3.2.5.2 and 3.3.5.2.

## 1.3.1.3 Graphics Stream Control

The **host** can choose to momentarily suspend or resume desktop sharing. This capability is useful when an event, such as the input of a plain-text password, would reveal sensitive information to all participants. Participants are notified when sharing is suspended, so that they know why they are no longer receiving information, as specified in sections 2.2.5 and 3.2.5.3.

#### 1.4 Relationship to Other Protocols

The Remote Desktop Protocol: Multiparty Virtual Channel Extension is embedded in static virtual channel transport, as specified in [MS-RDPBCGR].

#### 1.5 Prerequisites/Preconditions

The Remote Desktop Protocol: Multiparty Virtual Channel Extension operates only after a static virtual channel transport, as specified in [MS-RDPBCGR] section 3.1.5.2, with the name "encomsp" (encoded as a string of **ANSI characters**) is fully established. If the static virtual channel transport is terminated, no other communication over the Remote Desktop Protocol: Multiparty Virtual Channel Extension occurs.

The client sends a pre-connection PDU prior to establishing a Remote Desktop Protocol (RDP) connection, as specified in [MS-RDPEPS] section 2.2.1.

#### 1.6 Applicability Statement

The Remote Desktop Protocol: Multiparty Virtual Channel Extension is designed to be run within the context of an RDP Virtual Channel established between a client and server. This protocol is applicable when information is being communicated among the **host** and the **participants** in a multiparty sharing session.

#### 1.7 Versioning and Capability Negotiation

This protocol does not require any specific versioning and does not provide any versioning mechanism.

By binding to this specific channel, the **host** and the **participant** acknowledge that they can process any messages sent on the channel.

The messages exchanged in this protocol are simple notifications that do not require a reply.

Both the host and the participant can add new, optional messages to this protocol, so long as the header format remains the same. Both the host and the participant ignore messages of unknown types.

## 1.8 Vendor-Extensible Fields

This protocol uses **HRESULTs**, as specified in [MS-ERREF] section 2.1. Vendors are free to choose their own values, as long as the C bit (0x20000000) is set, indicating it is a customer code.

This protocol uses Win32 error codes. These values are taken from the Windows error number space specified in [MS-ERREF] section 2.2. Vendors SHOULD reuse those values with their indicated meaning. Choosing any other value runs the risk of a collision in the future.

1.9 Standards Assignments	
No standards have been assigned to this protocol.	

#### 2 Messages

The following sections specify the transport and syntax of Remote Desktop Protocol: Multiparty Virtual Channel Extension messages.

#### 2.1 Transport

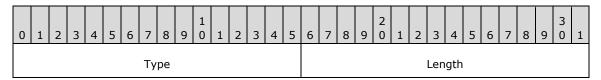
The Remote Desktop Protocol: Multiparty Virtual Channel Extension is designed to operate over static virtual channels, as specified in [MS-RDPBCGR] section 3.1.5.2, using the name "encomsp" (encoded as a string of **ANSI characters**).

The RDP layer manages the creation, setup, and data transmission over the virtual channel.

## 2.2 Message Syntax

## 2.2.1 Common Order Header (ORDER\_HDR)

The messages, or protocol data unit (PDU), exchanged as part of this protocol MUST start with the Common Order Header (ORDER\_HDR), which identifies the type of message contained in the PDU payload and the length of the payload, in bytes. As multiple messages for this protocol can be encapsulated in a single lower-level transport PDU, the Common Order Header allows receivers to calculate the message boundaries.



Type (2 bytes): A 16-bit, unsigned integer that specifies the type of the PDU that follows the Length field.

Value	Meaning
ODTYPE_FILTER_STATE_UPDATED 0x0001	Indicates a <u>Filter-Updated PDU</u> (OD FILTER STATE UPDATED) (section 2.2.3.1).
ODTYPE_APP_REMOVED 0x0002	Indicates an Application-Removed PDU (OD APP REMOVED) (section 2.2.3.3).
ODTYPE_APP_CREATED 0x0003	Indicates an Application-Created PDU (OD APP CREATED) (section 2.2.3.2).
ODTYPE_WND_REMOVED 0x0004	Indicates a Window-Removed PDU (OD WND REMOVED) (section 2.2.3.5).
ODTYPE_WND_CREATED 0x0005	Indicates a <u>Window-Created PDU</u> (OD WND CREATED) (section 2.2.3.4).
ODTYPE_WND_SHOW 0x0006	Indicates a Show Window PDU (OD WND SHOW) (section 2.2.3.6).
ODTYPE_PARTICIPANT_REMOVED 0x0007	Indicates a <u>Participant-Removed PDU</u> (OD PARTICIPANT REMOVED) (section 2.2.4.2).
ODTYPE_PARTICIPANT_CREATED	Indicates a <u>Participant-Created PDU</u> (OD PARTICIPANT CREATED) (section 2.2.4.1).

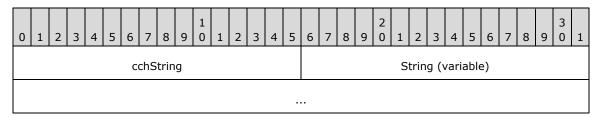
Release: June 1, 2017

Value	Meaning
0x0008	
ODTYPE_PARTICIPANT_CTRL_CHANGED 0x0009	Indicates a Change Participant Control Level PDU (OD PARTICIPANT CTRL CHANGE) (section 2.2.4.3).
ODTYPE_GRAPHICS_STREAM_PAUSED 0x000A	Indicates a Graphics Stream-Paused PDU (OD GRAPHICS STREAM PAUSED) (section 2.2.5.1).
ODTYPE_GRAPHICS_STREAM_RESUMED 0x000B	Indicates a Graphics Stream-Resumed PDU (OD GRAPHICS STREAM RESUMED) (section 2.2.5.2).
ODTYPE_WND_RGN_UPDATE 0x000C	Indicates a <u>Window Region Update PDU</u> (OD WINDOW REGION UPDATE) (section 2.2.3.7).
ODTYPE_PARTICIPANT_CTRL_CHANGE_RESPONSE 0x000D	Indicates a Change Participant Control Level Response PDU (OD PARTICIPANT CTRL CHANGE RESPONSE) (section 2.2.4.4).

**Length (2 bytes):** A 16-bit, unsigned integer that specifies the length of the data, in bytes, contained by the PDU. This field MUST be the payload size plus the size of the common header and MUST be used in decoding the individual PDUs.

## 2.2.2 Unicode String (UNICODE\_STRING)

The Unicode String (UNICODE\_STRING) packet is used to pack a variable-length Unicode string.



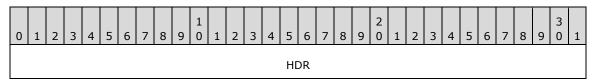
**cchString (2 bytes):** A 16-bit, unsigned integer that specifies the number of **Unicode characters** in the **String** field. The size of each Unicode character is 2 bytes. The value of **cchString** MUST NOT exceed 1,024. If **cchString** is set to 0, then the **String** field MUST NOT be present.

**String (variable):** An array of Unicode characters, equal in length to the value of **cchString** field. The variable-length Unicode string comprises the first n Unicode characters in the **String** field, where n is the lesser of the value of the **cchString** field and the number of characters preceding the first null in the array.

#### 2.2.3 Application and Window Filtering

#### 2.2.3.1 Filter-Updated PDU (OD\_FILTER\_STATE\_UPDATED)

The Filter-Updated PDU (OD\_FILTER\_STATE\_UPDATED) is used to inform the **participants** whether application **filtering** is enabled, as specified in section <u>3.2.5.1.3</u>.



Flags

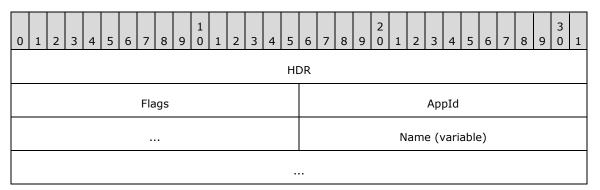
**HDR (4 bytes):** The common **PDU** header (as specified in section <u>2.2.1</u>). The **Type** field of the common PDU header MUST be set to ODTYPE\_FILTER\_STATE\_UPDATED (0x0001).

**Flags (1 byte):** An 8-bit, unsigned **char** that represents a set of bit flags, in little-endian format, that indicate the state of the filter. A bit is true (or set) if its value is 1. This field MUST be composed of the bitwise OR of one or more of the following values.

Value	Meaning
FILTER_ENABLED 0x0001	The filter is enabled. If this bit is 0 then the filter is disabled.

## 2.2.3.2 Application-Created PDU (OD\_APP\_CREATED)

The Application-Created PDU (OD\_APP\_CREATED) is sent by the **sharing manager** to notify participants of newly created applications or other changes in application information. For more information, see section 3.2.5.1.1.



**HDR (4 bytes):** The common **PDU** header (as specified in <u>Common Order Header (section 2.2.1)</u>). The **Type** field of the common PDU header MUST be set to ODTYPE\_APP\_CREATED (0x0003).

**Flags (2 bytes):** A 16-bit, unsigned integer that represents a set of bit flags, in little-endian format, that indicate whether an application is shared or not. A bit is true (or set) if its value is 1. This field MUST be composed of the bitwise OR of one or more of the following values.

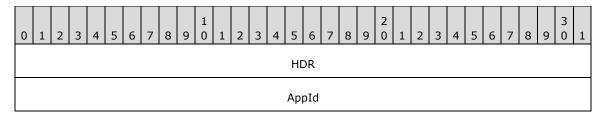
Value	Meaning
APPLICATION_SHARED	The application is shared.

**AppId (4 bytes):** A 32-bit, unsigned integer that specifies a unique identifier for the application. Implementers are free to choose any integer that uniquely identifies the application within the application list.<a><1></a>

Name (variable): A <u>UNICODE STRING</u> that specifies the name of the application. Implementers are free to choose any UNICODE\_STRING as the **Name**, and there are no restrictions on allowable characters.<2>

## 2.2.3.3 Application-Removed PDU (OD\_APP\_REMOVED)

The Application-Removed PDU (OD\_APP\_REMOVED) is sent by the **sharing manager** to notify participants that an application MUST be removed from their application lists. Processing instructions for this PDU are specified in section 3.2.5.1.2.

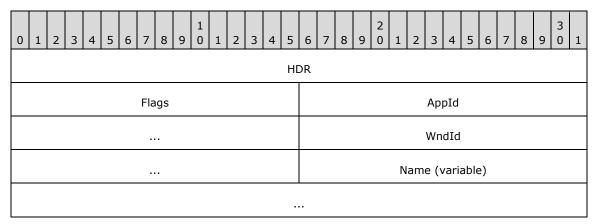


**HDR (4 bytes):** The common **PDU** header (as specified in <u>Common Order Header (section 2.2.1)</u>). The **Type** field of the common PDU header MUST be set to ODTYPE\_APP\_REMOVED (0x0002).

**AppId (4 bytes):** The 32-bit, unsigned integer that specifies the **AppId** of the application to be removed. The integer MUST uniquely identify an application in the application list, as specified in the **AppId** field description of Application-Created PDU (section 2.2.3.2).

## 2.2.3.4 Window-Created PDU (OD\_WND\_CREATED)

The Window-Created PDU (OD\_WND\_CREATED) is sent by the **sharing manager** to notify participants that a window was created or updated. Every window MUST be associated with an application. The window MUST have a corresponding unique ID, and subsequent updates for that window data MUST come as Window-Created PDUs with the same ID (as specified in section 3.2.5.1.4).



**HDR (4 bytes):** The common **PDU** header (as specified in section 2.2.1). The **Type** field of the common PDU header MUST be set to ODTYPE\_WND\_CREATED (0x0005).

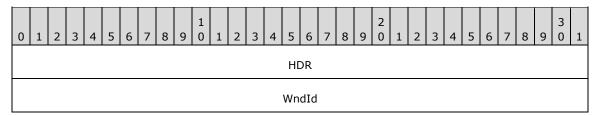
**Flags (2 bytes):** A 16-bit, unsigned integer that represents a set of bit flags, in little-endian format, that indicate whether a window is shared or not. A bit is true (or set) if its value is 1. This field MUST be composed of the bitwise OR of one or more of the following values.

Value	Meaning
WINDOW_SHARED 0x0001	The window is shared.

- **AppId (4 bytes):** The 32-bit, unsigned integer that specifies the **AppId** of the application that owns the window. The integer MUST uniquely identify an application in the application list, as specified in the **AppId** field description of the <u>Application-Created PDU (section 2.2.3.2)</u>.
- **WndId (4 bytes):** A 32-bit, unsigned integer that specifies the unique ID of the window. Implementers can choose any integer that uniquely identifies the window entry within the window list.<3>
- Name (variable): A <u>UNICODE STRING</u> that specifies the name of the window. Implementers can choose any UNICODE\_STRING as the **Name**; there are no restrictions on allowable characters.<4>

## 2.2.3.5 Window-Removed PDU (OD\_WND\_REMOVED)

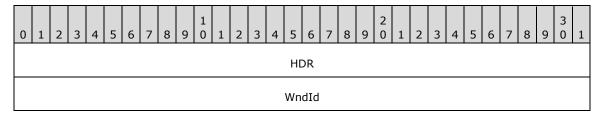
The Window-Removed PDU (OD\_WND\_REMOVED) is sent by the **sharing manager** to notify participants that a window SHOULD be removed from their window lists (section 3.2.5.1.5).



- **HDR (4 bytes):** The common **PDU** header (as specified in <u>Common Order Header (section 2.2.1)</u>). The **Type** field of the common PDU header MUST be set to ODTYPE\_WND\_REMOVED (0x0004).
- **WndId (4 bytes):** A 32-bit, unsigned integer that specifies the **WndId** of the window to be removed. The integer MUST uniquely identify a window in the window list, as specified in the **WndId** field description of the <u>Window-Created PDU (section 2.2.3.4)</u>.

## 2.2.3.6 Show Window PDU (OD\_WND\_SHOW)

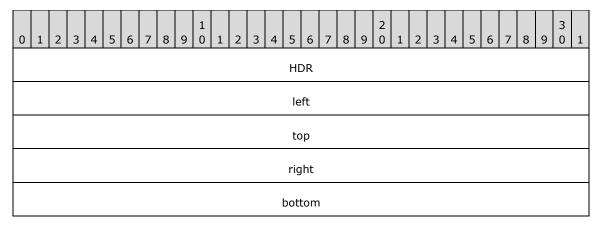
The Show Window PDU (OD\_WND\_SHOW) is sent by a **participant** to request that the **sharing manager** display one of the shared windows. For instance, this **PDU** can be used when the participant wants to display the content of a shared window that is minimized and not visible on the **host** desktop (section 3.3.5.1.1).



- **HDR (4 bytes):** The common PDU header (as specified in <u>Common Order Header (section 2.2.1)</u>). The **Type** field of the common PDU header MUST be set to ODTYPE WND SHOW (0x0006).
- **WndId (4 bytes):** A 32-bit, unsigned integer that specifies the **WndId** of the window to be displayed. The integer MUST uniquely identify a window in the window list, as specified in the **WndId** field description of the <u>Window-Created PDU (section 2.2.3.4)</u>.

## 2.2.3.7 Window Region Update PDU (OD\_WND\_REGION\_UPDATE)

The Window Region Update PDU (OD\_WND\_REGION\_UPDATE) MAY<5> be used by the **sharing manager** to inform the **participants** that the size of an application window has changed (section 3.2.5.1.6).



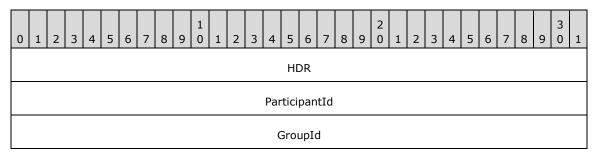
- **HDR (4 bytes)**: The common PDU header (as specified in <u>Common Order Header (section 2.2.1)</u>). The Type field of the common PDU header MUST be set to ODTYPE\_WND\_REGION\_UPDATE (0x000C).
- **left (4 bytes)**: A 32-bit, unsigned integer. The leftmost bound of the rectangle specifying the application window.
- **top (4 bytes)**: A 32-bit, unsigned integer. The upper bound of the rectangle specifying the application window.
- **right (4 bytes)**: A 32-bit, unsigned integer. The inclusive rightmost bound of the rectangle specifying the application window.
- **bottom (4 bytes)**: A 32-bit, unsigned integer. The inclusive lower bound of the rectangle specifying the application window.

## 2.2.4 Participant Management

The messages in this section are used to create and maintain the list of participants that view and interact with the shared desktop.

## 2.2.4.1 Participant-Created PDU (OD\_PARTICIPANT\_CREATED)

The Participant-Created PDU (OD\_PARTICIPANT\_CREATED) is used by the **sharing manager** to notify participants that a new **participant** is now receiving the shared desktop. It is also used to notify participants when the **control level** of a participant has changed (section 3.2.5.2.1)



Flags	FriendlyName (variable)

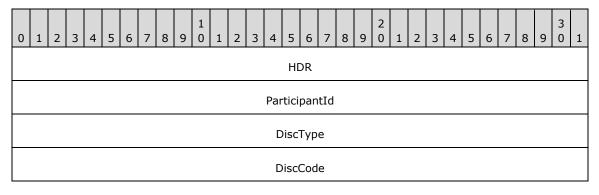
- **HDR (4 bytes):** The common PDU header (as specified in <u>Common Order Header (section 2.2.1)</u>). The **Type** field of the common PDU header MUST be set to ODTYPE\_PARTICIPANT\_CREATED (0x0008).
- **ParticipantId (4 bytes):** A 32-bit, unsigned integer that specifies the unique identifier of the participant. The ParticipantId is assigned by the sharing manager.
- **GroupId (4 bytes):** A 32-bit, unsigned integer specifying the unique identifier of the group to which the participant belongs. <6>
- **Flags (2 bytes):** A 16-bit, unsigned integer that represents a set of bit flags, in little-endian format, that indicate information about a participant. A bit is true (or set) if its value is 1. This field MUST be composed of the bitwise OR of one or more of the following values.

Value	Meaning
MAY_VIEW 0x0001	The participant has permission to view the shared desktop.
MAY_INTERACT 0x0002	The participant has permission to interact with the shared desktop.
IS_PARTICIPANT 0x0004	The PDU that is associated with the participant receiving the message (section 3.2.5.2.1).

**FriendlyName (variable):** A <u>UNICODE STRING</u> that specifies the name that is associated with the participant.

#### 2.2.4.2 Participant-Removed PDU (OD\_PARTICIPANT\_REMOVED)

The Participant-Removed PDU (OD\_PARTICIPANT\_REMOVED) is used by the **sharing manager** to inform the participants that a **participant** SHOULD be removed from the participant list (section 3.2.5.2.2).



**HDR (4 bytes):** The common **PDU** header (as specified in <u>Common Order Header (section 2.2.1)</u>). The **Type** field of the common PDU header MUST be set to ODTYPE\_PARTICIPANT\_REMOVED (0x0007).

**ParticipantId (4 bytes):** A 32-bit, unsigned integer that specifies the unique identifier of the participant.

DiscType (4 bytes): A 32-bit, unsigned integer that specifies the disconnect type. Possible values include the following.

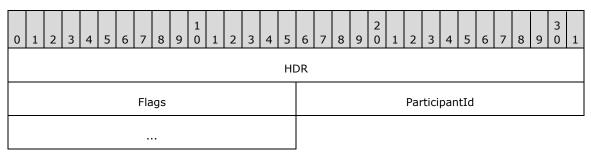
Value	Meaning
PARTICIPANT_DISCONNECT_REASON_APP 0x000000000	Indicates that the disconnect was initiated by the <b>host</b> .
PARTICIPANT_DISCONNECT_REASON_CLI 0x000000002	Indicates that the disconnect was initiated by the participant.

DiscCode (4 bytes): A 32-bit, unsigned integer that specifies the reason for the disconnect. A **DiscCode** beginning with 0x8007 (0x8007xxxx) is a Win32 error code. Other **DiscCodes** that begin with 0x8 (0x8xxxxxxxx) are HRESULT values other than Win32 error codes, such as a standard OLE value like E ABORT (0x80004004) or an application-specific value. Other possible values include the following.

Value	Meaning
S_OK 0x00000000	The participant was not disconnected because of an error.
0xD00A0006	The disconnect occurred because the sharing manager was unable to send data to the participant.
0xD0000001	The disconnect was the result of an error on the host side.

## 2.2.4.3 Change Participant Control Level PDU (OD\_PARTICIPANT\_CTRL\_CHANGE)

The Change Participant Control Level PDU (OD PARTICIPANT CTRL CHANGE) is sent by a participant to request a different control level. For instance, a view-only participant could ask the sharing manager to change its control level so that it can view and interact with shared content (section 3.3.5.2.3).



HDR (4 bytes): The common PDU header (as specified in Common Order Header (section 2.2.1)). The Type field of the common PDU header MUST be set to ODTYPE PARTICIPANT CTRL CHANGE (0x0009).

Flags (2 bytes): A 16-bit, unsigned integer that represents a set of bit flags, in little-endian format, that indicate participant requests for permission. A bit is true (or set) if its value is 1. This field MUST be composed of the bitwise OR of one or more of the following values.

Value	Meaning
REQUEST_VIEW	The participant is requesting view permission.

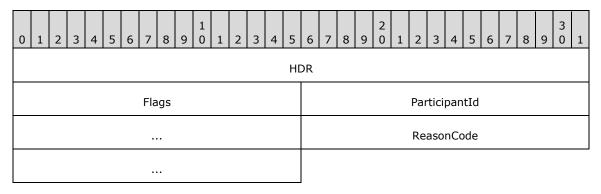
Release: June 1, 2017

Value	Meaning
0x0001	
REQUEST_INTERACT 0x0002	The participant is requesting interact permission.
ALLOW_CONTROL_REQUESTS 0x0008	The participant is requesting that "permission request" be allowed.

**ParticipantId (4 bytes):** A 32-bit, unsigned integer that specifies the unique identifier of the participant.

# 2.2.4.4 Change Participant Control Level Response PDU (OD\_PARTICIPANT\_CTRL\_CHANGE\_RESPONSE)

The Change Participant Control Level Response PDU (OD\_PARTICIPANT\_CTRL\_CHANGE\_RESPONSE) is sent by the **sharing manager** to specify a reason for which the **participant control level** change request (section 2.2.4.3) was either accepted or rejected (section 3.2.5.2.3).



**HDR (4 bytes)**: The common PDU header, as specified in <u>Common Order Header (section 2.2.1)</u>. The **Type** field of the common PDU header MUST be set to ODTYPE\_PARTICIPANT\_CTRL\_CHANGE\_RESPONSE (0x000D).

**Flags (2 bytes)**: A 16-bit, unsigned integer that represents a set of bit flags, in little-endian format, that indicates participant requests for permission. A bit is true (or set) if its value is 1. This field MUST be composed of the bitwise OR of one or more of the following values.

Value	Meaning
REQUEST_VIEW 0x0001	The participant is requesting view permission.
REQUEST_INTERACT 0x0002	The participant is requesting interact permission.
ALLOW_CONTROL_REQUESTS 0x0008	The participant is requesting that "permission request" be allowed.

**ParticipantId (4 bytes)**: A 32-bit, unsigned integer that specifies the unique identifier of the participant.

**ReasonCode (4 bytes)**: A 32-bit, unsigned integer that specifies the reason for which a participant control change request was accepted or rejected.

## 2.2.5 Graphics Stream Control

## 2.2.5.1 Graphics Stream-Paused PDU (OD\_GRAPHICS\_STREAM\_PAUSED)

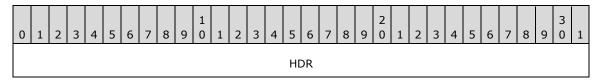
The Graphics Stream-Paused PDU (OD\_GRAPHICS\_STREAM\_PAUSED) is used by the **sharing manager** to inform the participants that sharing is suspended (section 3.2.5.3.1).



**HDR (4 bytes):** The common **PDU** header (as specified in <u>Common Order Header (section 2.2.1)</u>). The **Type** field of the common PDU header MUST be set to ODTYPE\_GRAPHICS\_STREAM\_PAUSED (0x000A).

## 2.2.5.2 Graphics Stream-Resumed PDU (OD\_GRAPHICS\_STREAM\_RESUMED)

The Graphics Stream-Resumed PDU (OD\_GRAPHICS\_STREAM\_RESUMED) is used by the **sharing manager** to inform the participants that desktop sharing has resumed (section 3.2.5.3.2).



**HDR (4 bytes):** The common **PDU** header (as specified in <u>Common Order Header (section 2.2.1)</u>). The **Type** field of the common PDU header MUST be set to ODTYPE\_GRAPHICS\_STREAM\_RESUMED (0x000B).

## 3 Protocol Details

The following sections specify details of the Remote Desktop Protocol: Multiparty Virtual Channel Extension, including abstract data models and message processing rules.

#### 3.1 Common Details



Figure 1: Participant Handling of Participant-Created and Participant-Removed Messages

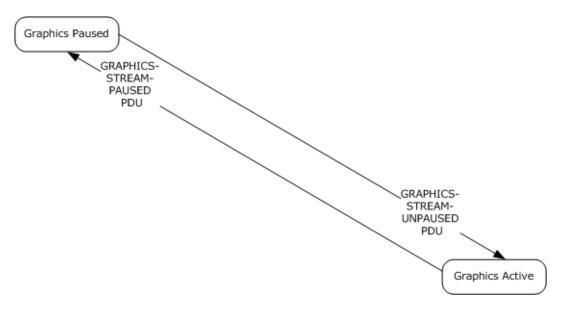


Figure 2: Participant Handling of GRAPHICS-STREAM-UNPAUSED and GRAPHICS-STREAM-PAUSED PDUs

#### 3.1.1 Abstract Data Model

This section describes a conceptual model of possible data organization that an implementation maintains to participate in this protocol. The described organization is provided to facilitate the explanation of how the protocol behaves. This document does not mandate that implementations adhere to this model as long as their external behavior is consistent with that described in this document.

This protocol allows a **host** to propagate **participant**, application, and window lists and any updates to these lists. Updates to applications, windows, and participant lists are communicated to the clients via the same **PDUs** that are used to announce the creation of these elements. For instance, if an application title changes, the server sends an <u>Application-Created PDU</u> that corresponds to that application.

A client SHOULD maintain application, window, and participant lists. A client MAY instead choose to use the information in participant, application, and window messages only to display notifications or it MAY completely ignore the messages. For instance, if an application does not want to show the participant list to the user, it MAY silently discard <a href="Participant-Created">Participant-Created</a> and <a href="Participant-Removed">Participant-Removed</a> messages.

A host MUST preserve each participant's current control level and the status on whether or not sharing is currently suspended.

Because the notifications for both created and updated applications use the same messages, clients SHOULD distinguish between the two. A client does this by checking whether it already has a record for the unique ID associated with the PDU.

## **3.1.2 Timers**

No timers are used.

#### 3.1.3 Initialization

Before messages can be sent, the static virtual channel MUST be established by using the parameters specified in section 2.1.

## 3.1.4 Higher-Layer Triggered Events

No higher-layer triggered events are used.

## 3.1.5 Message-Processing Events and Sequencing Rules

## 3.1.5.1 Processing the Common PDU Header

The **Type** field (as specified in <u>Common Order Header (ORDER\_HDR) (section 2.2.1)</u>) MUST be examined to determine if it corresponds to a known message type. If the type does not correspond to a known message type, the <u>PDU</u> SHOULD be ignored.<7> If the type matches a known type, the processing for the **Length** field (see Common Order Header (ORDER\_HDR) (section 2.2.1)) MUST be performed based on the value of the **Type** field, as described in the following table.

Type field value	Processing instructions
ODTYPE_FILTER_STATE_UPDATED 0x0001	Processing a Filter-Updated PDU (section 3.2.5.1.3)
ODTYPE_APP_REMOVED 0x0002	Processing an Application-Removed PDU (section 3.2.5.1.2)
ODTYPE_APP_CREATED 0x0003	Processing an Application-Created PDU (section 3.2.5.1.1)
ODTYPE_WND_REMOVED 0x0004	Processing a Window-Removed PDU (section 3.2.5.1.5)
ODTYPE_WND_CREATED 0x0005	Processing a Window-Created PDU (section 3.2.5.1.4)
ODTYPE_WND_SHOW 0x0006	Processing a Show Window PDU (section 3.3.5.1.1)
ODTYPE_PARTICIPANT_REMOVED 0x0007	Processing a Participant-Removed PDU (section 3.2.5.2.2)
ODTYPE_PARTICIPANT_CREATED 0x0008	Processing a Participant-Created PDU (section 3.2.5.2.1)
ODTYPE_PARTICIPANT_CTRL_CHANGE 0x0009	Processing the Change Participant Control Level PDU (section 3.3.5.2.3)
ODTYPE_GRAPHICS_STREAM_PAUSED 0x000A	Processing a Graphics Stream-Paused PDU (section 3.2.5.3.1)
ODTYPE_GRAPHICS_STREAM_RESUMED 0x000B	Processing a Graphics Stream-Resumed PDU (section 3.2.5.3.2)
ODTYPE_WND_REGION_UPDATE 0x000C	Processing a Window Region Update PDU (section 3.2.5.1.6)
ODTYPE_PARTICIPANT_CTRL_CHANGE_RESPONSE	Processing the Change Participant Control Level Response

Type field value	Processing instructions
0x000D	PDU (section 3.2.5.2.3)

More than one sharing message can be contained in a single virtual channel payload. If more than one message is included, they are concatenated, with each message having its own common message header. When processing a message, the receiver MUST verify that enough network data remains in the virtual channel packet to process a message of the size specified by the **Length** field. The receiver SHOULD disconnect from the sharing session if there is not enough data.<8>

#### 3.1.5.2 Processing UNICODE\_STRING Fields

Some messages in the Remote Desktop Protocol: Multiparty Virtual Channel Extension contain <u>UNICODE\_STRING</u> (section 2.2.2) packets. These are variable size fields with the length described by the **cchString** member. Upon receiving a message that contains a nonzero length UNICODE\_STRING, the receiver MUST validate the string by doubling the value of the **cchString** field to convert to bytes and then check whether there are sufficient bytes left in the message to account for the presence of the string, plus any additional fields.

## 3.1.5.3 Processing Application, Window, and Participant IDs

When an <u>Application-Created</u> message is received, the client SHOULD check its application list to see if it contains a record for the value in the **AppId** field. If no record exists, the client MUST create a record that contains the application ID, the name of the application, and the shared state. If a record with the ID exists in the list, the client MUST replace the information in that record with the information in the message. When an <u>Application-Removed</u> message is received, the client MUST remove the record with the corresponding ID from its list. If no such record exists, the client MUST silently discard the message.

Window messages and **participant** messages SHOULD be handled exactly as described in the preceding paragraph.

Application IDs are also used to identify which applications own which windows. The **sharing manager** SHOULD send the client an Application-Created PDU before it sends any <u>Window-Created PDUs</u> for that application. This allows a client to maintain both a global window list and a list of windows per application. Because windows are tied to applications, a window's life span is limited by the life span of the application to which it is associated. The sharing manager SHOULD send <u>Window-Removed PDUs</u> before sending the Application-Removed PDU for the application to which the window corresponds. If the client receives an Application-Removed PDU, it SHOULD remove any window from the window list with an **AppId** that corresponds to the application removed.

#### 3.1.6 Timer Events

None.

#### 3.1.7 Other Local Events

None.

#### 3.2 Participant Details

#### 3.2.1 Abstract Data Model

Refer to the common details abstract data model in section 3.1.1.

Release: June 1, 2017

#### **3.2.2 Timers**

None.

#### 3.2.3 Initialization

Before messages can be sent, the static virtual channel MUST be established by using the parameters specified in section 2.1.

#### 3.2.4 Higher-Layer Triggered Events

None.

## 3.2.5 Message-Processing Events and Sequencing Rules

#### 3.2.5.1 Application and Window Filtering

#### 3.2.5.1.1 Processing an Application-Created PDU

The receiver of an <u>Application-Created PDU (OD APP CREATED)</u> MUST first validate the common header for consistency (as specified in section <u>3.1.5.1</u>).

After the header is validated, the receiver MUST validate the **Name** field according to the rules specified in section 3.1.5.2. If the size of the received **PDU** extends past the end of the **Name** string, the receiver SHOULD ignore the rest of the PDU (the part that extends past the end of the PDU is reserved for future extensions of the message). If the PDU size is not long enough to contain all the fields in the message, including the variable size **Name** field, the connection SHOULD be terminated.<9><10>

If the receiver wants to use the application and window list facilities of this protocol, it SHOULD process the information according to section 3.1.5.3.

## 3.2.5.1.2 Processing an Application-Removed PDU

The receiver of an <u>Application-Removed PDU (OD APP REMOVED)</u> MUST first validate the common header for consistency (section 3.1.5.1). If the **PDU** size is not long enough to contain all the fields in the message, the connection SHOULD be terminated. <11>

If the receiver wants to use the application and window list facilities of this protocol, it SHOULD process the information according to section 3.1.5.3.

#### 3.2.5.1.3 Processing a Filter-Updated PDU

The receiver of the <u>Filter-Updated PDU (OD\_FILTER\_STATE\_UPDATED)</u> (section 2.2.3.1) MUST first validate the common header for consistency (section 3.1.5.1). If the **PDU** size is not long enough to contain all the fields in the message, the connection SHOULD be terminated. <12>

After the header is validated, the receiver MUST read the **Flags** field to determine whether application and windowing **filtering** are enabled by the **sharing manager** (see Filter-Updated PDU (OD\_FILTER\_STATE\_UPDATED) (section 2.2.3.1)). The receiver SHOULD also remove all the windows and applications that it lists, because the sharing manager is about to send an updated list.<13>

#### 3.2.5.1.4 Processing a Window-Created PDU

The receiver of the <u>Window-Created PDU (OD WND CREATED)</u> (section 2.2.3.4) MUST validate the common header for consistency (section 3.1.5.1). If the **PDU** size is not long enough to contain all the

fields in the message, the connection SHOULD be terminated.  $\leq$ 14> After the header is validated, the receiver MUST validate the **Name** field according to the rules described in section 3.1.5.2.

If the receiver wants to use the application and window list facilities of this protocol, it SHOULD process the information according to section 3.1.5.3.

#### 3.2.5.1.5 Processing a Window-Removed PDU

The receiver of the <u>Window-Removed PDU (OD WND REMOVED)</u> (section 2.2.3.5) MUST first validate the common header for consistency (section 3.1.5.1). If the **PDU** size is not long enough to contain all the fields in the message, the connection SHOULD be terminated. <15>

If the receiver wants use the application and window list facilities of this protocol, it SHOULD process the information according to section 3.1.5.3.

## 3.2.5.1.6 Processing a Window Region Update PDU

The receiver of the <u>Window Region Update PDU (OD WND REGION UPDATE)</u> (section 2.2.3.7) MUST first validate the common header for consistency (section 3.1.5.1). If the **PDU** size is not long enough to contain all the fields in the message, the connection SHOULD be terminated. <16>

Receipt of this PDU indicates that the application window size has changed. The PDU is stateless and has no sequencing rules.

#### 3.2.5.2 Participant Management

#### 3.2.5.2.1 Processing a Participant-Created PDU

The receiver of the <u>Participant-Created PDU (OD PARTICIPANT CREATED) (section 2.2.4.1)</u> MUST verify the common header for consistency (section 3.1.5.1). If the **PDU** size is not long enough to contain all the fields in the message, the connection SHOULD be terminated. <17>

After the header is validated, the receiver MUST validate the **Name** field according to the rules specified in section 3.1.5.2.

If the IS\_PARTICIPANT flag is set, the recipient SHOULD remember this information because it indicates that the message refers to the **participant** itself.<18>

If the IS\_PARTICIPANT flag is not set, this indicates that the message refers to a participant other than the recipient of the message.

If the **GroupId** field is not zero, the recipient SHOULD use this information to identify the group to which the user belongs. <19>

If the receiver wants to use the Participant list facilities of this protocol, it SHOULD process the information according to section 3.1.5.3.

## 3.2.5.2.2 Processing a Participant-Removed PDU

The receiver of the <u>Participant-Removed PDU (OD PARTICIPANT REMOVED)</u> (section 2.2.4.2) MUST first validate the common header for consistency (section 3.1.5.1). If the **PDU** size is not long enough to contain all the fields in the message, the connection SHOULD be terminated. <20>

If the receiver wants to use the Participant list facilities of this protocol, it SHOULD process the window removal information according to the windows implementation described in section 3.1.5.3.

The **participant** MAY check the **DiscType** and **DiscCode** fields to determine if the participant was disconnected as a result of an error.<21>

## 3.2.5.2.3 Processing the Change Participant Control Level Response PDU

The receiver of the <u>Change Participant Control Level Response PDU</u> (<u>OD PARTICIPANT CTRL CHANGE RESPONSE</u>) (<u>section 2.2.4.4</u>) MUST first validate the common header for consistency (section <u>3.1.5.1</u>). If the PDU size is not long enough to contain all the fields in the message, the connection SHOULD be terminated.<a href="example:22"><22</a>>

After validating the common header, the receiver SHOULD verify that the **ParticipantId** field is valid.

The **participant** SHOULD check the **ReasonCode** field to determine why the change participant control level request was accepted or rejected.

## 3.2.5.3 Graphics Stream Control

## 3.2.5.3.1 Processing a Graphics Stream-Paused PDU

The receiver of the <u>Graphics Stream-Paused PDU (OD GRAPHICS STREAM PAUSED)</u> (section 2.2.5.1) MUST verify the common header for consistency (section 3.1.5.1). If the **PDU** size is not long enough to contain all the fields in the message, the connection SHOULD be terminated. <23>

Receipt of this PDU indicates that the **sharing manager** has suspended the graphic stream (as specified in section 1.3.1.3). The PDU is stateless and has no sequencing rules.

## 3.2.5.3.2 Processing a Graphics Stream-Resumed PDU

The receiver of the <u>Graphics Stream-Resumed PDU</u> (<u>OD GRAPHICS STREAM RESUMED</u>) (<u>section 2.2.5.2</u>) MUST first validate the common header for consistency (section <u>3.1.5.1</u>). If the **PDU** size is not long enough to contain all the fields in the message, the connection SHOULD be terminated.<24>

Receipt of this PDU indicates that the graphic stream is no longer paused (section 1.3.1.3). The PDU is stateless and has no sequencing rules.

#### 3.2.6 Timer Events

None.

#### 3.2.7 Other Local Events

None.

## 3.3 Sharing Manager Details

#### 3.3.1 Abstract Data Model

Refer to the common details abstract data model in section 3.1.1.

#### **3.3.2 Timers**

None.

#### 3.3.3 Initialization

Before messages can be sent, the static virtual channel MUST be established by using the parameters specified in section 2.1.

## 3.3.4 Higher-Layer Triggered Events

None.

#### 3.3.5 Message Processing Events and Sequencing Rules

#### 3.3.5.1 Application and Window Filtering

## 3.3.5.1.1 Processing the Show Window PDU

The receiver of the <u>Show Window PDU (OD WND SHOW)</u> (section 2.2.3.6) MUST verify the common header for consistency (section 3.1.5.1). If the **PDU** size is not long enough to contain all the fields in the message, the connection SHOULD be terminated. <25>

The **WndId** field in the PDU MUST specify the window that the **participant** wants to view. The **sharing manager** SHOULD <26> validate the **WndId** field against the existing windows and SHOULD <27> verify that the participant is entitled to make that request before granting it.

#### 3.3.5.2 Participant Management

## 3.3.5.2.1 Processing a Participant-Created PDU

See section <u>3.2.5.2.1</u>.<28>

#### 3.3.5.2.2 Processing a Participant-Removed PDU

See section 3.2.5.2.2.<29>

## 3.3.5.2.3 Processing the Change Participant Control Level PDU

The receiver of the <u>Change Participant Control Level PDU</u> (<u>OD\_PARTICIPANT\_CTRL\_CHANGE</u>) (<u>section 2.2.4.3</u>) MUST first validate the common header for consistency (section <u>3.1.5.1</u>). If the **PDU** size is not long enough to contain all the fields in the message, the connection SHOULD be terminated.<a href="mailto:square">30></a>

After validating the common header, the receiver SHOULD apply the permissions requested in the **Flags** field to the participant specified in the **ParticipantId** field, and SHOULD verify that the participant is entitled to the requested permissions before granting the request.

Upon granting the request, the recipient SHOULD notify participants by sending a <u>Participant-Created</u> PDU (OD PARTICIPANT CREATED) (section 2.2.4.1) reflecting the new permission granted.

#### 3.3.6 Timer Events

None.

#### 3.3.7 Other Local Events

None.

## 4 Protocol Examples

The following sections describe several operations that are used in common scenarios to illustrate the function of the Remote Desktop Protocol: Multiparty Virtual Channel Extension.

#### 4.1 Sharing Manager-Generated PDUs

#### 4.1.1 Filter-Updated PDU 1

The following is a network capture of the <u>Filter-Updated PDU</u> (OD FILTER STATE UPDATED) (section 2.2.3.1).

```
OD_FILTER_STATE_UPDATED
00000000 01 00 05 00 00 .....
01 00 -> OD_FILTER_STATE_UPDATED: ORDER_HDR : Type = 01
05 00 -> OD_FILTER_STATE_UPDATED: ORDER_HDR : Length = 05
00 -> OD_FILTER_STATE_UPDATED: Flags = 0
```

#### 4.1.2 Participant-Created PDU

The following are network captures of the <u>Participant-Created PDU</u> (OD PARTICIPANT CREATED) (section 2.2.4.1).

This is the PDU sent to the participant that is being added. The IS\_PARTICIPANT flag is set.

```
OD_PARTICIPANT_CREATED

00000000 08 00 24 00 00 00 00 00 00 00 00 04 00 0A 00
..$.............

00000010 54 00 45 00 53 00 54 00 55 00 53 00 45 00 52 00
T.E.S.T.U.S.E.R.

00000020 30 00 32 00 0.2.

08 00 -> OD_PARTICIPANT_CREATED: ORDER_HDR: Type
24 00 -> OD_PARTICIPANT_CREATED: ORDER_HDR: Length
00 00 00 00 -> OD_PARTICIPANT_CREATED: ParticipantId = 0
00 00 00 00 -> OD_PARTICIPANT_CREATED: GroupId = 0
04 00 -> OD_PARTICIPANT_CREATED: Flags = IS_PARTICIPANT
0A 00 -> OD_PARTICIPANT_CREATED: UNICODE STRING: cchString = 10
54 00 45 00 53 00 54 00 55 00 53 00 45 00 52 00 30 00 32 00
-> OD_PARTICIPANT_CREATED: UNICODE STRING: String "TESTUSER02"
```

This network capture shows the PDU sent to notify other participants of the new participant. It has the IS\_PARTICIPANT flag set to 0.

```
-> OD PARTICIPANT CREATED: UNICODE STRING: String "TESTUSER02"
```

This network capture shows the PDU sent to notify a participant of a change to its current **control level**. Note that the flag indicates permission to view only.

#### 4.1.3 Participant-Removed PDU

The following is a network capture of the <u>Participant-Removed PDU</u> (<u>OD PARTICIPANT REMOVED</u>) (<u>section 2.2.4.2</u>). This **PDU** is sent to all participants to notify them that a participant has been removed.

## 4.1.4 Filter-Updated PDU 2

The following are network captures of the <u>Filter-Updated PDU</u> (<u>OD FILTER STATE UPDATED</u>) (<u>section 2.2.3.1</u>). This **PDU** is sent to notify participants of the filter's current status.

```
OD_FILTER_STATE_UPDATED
00000000 01 00 05 00 01 ....
01 00 -> OD_FILTER_STATE_UPDATED: ORDER_HDR : Type = 01
         (OD_FILTER_STATE_UPDATED)
05 00 -> OD_FILTER_STATE_UPDATED: ORDER_HDR : Length = 05
01 -> OD_FILTER_STATE_UPDATED: Flags = FILTER_ENABLED
```

This network capture shows the PDU sent with FILTER\_ENABLED set to 0.

```
OD_FILTER_STATE_UPDATED

00000000 01 00 05 00 00 .....

01 00 -> OD_FILTER_STATE_UPDATED: ORDER_HDR : Type = 01
          (OD_FILTER_STATE_UPDATED)

05 00 -> OD_FILTER_STATE_UPDATED: ORDER_HDR : Length = 05

00 -> OD_FILTER_STATE_UPDATED: Flags = 0
```

#### 4.1.5 Application-Created PDU

The following is a network capture of the <u>Application-Created PDU</u> (<u>OD APP CREATED</u>) (section 2.2.3.2). This PDU is sent to notify participants that an application has been created.

#### 4.1.6 Application-Removed PDU

The following is a network capture of the <u>Application-Removed PDU</u> (<u>OD APP REMOVED</u>) (<u>section 2.2.3.3</u>). This PDU is sent to notify participants that an application has been removed.

```
OD_APP_REMOVED
00000000 02 00 08 00 90 0C 00 00 ......
02 00 -> OD APP REMOVED: ORDER HDR : Type = 02 (OD APP REMOVED)
08 00 -> OD_APP_REMOVED: ORDER_HDR : Length = 08
90 0C 00 00 -> OD APP REMOVED: AppId = 3216
```

## 4.1.7 Window-Created PDU

The following is a wire capture of the <u>Window-Created PDU (OD WND CREATED) (section 2.2.3.4)</u>. This PDU is sent to notify participants that a window has been created.

#### 4.1.8 Window-Removed PDU

The following is a wire capture of the <u>Window-Removed PDU (OD\_WND\_REMOVED)</u> (section 2.2.3.5). This PDU is sent to notify participants that a window has been removed.

```
OD_WND_REMOVED
00000000 04 00 08 00 96 03 1C 00 ......
04 00 -> OD WND REMOVED: ORDER HDR : Type = 04 (OD WND REMOVED)
08 00 -> OD_WND_REMOVED: ORDER_HDR : Length = 08
96 03 1C 00 -> OD WND REMOVED: Wndld = 1835926
```

## 4.1.9 Request Control Level Change Response PDU

The following is a network capture of the <u>Change Participant Control Level Response PDU</u>
<u>(OD PARTICIPANT CTRL CHANGE RESPONSE)</u> (section 2.2.4.4). This PDU is sent in response to a Change Participant Control Level PDU (OD PARTICIPANT CTRL CHANGE) (section 2.2.4.3).

```
OD_PARTICIPANT_CTRL_CHANGE_RESPONSE

00000000 0D 00 0E 00 03 00 00 00 01 00 00 00 00

OD_PARTICIPANT_CTRL_CHANGE_RESPONSE

OD 00 -> OD_PARTICIPANT_CTRL_CHANGE_RESPONSE: ORDER HDR : Type = 0D

(OD_PARTICIPANT_CTRL_CHANGE_RESPONSE)

OE 00 -> OD_PARTICIPANT_CTRL_CHANGE_RESPONSE: ORDER_HDR : Length = 14

03 00 -> OD_PARTICIPANT_CTRL_CHANGE_RESPONSE: Flags = REQUEST_VIEW

and REQUEST_INTERACT

00 00 00 01 -> OD_PARTICIPANT_CTRL_CHANGE_RESPONSE: ParticipantId = 1

00 00 00 00 -> OD_PARTICIPANT_CTRL_CHANGE_RESPONSE: ParticipantId = 1
```

## 4.1.10 Window Region Update PDU

The following is a network capture of the <u>Window Region Update PDU (OD WND REGION UPDATE)</u> (<u>section 2.2.3.7</u>). This PDU is sent to notify **participants** that an application-window rectangle has changed.

## 4.2 Participant-Generated PDUs

## 4.2.1 Request Control Level Change PDU

The following is a network capture of the <u>Change Participant Control Level PDU</u>
<u>(OD PARTICIPANT CTRL CHANGE)</u> (section 2.2.4.3). The **participant** is requesting permission to view and interact with the applications.

```
OD PARTICIPANT CTRL CHANGE

00000000 09 00 0A 00 03 00 00 00 00

OD_PARTICIPANT_CTRL_CHANGE

09 00 -> OD_PARTICIPANT_CTRL_CHANGE: ORDER_HDR : Type = 09

(OD PARTICIPANT CTRL CHANGE)

0A 00 -> OD_PARTICIPANT_CTRL_CHANGE: ORDER_HDR : Length = 10

03 00 -> OD_PARTICIPANT_CTRL_CHANGE: Flags = REQUEST_VIEW

and REQUEST_INTERACT

00 00 00 00 00 -> OD_PARTICIPANT_CTRL_CHANGE: ParticipantId = 0
```

## 4.2.2 Request Show Window PDU

The following is a wire capture of the Show Window PDU (OD WND SHOW) (section 2.2.3.6).

```
OD WND SHOW
00000000 06 00 08 00 96 03 1C 00 ......
06 00 -> OD_WND_SHOW: ORDER_HDR : Type = 06 (OD_WND_SHOW)
08 00 -> OD_WND_SHOW: ORDER_HDR : Length = 08
96 03 1C 00 -> OD WND SHOW: Wndld = 1835926
```

# **5** Security

The following sections specify security considerations for implementers of the Remote Desktop Protocol: Multiparty Virtual Channel Extension.

## **5.1** Security Considerations for Implementers

There are no security considerations for protocol messages as all static virtual channel traffic is encrypted, as specified in [MS-RDPBCGR].

## **5.2 Index of Security Parameters**

None.

## 6 Appendix A: Product Behavior

The information in this specification is applicable to the following Microsoft products or supplemental software. References to product versions include released service packs.

- Windows Vista operating system
- Windows Server 2008 operating system
- Windows 7 operating system
- Windows Server 2008 R2 operating system
- Windows 8 operating system
- Windows Server 2012 operating system
- Windows 8.1 operating system
- Windows Server 2012 R2 operating system
- Windows 10 operating system
- Windows Server 2016 operating system

Exceptions, if any, are noted below. If a service pack or Quick Fix Engineering (QFE) number appears with the product version, behavior changed in that service pack or QFE. The new behavior also applies to subsequent service packs of the product unless otherwise specified. If a product edition appears with the product version, behavior is different in that product edition.

Unless otherwise specified, any statement of optional behavior in this specification that is prescribed using the terms "SHOULD" or "SHOULD NOT" implies product behavior in accordance with the SHOULD or SHOULD NOT prescription. Unless otherwise specified, the term "MAY" implies that the product does not follow the prescription.

- <1> Section 2.2.3.2: Windows sets the application identifier to the application's system process ID.
- <2> Section 2.2.3.2: In the Windows implementation, the process name is used as the name for an application.
- <3> Section 2.2.3.4: In the Windows implementation, the window handle value, which uniquely identifies a window within the Windows operating system, is used as the **WndId**.
- <4> Section 2.2.3.4: In the Windows implementation, the window title is used as the window name.
- <5> Section 2.2.3.7: In Windows implementations, the sharing manager does not send the Window Region Update PDU (OD WND REGION UPDATE).
- <7> Section 3.1.5.1: In Windows implementations, **PDUs** that have an unknown type in the order header are ignored by the receivers.
- <8> Section 3.1.5.1: Windows implementations disconnect the client whenever the header length field is not consistent with the length required for a particular message or with the length of the buffer received from the lower-layer protocol.
- <9> Section 3.2.5.1.1: In Windows implementations, if more data is received for a message than the receiver can parse, the receiver parses only the portion of the data that it is able to parse and ignores the rest. For every type of message, the size of the received data is verified to make sure that the

message is large enough to contain all the fields for that particular message. If this is not the case, the connection is terminated.

- <10> Section 3.2.5.1.1: In Windows implementations, the Name field is optional. If the Name field is not sent then the connection is not terminated.
- <11> Section 3.2.5.1.2: In Windows implementations, if more data is received for a message than the receiver can parse, the receiver parses only the portion of the data that it is able to parse and ignores the rest. For every type of message, the size of the received data is verified to make sure that the message is large enough to contain all the fields for that particular message. If this is not the case, the connection is terminated.
- <12> Section 3.2.5.1.3: In Windows implementation, if more data is received for a message than the receiver can parse, the receiver parses only the portion of the data that it is able to parse and ignores the rest. For every type of message, the size of the received data is verified to make sure that the message is large enough to contain all the fields for that particular message. If this is not the case, the connection is terminated.
- <13> Section 3.2.5.1.3: In Windows implementations, all the window and application data stored by the receiver is removed when a <u>Filter-Updated PDU</u> is received, as the **sharing manager** is about to send an updated list.
- <14> Section 3.2.5.1.4: In Windows implementations, if more data is received for a message than the receiver can parse, the receiver parses only the portion of the data that it is able to parse and ignores the rest. For every type of message, the size of the received data is verified to make sure that the message is large enough to contain all the fields for that particular message. If this is not the case, the connection is terminated.
- <15> Section 3.2.5.1.5: In Windows implementations, if more data is received for a message than the receiver can parse, the receiver parses only the portion of the data that it is able to parse and ignores the rest. For every type of message, the size of the received data is verified to make sure that the message is big enough to contain all the fields for that particular message. If this is not the case, the connection is terminated.
- <16> Section 3.2.5.1.6: In Windows implementations, if more data is received for a message than the receiver can parse, the receiver parses only the portion of the data that it is able to parse and ignores the rest. For every type of message, the size of the received data is verified to make sure that the message is large enough to contain all the fields for that particular message. If this is not the case, the connection is terminated.
- <17> Section 3.2.5.2.1: In Windows implementations, if more data is received for a message than the receiver can parse, the receiver parses only the portion of the data that it is able to parse and ignores the rest. For every type of message, the size of the received data is verified to make sure that the message is large enough to contain all the fields for that particular message. If this is not the case, the connection is terminated.
- <18> Section 3.2.5.2.1: When a client is connected and authenticated, the server tries to inform the client which participant in the list corresponds to the client itself. This communication is done by sending a Participant-Created PDU to only that client but with the IS\_PARTICIPANT set to 1. The client verifies the presence of the flag and remembers the ParticipantId as corresponding to itself.
- <19> Section 3.2.5.2.1: In Windows implementations, the **GroupId** field is not interpreted by the participant.
- <20> Section 3.2.5.2.2: In Windows implementations, if more data is received for a message than the receiver can parse, the receiver parses only the portion of the data that it is able to parse and ignores the rest. For every type of message, the size of the received data is verified to make sure that the message is large enough to contain all the fields for that particular message. If this is not the case, the connection is terminated.

- <21> Section 3.2.5.2.2: Windows does not parse the **DiscType** and **DiscCode** fields.
- <22> Section 3.2.5.2.3: In Windows implementations, if more data is received for a message than the receiver can parse, the receiver parses only the portion of the data that it is able to parse and ignores the rest. For every type of message, the size of the received data is verified to make sure that the message is large enough to contain all the fields for that particular message. If this is not the case, the connection is terminated.
- <23> Section 3.2.5.3.1: In Windows implementations, if more data is received for a message than the receiver can parse, the receiver parses only the portion of the data the receiver knows how to parse and ignores the rest. For every type of message, the size of the received data is verified to make sure that the message is large enough to contain all the fields for that particular message. If this is not the case, the connection is terminated.
- <24> Section 3.2.5.3.2: In Windows implementations, if more data is received for a message than the receiver can parse, the receiver parses only the portion of the data that it is able to parse and ignores the rest. For every type of message, the size of the received data is verified to make sure that the message is large enough to contain all the fields for that particular message. If this is not the case, the connection is terminated.
- <25> Section 3.3.5.1.1: In Windows implementations, if more data is received for a message than the receiver can parse, the receiver parses only the portion of the data that it is able to parse and ignores the rest. For every type of message, the size of the received data is verified to make sure that the message is large enough to contain all the fields for that particular message. If this is not the case, the connection is terminated.
- <26> Section 3.3.5.1.1: In Windows implementations, the server keeps all the windows of interest in a list. When the client requests that a window be displayed, the server checks if the window is in the list. If the window is in the list, the server attempts to show the window. Otherwise, the message is ignored.
- <27> Section 3.3.5.1.1: In Windows implementations, the server verifies that the client sending the message has the right to interact with the desktop before showing the window. If the client does not have the right to interact with the desktop, the message is ignored.
- <28> Section 3.3.5.2.1: In Windows implementations, a Participant-Created PDU (OD\_PARTICIPANT\_CREATED) is not sent by the participant.
- <29> Section 3.3.5.2.2: In Windows implementations, a Participant-Removed PDU (OD\_PARTICIPANT\_REMOVED) is neither sent by the participant nor interpreted by the sharing manager.
- <30> Section 3.3.5.2.3: In Windows implementation, if more data is received for a message than the receiver can parse, the receiver parses only the portion of the data that it is able to parse and ignores the rest. For every type of message, the size of the received data is verified to make sure that the message is large enough to contain all the fields for that particular message. If this is not the case, the connection is terminated.

Also in Windows implementations, a value of ALLOW\_CONTROL\_REQUEST in the **Flags** field is not sent by the participant and not interpreted by the sharing manager.

# 7 Change Tracking

No table of changes is available. The document is either new or has had no changes since its last release.

# 8 Index

A	Graphics stream control (section 1.3.1.3 8, section 2.2.5 19, section 3.2.5.3 26)
Abstract data model	Graphics stream-paused PDU 26
Participant (section 3.1.1 21, section 3.2.1 23)	Graphics stream-resumed PDU 26
Sharing Manager (section 3.1.1 21, section 3.3.1	н
26)	п
Applicability 8 Application filter	Higher-layer triggered events
Participant 24	Participant (section 3.1.4 22, section 3.2.4 24)
Sharing Manager 27	Sharing Manager (section 3.1.4 22, section 3.3.4
Application ID processing 23	27)
Application-created PDU 24	<del>-</del> . ,
Application-created PDU example 30	I
Application-removed PDU 24	
Application-removed PDU example 30	<u>Implementer - security considerations</u> 33
Applications - filtering (section 1.3.1.1 7, section	Index of security parameters 33
<u>2.2.3</u> 11)	<u>Informative references</u> 7
	Initialization
C	Participant ( <u>section 3.1.3</u> 22, <u>section 3.2.3</u> 24)
Completition of the Completion Co	Sharing Manager ( <u>section 3.1.3</u> 22, <u>section 3.3.3</u>
Change participant central level PDU 27	26)
<u>Change participant control-level PDU</u> 27 <u>Change tracking 37</u>	Introduction 6
Common Order Header (ORDER HDR) message 10	L
Common PDU header - processing 22	-
	Local events
D	Participant (section 3.1.7 23, section 3.2.7 26)
	Sharing Manager (section 3.1.7 23, section 3.3.7
Data model - abstract	27)
Participant (section 3.1.1 21, section 3.2.1 23)	
Sharing Manager ( <u>section 3.1.1</u> 21, <u>section 3.3.1</u>	M
761	
26)	
,	Message processing
<b>E</b>	Participant (section 3.1.5 22, section 3.2.5 24)
E	Participant (section 3.1.5 22, section 3.2.5 24) Sharing Manager (section 3.1.5 22, section 3.3.5
<b>E</b> Examples	Participant (section 3.1.5 22, section 3.2.5 24) Sharing Manager (section 3.1.5 22, section 3.3.5 27)
Examples  application-created PDU example 30	Participant (section 3.1.5 22, section 3.2.5 24) Sharing Manager (section 3.1.5 22, section 3.3.5 27) Messages
Examples  application-created PDU example 30 application-removed PDU example 30	Participant (section 3.1.5 22, section 3.2.5 24) Sharing Manager (section 3.1.5 22, section 3.3.5 27) Messages Common Order Header (ORDER_HDR) 10
Examples  application-created PDU example 30 application-removed PDU example 30 filter-updated PDU example (section 4.1.1 28, section 4.1.4 29)	Participant (section 3.1.5 22, section 3.2.5 24) Sharing Manager (section 3.1.5 22, section 3.3.5 27) Messages Common Order Header (ORDER_HDR) 10 filtering applications and windows (section 1.3.1.1 7, section 2.2.3 11)
Examples  application-created PDU example 30  application-removed PDU example 30  filter-updated PDU example (section 4.1.1 28, section 4.1.4 29)  overview 28	Participant (section 3.1.5 22, section 3.2.5 24) Sharing Manager (section 3.1.5 22, section 3.3.5 27) Messages Common Order Header (ORDER HDR) 10 filtering applications and windows (section 1.3.1.1 7, section 2.2.3 11) graphics streams (section 1.3.1.3 8, section 2.2.5
Examples  application-created PDU example 30 application-removed PDU example 30 filter-updated PDU example (section 4.1.1 28, section 4.1.4 29) overview 28 participant-created PDU example 28	Participant (section 3.1.5 22, section 3.2.5 24) Sharing Manager (section 3.1.5 22, section 3.3.5 27) Messages Common Order Header (ORDER HDR) 10 filtering applications and windows (section 1.3.1.1 7, section 2.2.3 11) graphics streams (section 1.3.1.3 8, section 2.2.5 19)
Examples  application-created PDU example 30 application-removed PDU example 30 filter-updated PDU example (section 4.1.1 28, section 4.1.4 29) overview 28 participant-created PDU example 28 participant-generated PDUs example 32	Participant (section 3.1.5 22, section 3.2.5 24) Sharing Manager (section 3.1.5 22, section 3.3.5 27) Messages Common Order Header (ORDER_HDR) 10 filtering applications and windows (section 1.3.1.1 7, section 2.2.3 11) graphics streams (section 1.3.1.3 8, section 2.2.5 19) overview 10
Examples application-created PDU example 30 application-removed PDU example 30 filter-updated PDU example (section 4.1.1 28, section 4.1.4 29) overview 28 participant-created PDU example 28 participant-generated PDUs example 32 participant-removed PDU example 29	Participant (section 3.1.5 22, section 3.2.5 24) Sharing Manager (section 3.1.5 22, section 3.3.5 27) Messages Common Order Header (ORDER HDR) 10 filtering applications and windows (section 1.3.1.1 7, section 2.2.3 11) graphics streams (section 1.3.1.3 8, section 2.2.5 19) overview 10 participant management (section 1.3.1.2 7, section
Examples application-created PDU example 30 application-removed PDU example 30 filter-updated PDU example (section 4.1.1 28, section 4.1.4 29) overview 28 participant-created PDU example 28 participant-generated PDUs example 32 participant-removed PDU example 29 request control-level change PDU example 32	Participant (section 3.1.5 22, section 3.2.5 24) Sharing Manager (section 3.1.5 22, section 3.3.5 27) Messages Common Order Header (ORDER_HDR) 10 filtering applications and windows (section 1.3.1.1 7, section 2.2.3 11) graphics streams (section 1.3.1.3 8, section 2.2.5 19) overview 10 participant management (section 1.3.1.2 7, section 2.2.4 15)
Examples application-created PDU example 30 application-removed PDU example 30 filter-updated PDU example (section 4.1.1 28, section 4.1.4 29) overview 28 participant-created PDU example 28 participant-generated PDUs example 32 participant-removed PDU example 29 request control-level change PDU example 32 request show-window PDU example 32	Participant (section 3.1.5 22, section 3.2.5 24) Sharing Manager (section 3.1.5 22, section 3.3.5 27) Messages Common Order Header (ORDER_HDR) 10 filtering applications and windows (section 1.3.1.1 7, section 2.2.3 11) graphics streams (section 1.3.1.3 8, section 2.2.5 19) overview 10 participant management (section 1.3.1.2 7, section 2.2.4 15) syntax 10
Examples application-created PDU example 30 application-removed PDU example 30 filter-updated PDU example (section 4.1.1 28, section 4.1.4 29) overview 28 participant-created PDU example 28 participant-generated PDUs example 32 participant-removed PDU example 29 request control-level change PDU example 32 request show-window PDU example 32 sharing manager-generated PDUs example 28	Participant (section 3.1.5 22, section 3.2.5 24) Sharing Manager (section 3.1.5 22, section 3.3.5 27) Messages Common Order Header (ORDER_HDR) 10 filtering applications and windows (section 1.3.1.1 7, section 2.2.3 11) graphics streams (section 1.3.1.3 8, section 2.2.5 19) overview 10 participant management (section 1.3.1.2 7, section 2.2.4 15) syntax 10 transport 10
Examples application-created PDU example 30 application-removed PDU example 30 filter-updated PDU example (section 4.1.1 28, section 4.1.4 29) overview 28 participant-created PDU example 28 participant-generated PDUs example 32 participant-removed PDU example 29 request control-level change PDU example 32 request show-window PDU example 32 sharing manager-generated PDUs example 28 window-created PDU example 30	Participant (section 3.1.5 22, section 3.2.5 24) Sharing Manager (section 3.1.5 22, section 3.3.5 27) Messages Common Order Header (ORDER_HDR) 10 filtering applications and windows (section 1.3.1.1 7, section 2.2.3 11) graphics streams (section 1.3.1.3 8, section 2.2.5 19) overview 10 participant management (section 1.3.1.2 7, section 2.2.4 15) syntax 10
Examples application-created PDU example 30 application-removed PDU example 30 filter-updated PDU example (section 4.1.1 28, section 4.1.4 29) overview 28 participant-created PDU example 28 participant-generated PDUs example 32 participant-removed PDU example 29 request control-level change PDU example 32 request show-window PDU example 32 sharing manager-generated PDUs example 28	Participant (section 3.1.5 22, section 3.2.5 24) Sharing Manager (section 3.1.5 22, section 3.3.5 27) Messages Common Order Header (ORDER_HDR) 10 filtering applications and windows (section 1.3.1.1 7, section 2.2.3 11) graphics streams (section 1.3.1.3 8, section 2.2.5 19) overview 10 participant management (section 1.3.1.2 7, section 2.2.4 15) syntax 10 transport 10
Examples application-created PDU example 30 application-removed PDU example 30 filter-updated PDU example (section 4.1.1 28, section 4.1.4 29) overview 28 participant-created PDU example 28 participant-generated PDUs example 32 participant-removed PDU example 29 request control-level change PDU example 32 request show-window PDU example 32 sharing manager-generated PDUs example 28 window-created PDU example 30	Participant (section 3.1.5 22, section 3.2.5 24) Sharing Manager (section 3.1.5 22, section 3.3.5 27) Messages Common Order Header (ORDER_HDR) 10 filtering applications and windows (section 1.3.1.1 7, section 2.2.3 11) graphics streams (section 1.3.1.3 8, section 2.2.5 19) overview 10 participant management (section 1.3.1.2 7, section 2.2.4 15) syntax 10 transport 10 Unicode String (UNICODE_STRING) 11
Examples  application-created PDU example 30 application-removed PDU example 30 filter-updated PDU example (section 4.1.1 28, section 4.1.4 29) overview 28 participant-created PDU example 28 participant-generated PDUs example 32 participant-removed PDU example 29 request control-level change PDU example 32 request show-window PDU example 32 sharing manager-generated PDUs example 28 window-created PDU example 30 window-removed PDU example 30 window-removed PDU example 31	Participant (section 3.1.5 22, section 3.2.5 24) Sharing Manager (section 3.1.5 22, section 3.3.5 27) Messages Common Order Header (ORDER_HDR) 10 filtering applications and windows (section 1.3.1.1 7, section 2.2.3 11) graphics streams (section 1.3.1.3 8, section 2.2.5 19) overview 10 participant management (section 1.3.1.2 7, section 2.2.4 15) syntax 10 transport 10 Unicode String (UNICODE_STRING) 11
Examples  application-created PDU example 30 application-removed PDU example 30 filter-updated PDU example (section 4.1.1 28, section 4.1.4 29) overview 28 participant-created PDU example 28 participant-generated PDUs example 32 participant-removed PDU example 29 request control-level change PDU example 32 request show-window PDU example 32 sharing manager-generated PDUs example 32 sharing manager-generated PDUs example 28 window-created PDU example 30 window-removed PDU example 31  F Fields - vendor-extensible 8	Participant (section 3.1.5 22, section 3.2.5 24) Sharing Manager (section 3.1.5 22, section 3.3.5 27)  Messages  Common Order Header (ORDER HDR) 10 filtering applications and windows (section 1.3.1.1 7, section 2.2.3 11) graphics streams (section 1.3.1.3 8, section 2.2.5 19) overview 10 participant management (section 1.3.1.2 7, section 2.2.4 15) syntax 10 transport 10 Unicode String (UNICODE STRING) 11  N  Normative references 7
Examples  application-created PDU example 30 application-removed PDU example 30 filter-updated PDU example (section 4.1.1 28, section 4.1.4 29) overview 28 participant-created PDU example 28 participant-qenerated PDUs example 32 participant-removed PDU example 29 request control-level change PDU example 32 request show-window PDU example 32 sharing manager-generated PDUs example 32 sharing manager-generated PDUs example 28 window-created PDU example 30 window-removed PDU example 31  F  Fields - vendor-extensible 8 Filtering (section 1.3.1.1 7, section 2.2.3 11)	Participant (section 3.1.5 22, section 3.2.5 24) Sharing Manager (section 3.1.5 22, section 3.3.5 27)  Messages  Common Order Header (ORDER HDR) 10 filtering applications and windows (section 1.3.1.1 7, section 2.2.3 11) graphics streams (section 1.3.1.3 8, section 2.2.5 19) overview 10 participant management (section 1.3.1.2 7, section 2.2.4 15) syntax 10 transport 10 Unicode String (UNICODE STRING) 11
Examples  application-created PDU example 30 application-removed PDU example 30 filter-updated PDU example (section 4.1.1 28, section 4.1.4 29) overview 28 participant-created PDU example 28 participant-generated PDUs example 32 participant-removed PDU example 29 request control-level change PDU example 32 request show-window PDU example 32 sharing manager-generated PDUs example 28 window-created PDU example 30 window-removed PDU example 31  F  Fields - vendor-extensible 8 Filtering (section 1.3.1.1 7, section 2.2.3 11) Filter-updated PDU	Participant (section 3.1.5 22, section 3.2.5 24) Sharing Manager (section 3.1.5 22, section 3.3.5 27)  Messages  Common Order Header (ORDER HDR) 10 filtering applications and windows (section 1.3.1.1 7, section 2.2.3 11) graphics streams (section 1.3.1.3 8, section 2.2.5 19) overview 10 participant management (section 1.3.1.2 7, section 2.2.4 15) syntax 10 transport 10 Unicode String (UNICODE STRING) 11  N  Normative references 7
Examples  application-created PDU example 30 application-removed PDU example 30 filter-updated PDU example (section 4.1.1 28, section 4.1.4 29) overview 28 participant-created PDU example 28 participant-generated PDUs example 32 participant-removed PDU example 39 request control-level change PDU example 32 request show-window PDU example 32 sharing manager-generated PDUs example 28 window-created PDU example 30 window-removed PDU example 31  Fields - vendor-extensible 8 Filtering (section 1.3.1.1 7, section 2.2.3 11) Filter-updated PDU example (section 4.1.1 28, section 4.1.4 29)	Participant (section 3.1.5 22, section 3.2.5 24) Sharing Manager (section 3.1.5 22, section 3.3.5 27)  Messages  Common Order Header (ORDER HDR) 10 filtering applications and windows (section 1.3.1.1 7, section 2.2.3 11) graphics streams (section 1.3.1.3 8, section 2.2.5 19)  overview 10 participant management (section 1.3.1.2 7, section 2.2.4 15) syntax 10 transport 10 Unicode String (UNICODE STRING) 11  N  Normative references 7  O  OD APP CREATED packet 12
Examples  application-created PDU example 30 application-removed PDU example 30 filter-updated PDU example (section 4.1.1 28, section 4.1.4 29) overview 28 participant-created PDU example 28 participant-generated PDUs example 32 participant-removed PDU example 29 request control-level change PDU example 32 request show-window PDU example 32 sharing manager-generated PDUs example 28 window-created PDU example 30 window-removed PDU example 31  F  Fields - vendor-extensible 8 Filtering (section 1.3.1.1 7, section 2.2.3 11) Filter-updated PDU	Participant (section 3.1.5 22, section 3.2.5 24) Sharing Manager (section 3.1.5 22, section 3.3.5 27)  Messages  Common Order Header (ORDER HDR) 10 filtering applications and windows (section 1.3.1.1 7, section 2.2.3 11) graphics streams (section 1.3.1.3 8, section 2.2.5 19)  overview 10 participant management (section 1.3.1.2 7, section 2.2.4 15) syntax 10 transport 10 Unicode String (UNICODE STRING) 11  N  Normative references 7  O  OD APP CREATED packet 12 OD APP REMOVED packet 13
Examples  application-created PDU example 30 application-removed PDU example 30 filter-updated PDU example (section 4.1.1 28, section 4.1.4 29) overview 28 participant-created PDU example 28 participant-generated PDUs example 32 participant-removed PDU example 39 request control-level change PDU example 32 request show-window PDU example 32 sharing manager-generated PDUs example 28 window-created PDU example 30 window-removed PDU example 31  F  Fields - vendor-extensible 8 Filtering (section 1.3.1.1 7, section 2.2.3 11) Filter-updated PDU example (section 4.1.1 28, section 4.1.4 29) processing 24	Participant (section 3.1.5 22, section 3.2.5 24) Sharing Manager (section 3.1.5 22, section 3.3.5 27)  Messages  Common Order Header (ORDER HDR) 10 filtering applications and windows (section 1.3.1.1 7, section 2.2.3 11) graphics streams (section 1.3.1.3 8, section 2.2.5 19)  overview 10 participant management (section 1.3.1.2 7, section 2.2.4 15) syntax 10 transport 10 Unicode String (UNICODE STRING) 11  N  Normative references 7  O  OD APP CREATED packet 12 OD APP REMOVED packet 13 OD FILTER STATE UPDATED packet 11
Examples  application-created PDU example 30 application-removed PDU example 30 filter-updated PDU example (section 4.1.1 28, section 4.1.4 29) overview 28 participant-created PDU example 28 participant-generated PDUs example 32 participant-removed PDU example 39 request control-level change PDU example 32 request show-window PDU example 32 sharing manager-generated PDUs example 28 window-created PDU example 30 window-removed PDU example 31  Fields - vendor-extensible 8 Filtering (section 1.3.1.1 7, section 2.2.3 11) Filter-updated PDU example (section 4.1.1 28, section 4.1.4 29)	Participant (section 3.1.5 22, section 3.2.5 24) Sharing Manager (section 3.1.5 22, section 3.3.5 27)  Messages  Common Order Header (ORDER HDR) 10 filtering applications and windows (section 1.3.1.1 7, section 2.2.3 11) graphics streams (section 1.3.1.3 8, section 2.2.5 19)  overview 10 participant management (section 1.3.1.2 7, section 2.2.4 15) syntax 10 transport 10 Unicode String (UNICODE STRING) 11  N  Normative references 7  O  OD APP CREATED packet 12 OD APP REMOVED packet 13 OD FILTER STATE UPDATED packet 11 OD GRAPHICS STREAM PAUSED packet 19
Examples  application-created PDU example 30 application-removed PDU example 30 filter-updated PDU example (section 4.1.1 28, section 4.1.4 29) overview 28 participant-created PDU example 28 participant-generated PDUs example 32 participant-removed PDU example 29 request control-level change PDU example 32 request show-window PDU example 32 sharing manager-generated PDUs example 28 window-created PDU example 30 window-removed PDU example 31  Filtering (section 1.3.1.1 7, section 2.2.3 11) Filter-updated PDU example (section 4.1.1 28, section 4.1.4 29) processing 24	Participant (section 3.1.5 22, section 3.2.5 24) Sharing Manager (section 3.1.5 22, section 3.3.5 27)  Messages  Common Order Header (ORDER HDR) 10 filtering applications and windows (section 1.3.1.1 7, section 2.2.3 11) graphics streams (section 1.3.1.3 8, section 2.2.5 19)  overview 10 participant management (section 1.3.1.2 7, section 2.2.4 15) syntax 10 transport 10 Unicode String (UNICODE STRING) 11  N  Normative references 7  O  OD APP CREATED packet 12 OD APP REMOVED packet 13 OD FILTER STATE UPDATED packet 11 OD GRAPHICS STREAM PAUSED packet 19 OD GRAPHICS STREAM RESUMED packet 19
Examples  application-created PDU example 30 application-removed PDU example 30 filter-updated PDU example (section 4.1.1 28, section 4.1.4 29) overview 28 participant-created PDU example 28 participant-generated PDUs example 32 participant-removed PDU example 39 request control-level change PDU example 32 request show-window PDU example 32 sharing manager-generated PDUs example 28 window-created PDU example 30 window-removed PDU example 31  F  Fields - vendor-extensible 8 Filtering (section 1.3.1.1 7, section 2.2.3 11) Filter-updated PDU example (section 4.1.1 28, section 4.1.4 29) processing 24	Participant (section 3.1.5 22, section 3.2.5 24) Sharing Manager (section 3.1.5 22, section 3.3.5 27)  Messages  Common Order Header (ORDER HDR) 10 filtering applications and windows (section 1.3.1.1 7, section 2.2.3 11) graphics streams (section 1.3.1.3 8, section 2.2.5 19)  overview 10 participant management (section 1.3.1.2 7, section 2.2.4 15) syntax 10 transport 10 Unicode String (UNICODE STRING) 11  N  Normative references 7  O  OD APP CREATED packet 12 OD APP REMOVED packet 13 OD FILTER STATE UPDATED packet 11 OD GRAPHICS STREAM PAUSED packet 19

OD PARTICIPANT REMOVED packet 16	Sharing Manager ( <u>section 3.1</u> 20, <u>section 3.3</u> 26)
OD WND CREATED packet 13	abstract data model ( <u>section 3.1.1</u> 21, <u>section</u>
OD WND REMOVED packet 14	<u>3.3.1</u> 26)
OD WND SHOW packet 14	higher-layer triggered events (section 3.1.4 22,
ORDER_HDR packet (section 2.2.1 10, section	section 3.3.4 27)
3.1.5.1 22) Overview (synopsis) 7	initialization ( <u>section 3.1.3</u> 22, <u>section 3.3.3</u> 26) local events ( <u>section 3.1.7</u> 23, <u>section 3.3.7</u> 27)
P	message processing ( <u>section 3.1.5</u> 22, <u>section</u> 3.3.5 27)
	sequencing rules ( <u>section 3.1.5</u> 22, <u>section 3.3.5</u>
Parameters - security index 33	27)
Participant (section 3.1 20, section 3.2 23)	timer events ( <u>section 3.1.6</u> 23, <u>section 3.3.6</u> 27)
abstract data model (section 3.1.1 21, section	timers ( <u>section 3.1.2</u> 21, <u>section 3.3.2</u> 26)
,	Sharing manager-generated PDUs example 28
<u>3.2.1</u> 23)	Sharing manager-generated PDOS example 20
graphics stream control 26	Show window PDU 27
higher-layer triggered events ( <u>section 3.1.4</u> 22,	Standards assignments 9
section 3.2.4 24)	Syntax 10
initialization (section 3.1.3 22, section 3.2.3 24)	_ <del></del>
	Т
local events (section 3.1.7 23, section 3.2.7 26)	I
message processing ( <u>section 3.1.5</u> 22, <u>section</u>	
<u>3.2.5</u> 24)	Timer events
sequencing rules (section 3.1.5 22, section 3.2.5	Participant (section 3.1.6 23, section 3.2.6 26)
24)	Sharing Manager (section 3.1.6 23, section 3.3.6
	27)
timer events (section 3.1.6 23, section 3.2.6 26)	
timers ( <u>section 3.1.2</u> 21, <u>section 3.2.2</u> 24)	Timers
Participant ID processing 23	Participant (section 3.1.2 21, section 3.2.2 24)
Participant management ( <u>section 1.3.1.2</u> 7, <u>section</u>	Sharing Manager ( <u>section 3.1.2</u> 21, <u>section 3.3.2</u>
2.2.4 15)	26)
Participant 25	Tracking changes 37
Sharing Manager 27	Transport 10
Participant Management message 15	Triggered events - higher-layer
Participant-created PDU 25	Participant (section 3.1.4 22, section 3.2.4 24)
Participant-created PDU example 28	Sharing Manager ( <u>section 3.1.4</u> 22, <u>section 3.3.4</u>
Participant-generated PDUs example 32	27)
Participant-removed PDU 25	,
Participant-removed PDU example 29	U
	O .
PDU header - common processing 22	
PDUs	<u>Unicode String (UNICODE STRING) message</u> 11
<u>participant-generated PDUs example</u> 32	UNICODE STRING fields 23
sharing manager-generated PDUs example 28	UNICODE STRING packet 11
Preconditions 8	<u></u>
Prerequisites 8	V
Product behavior 34	V
Protocol Details	Vendor-extensible fields 8
<u>overview</u> 20	Versioning 8
	<del></del>
R	W
	VV
Deferences 6	
References 6	Window filtering
<u>informative</u> 7	Participant 24
normative 7	Sharing Manager 27
Relationship to other protocols 8	Window ID processing 23
Request control-level change PDU example 32	Window-created PDU 24
Request show-window PDU example 32	
Trequest show white the skullple se	Window-created PDU example 30
_	Window-removed PDU 25
S	Window-removed PDU example 31
	Windows - filtering (section 1.3.1.1 7, section 2.2.3
Security	11)
	± ± /
Implementer considerations 33	,
implementer considerations 33	,
overview 33	,
overview 33 parameter index 33	·
overview 33 parameter index 33 Sequencing rules	,
overview 33 parameter index 33 Sequencing rules	,
overview 33 parameter index 33 Sequencing rules Participant (section 3.1.5 22, section 3.2.5 24)	,
overview 33 parameter index 33 Sequencing rules	, and the second