[MS-OLEPS]: Object Linking and Embedding (OLE) Property Set Data Structures

Intellectual Property Rights Notice for Open Specifications Documentation

- **Technical Documentation.** Microsoft publishes Open Specifications documentation for protocols, file formats, languages, standards as well as overviews of the interaction among each of these technologies.
- **Copyrights.** This documentation is covered by Microsoft copyrights. Regardless of any other terms that are contained in the terms of use for the Microsoft website that hosts this documentation, you may make copies of it in order to develop implementations of the technologies described in the Open Specifications and may distribute portions of it in your implementations using these technologies or your documentation as necessary to properly document the implementation. You may also distribute in your implementation, with or without modification, any schema, IDL's, or code samples that are included in the documentation. This permission also applies to any documents that are referenced in the Open Specifications.
- No Trade Secrets. Microsoft does not claim any trade secret rights in this documentation.
- Patents. Microsoft has patents that may cover your implementations of the technologies described in the Open Specifications. Neither this notice nor Microsoft's delivery of the documentation grants any licenses under those or any other Microsoft patents. However, a given Open Specification may be covered by Microsoft Open Specification Promise or the Community Promise. If you would prefer a written license, or if the technologies described in the Open Specifications are not covered by the Open Specifications Promise or Community Promise, as applicable, patent licenses are available by contacting iplq@microsoft.com.
- Trademarks. The names of companies and products contained in this documentation may be covered by trademarks or similar intellectual property rights. This notice does not grant any licenses under those rights. For a list of Microsoft trademarks, visit www.microsoft.com/trademarks.
- **Fictitious Names.** The example companies, organizations, products, domain names, email addresses, logos, people, places, and events depicted in this documentation are fictitious. No association with any real company, organization, product, domain name, email address, logo, person, place, or event is intended or should be inferred.

Reservation of Rights. All other rights are reserved, and this notice does not grant any rights other than specifically described above, whether by implication, estoppel, or otherwise.

Tools. The Open Specifications do not require the use of Microsoft programming tools or programming environments in order for you to develop an implementation. If you have access to Microsoft programming tools and environments you are free to take advantage of them. Certain Open Specifications are intended for use in conjunction with publicly available standard specifications and network programming art, and assumes that the reader either is familiar with the aforementioned material or has immediate access to it.

Revision Summary

Date	Revision History	Revision Class	Comments
04/08/2008	0.1		Initial availability.
06/20/2008	0.1.1	Editorial	Revised and edited the technical content.
07/25/2008	0.1.2	Editorial	Revised and edited the technical content.
08/29/2008	0.1.3	Editorial	Revised and edited the technical content.
10/24/2008	0.1.4	Editorial	Revised and edited the technical content.
12/05/2008	0.2	Minor	Updated the technical content.
01/16/2009	0.2.1	Editorial	Revised and edited the technical content.
02/27/2009	0.2.2	Editorial	Revised and edited the technical content.
04/10/2009	0.2.3	Editorial	Revised and edited the technical content.
05/22/2009	0.2.4	Editorial	Revised and edited the technical content.
07/02/2009	1.0	Major	Updated and revised the technical content.
08/14/2009	1.0.1	Editorial	Revised and edited the technical content.
09/25/2009	1.1	Minor	Updated the technical content.
11/06/2009	1.1.1	Editorial	Revised and edited the technical content.
12/18/2009	2.0	Major	Updated and revised the technical content.
01/29/2010	3.0	Major	Updated and revised the technical content.
03/12/2010	3.0.1	Editorial	Revised and edited the technical content.
04/23/2010	3.0.2	Editorial	Revised and edited the technical content.
06/04/2010	3.0.3	Editorial	Revised and edited the technical content.
07/16/2010	3.0.3	No change	No changes to the meaning, language, or formatting of the technical content.
08/27/2010	3.0.3	No change	No changes to the meaning, language, or formatting of the technical content.
10/08/2010	3.0.3	No change	No changes to the meaning, language, or formatting of the technical content.
11/19/2010	3.0.3	No change	No changes to the meaning, language, or formatting of the technical content.
01/07/2011	3.0.3	No change	No changes to the meaning, language, or formatting of the technical content.

Date	Revision History	Revision Class	Comments
02/11/2011	3.0.3	No change	No changes to the meaning, language, or formatting of the technical content.
03/25/2011	3.0.3	No change	No changes to the meaning, language, or formatting of the technical content.
05/06/2011	3.0.3	No change	No changes to the meaning, language, or formatting of the technical content.
06/17/2011	3.1	Minor	Clarified the meaning of the technical content.
09/23/2011	3.1	No change	No changes to the meaning, language, or formatting of the technical content.
12/16/2011	3.1	No change	No changes to the meaning, language, or formatting of the technical content.
03/30/2012	3.1	No change	No changes to the meaning, language, or formatting of the technical content.
07/12/2012	3.1	No change	No changes to the meaning, language, or formatting of the technical content.
10/25/2012	3.1	No change	No changes to the meaning, language, or formatting of the technical content.
01/31/2013	3.1	No change	No changes to the meaning, language, or formatting of the technical content.
08/08/2013	4.0	Major	Significantly changed the technical content.
11/14/2013	4.1	Minor	Clarified the meaning of the technical content.

Contents

1	Introduction	
	1.1 Glossary	
	1.2 References	8
	1.2.1 Normative References	8
	1.2.2 Informative References	
	1.3 Overview	
	1.3.1 Background	
	1.3.2 Properties and Property Sets	
	1.4 Relationship to Protocols and Other Structures	
	1.5 Applicability Statement	
	1.6 Versioning and Localization	. 10
	1.7 Vendor-Extensible Fields	. 11
2	Structures	. 12
	2.1 PropertyIdentifier	. 12
	2.2 PropertyType	. 12
	2.3 CURRENCY (Packet Version)	
	2.4 DATE (Packet Version)	
	2.5 CodePageString	
	2.6 DECIMAL (Packet Version)	
	2.7 UnicodeString	
	2.8 FILETIME (Packet Version)	
	2.9 BLOB	
	2.10 IndirectPropertyName	
	2.11 ClipboardData	. 20
	2.12 GUID (Packet Version)	. 20
	2.13 VersionedStream	
	2.14 Vector and Array Property Types	. 21
	2.14.1 Property Types in Variable-Typed Vectors and Arrays	. 21
	2.14.2 VectorHeader	
	2.14.3 ArrayDimension	
	2.14.4 ArrayHeader	
	2.15 TypedPropertyValue	
	2.16 DictionaryEntry	
	2.17 Dictionary	
	2.18 Special Properties	
	2.18.1 Dictionary Property	. 29
	2.18.2 CodePage Property	. 29
	2.18.3 Locale Property	. 30
	2.18.4 Behavior Property	. 30
	2.19 PropertyIdentifierAndOffset	
	2.20 PropertySet	
	2.21 PropertySetStream	
	2.22 Non-Simple Property Set Storage Format	
	2.23 Property Set Stream and Storage Names	
	2.24 Standard Bindings	
	2.24.1 Compound File Binding	
	2.24.2 Alternate Stream Binding	
	2.24.3 Control Stream	
	2.24.4 Simple Property Set Stream	. 37

	2.24.5 Non-Simple Property Set Storage	. 37
	2.25 Well-Known Property Set Formats	. 37
	2.25.1 SummaryInformation	
	2.25.2 PropertyBag	. 38
_		
	Structure Examples	
	3.1 SummaryInformation Property Set	
	3.1.2 PIDSI TITLE	
	3.1.3 PIDSI_ITIEL	
	3.1.4 PIDSI AUTHOR	
	3.1.5 PIDSI KEYWORDS	
	3.1.6 PIDSI COMMENTS	
	3.1.7 PIDSI TEMPLATE	
	3.1.8 PIDSI LASTAUTHOR	
	3.1.9 PIDSI REVNUMBER	
	3.1.10 PIDSI_APPNAME	
	3.1.11 PIDSI_EDITTIME	
	3.1.12 PIDSI_LASTPRINTED	
	3.1.13 PIDSI_CREATE_DTM	. 48
	3.1.14 PIDSI_LASTSAVE_DTM	. 48
	3.1.15 PIDSI_PAGECOUNT	
	3.1.16 PIDSI_WORDCOUNT	
	3.1.17 PIDSI_CHARCOUNT	
	3.1.18 PIDSI_DOC_SECURITY	
	3.2 PropertyBag Property Set	
	3.2.1 Control Stream ("{4c8cc155-6c1e-11d1-8e41-00c04fb9386d}")	. 50
	3.2.2 PropertyBag Stream ("Docf_\005Bagaaqy23kudbhchAaq5u2chNd")	. 51
	3.2.2.1 "CONTENTS" Stream	
	3.2.2.1.1 CodePage	
	3.2.2.1.2 Locale	
	3.2.2.1.4 Dictionary	
	3.2.2.1.4.1 Dictionary Entry 0	
	3.2.2.1.4.2 Dictionary Entry 1	
	3.2.2.1.4.3 Dictionary Entry 2	
	3.2.2.1.4.4 Dictionary Entry 3	
	3.2.2.1.4.5 Dictionary Entry 4	
	3.2.2.1.4.6 Dictionary Entry 5	
	3.2.2.1.5 DisplayColour	. 60
	3.2.2.1.6 MyStream	
	3.2.2.1.7 Price(GBP)	
	3.2.2.1.8 MyStorage	
	3.2.2.1.9 CaseSensitive Mixed Case	
	3.2.2.1.10 CASESENSITIVE All Uppercase	
	3.2.2.2 "prop6" Stream	
	3.2.2.3 "prop12" Storage	. 65
1	Security Considerations	66
7	•	
5	Appendix A: Product Behavior	. 67
6	Change Tracking	. 70

7 Index72

1 Introduction

This document specifies the Object Linking and Embedding (OLE) Property Set Data Structures (OLEPS), a generic persistence format for sets of **properties** typically used to associate simple typed metadata with a **file**. In order for an application to make metadata discoverable to other software, it chooses a **property set format**, either a well-known published format or an application-defined format, and writes a **property set** containing the properties specified for this format. In combination with technologies that support multiple virtual **streams** in a single physical file, such as the <u>Compound File Binary File Format</u> (for details, see [MS-CFB]) or the alternate user data stream feature of certain file systems, one or more property sets can be associated with a file. This enables applications to make properties of a file discoverable to software that does not support parsing application-specific portions of the file format.

Sections 1.7 and 2 of this specification are normative and can contain the terms MAY, SHOULD, MUST, MUST NOT, and SHOULD NOT as defined in RFC 2119. All other sections and examples in this specification are informative.

1.1 Glossary

The following terms are defined in <a>[MS-CFB]:

compound file

The following terms are defined in <a>[MS-GLOS]:

alternate stream class identifier (CLSID) file globally unique identifier (GUID) little-endian NT file system (NTFS) Unicode

The following terms are specific to this document:

element: A **stream** or **storage** that is identified by a unique name.

FMTID: A GUID value that identifies a property set format.

non-simple property set: A **property set** that is stored as a **storage**, which enables **stream** and **storage** as property types.

property: A typed value associated with a property identifier and optionally a property name.

property identifier: A numerical value that uniquely identifies a property in a property set.

property name: A string value that uniquely identifies a property in a property set.

property set: A set of **properties**, along with an **FMTID**, identifying the **property set format** and an associated **class identifier (CLSID)**. The **CLSID** is used to identify the application or component that created the **property set**.

property set format: A specification for the **properties** in a **property set**, including the **property identifier**, type, semantics, and, optionally, a **property name** for each **property**.

simple property set: A **property set** that is stored as a **stream** and does not enable **streams** and **storages** as property types.

storage: A set of **elements** with an associated **CLSID** used to identify the application or component that created the **storage**.

storage container: A software-provided location for a **storage**.

storage format: A specification for encoding a particular type of data as a storage.

stream: A sequence of bytes that typically encodes application data.

stream container: A software-provided location for a **stream**.

stream format: A specification for encoding a particular type of data as a **stream**.

MAY, SHOULD, MUST, SHOULD NOT, MUST NOT: These terms (in all caps) are used as described in [RFC2119]]. All statements of optional behavior use either MAY, SHOULD, or SHOULD NOT.

1.2 References

References to Microsoft Open Specifications documentation do not include a publishing year because links are to the latest version of the documents, which are updated frequently. References to other documents include a publishing year when one is available.

A reference marked "(Archived)" means that the reference document was either retired and is no longer being maintained or was replaced with a new document that provides current implementation details. We archive our documents online [Windows Protocol].

1.2.1 Normative References

We conduct frequent surveys of the normative references to assure their continued availability. If you have any issue with finding a normative reference, please contact dochelp@microsoft.com. We will assist you in finding the relevant information. Please check the archive site, http://msdn2.microsoft.com/en-us/library/E4BD6494-06AD-4aed-9823-445E921C9624, as an additional source.

[C706] The Open Group, "DCE 1.1: Remote Procedure Call", C706, August 1997, https://www2.opengroup.org/ogsys/catalog/c706

[MS-CFB] Microsoft Corporation, "Compound File Binary File Format".

[MS-DTYP] Microsoft Corporation, "Windows Data Types".

[MS-LCID] Microsoft Corporation, "Windows Language Code Identifier (LCID) Reference".

[MS-OAUT] Microsoft Corporation, "OLE Automation Protocol".

[RFC2119] Bradner, S., "Key words for use in RFCs to Indicate Requirement Levels", BCP 14, RFC 2119, March 1997, http://www.rfc-editor.org/rfc/rfc2119.txt

[RFC4234] Crocker, D., Ed., and Overell, P., "Augmented BNF for Syntax Specifications: ABNF", RFC 4234, October 2005, http://www.ietf.org/rfc/rfc4234.txt

1.2.2 Informative References

[CODEPG] Microsoft Corporation, "Code Pages", http://www.microsoft.com/globaldev/reference/cphome.mspx

If you have any trouble finding [CODEPG], please check here.

[MS-GLOS] Microsoft Corporation, "Windows Protocols Master Glossary".

[MSDN-COM] Microsoft Corporation, "Component Object Model", http://msdn.microsoft.com/en-us/library/aa286559.aspx

[MSDN-FileStreams] Microsoft Corporation, "File Streams", http://msdn.microsoft.com/en-us/library/aa364404.aspx

1.3 Overview

The Object Linking and Embedding (OLE) Property Set Data Structures (OLEPS) enable applications to write metadata in a manner that is discoverable to other software. A property set consists of a set of **properties**, each of which is a typed value associated with a numerical **property identifier**, and a **globally unique identifier** (**GUID**) format identifier, or **FMTID**, which can be used to identify the semantics and expected usage of the properties.

Certain FMTIDs correspond to well-known, published property set formats, while other property set formats are application-defined. If an application defines its own property set format or formats, the developer of the application will typically publish (through an out-of-band mechanism) the application-defined formats and FMTIDs so that other software can recognize and use the properties in a meaningful way. In either case, the semantics and expected usage of properties in a property set are dependent on the property set format. This document does not specify the semantics of properties or assignment of property identifiers in general, nor does it specify the mechanism to be used for publishing property set formats.

The OLE Property Set Data Structures Specification consists of the following:

- The specification for storing a property set as a stream or **storage** suitable for use with a file format or other storage technology that provides containers for these abstract types.
- Standard bindings for storing property set streams and storages in a compound file (for details see [MS-CFB]), and for storing property sets in alternate streams of a file, in file systems that provide such a feature. An example of a file system that provides alternate streams is NTFS (for more information, see [MSDN-FileStreams]).
- The specifications for the well-known property set formats, PropertyIdentifier and PropertyBag.

1.3.1 Background

A **stream** is a sequence of bytes that typically encodes application data. An example of a stream is the data contents of an ordinary file. A **stream container** is a software-provided location for a stream. An example of a stream container is a file for which the provider is the file system. In order for an application to store data in a stream container, the application can either define a **stream format**—a specification for encoding a particular type of data as a stream—or use an existing stream format.

A storage is a collection of **elements** for which each element consists of either a stream or a storage and a unique name that identifies the element within the storage. The definition of a storage is recursive. For example, a storage may contain another storage, which may in turn contain a third

storage, and so on. In addition to its elements, a storage also has an associated **class identifier (CLSID)**, which is a <u>GUID</u> value typically used to identify the application or component that created the storage. For example, an application that implements a Component Object Model (COM) class (for more information, see <u>[MSDN-COM]</u>) capable of parsing a storage might set the associated CLSID to the CLSID of this COM class. A **storage container** is a software-provided location for a storage. An example of a storage container is a compound file. In order for an application to store data in a storage container, it either defines a **storage format**—a specification for encoding a particular type of data as a storage—or uses an existing storage format.

The specification for standard property set stream and storage names in section 2.23 assumes that storage containers provide element-naming that is case-insensitive for at least the characters A-Z/a-z. Compound files have this property.

1.3.2 Properties and Property Sets

A property is a typed value associated with a numerical identifier, known as the property identifier. OLEPS also enables a property to be optionally associated with a string known as the **property name**. Typically, this is used to provide a human-readable description of the semantics of the property. A property set is a set of properties, along with a globally unique identifier (GUID) format identifier, or FMTID. The FMTID serves to identify the property set format, which is a specification for the properties in the property set, including the property identifier, type, semantics and, optionally, a property name for each property. Property identifiers and property names (if present) of the properties in a property set are distinct such that both property identifiers and property names (if present) uniquely identify properties.

To accommodate specialized uses of property sets, **OLEPS** also enables a property set to have an associated class identifier (CLSID), a GUID value typically used to identify the application or component that created the property set. For example, an application that persists an instance of a Component Object Model (COM) class in a property set might set the associated CLSID to the CLSID of this COM class.

Two kinds of property sets are defined: **simple property sets** and **non-simple property sets**. Non-simple property sets allow a set of property types that are a superset of the types allowed by simple property sets. In particular, streams and storages are valid types for properties in a non-simple property set, whereas these types are not valid in a simple property set. Additionally, the specification for simple property set is a stream format, whereas the specification for non-simple property sets is a storage format.

1.4 Relationship to Protocols and Other Structures

The OLEPS protocol enables property sets to be stored in a compound file (for details, see [MS-CFB]).

1.5 Applicability Statement

OLEPS is appropriate for writing simple metadata to a file, especially when this metadata needs to be discoverable by other software. It is most appropriate when the file format itself does not provide a format-specific mechanism for writing typed property.

1.6 Versioning and Localization

This document covers versioning issues in the following areas:

• **Structure Versions:** The <u>PropertySetStream</u> packet supports two versions: version 0 and version 1. Version 0 does not support some of the property types in the **PropertyType**

10 / 72

enumeration and does not support the special $\underline{\text{Behavior property}}$. These versions are defined in section $\underline{2}$.

• **Localization:** The encoding of strings in the <u>CodePageString</u> and <u>PropertyIdentifier</u> packets is dependent on a property set's <u>CodePage property</u>. Property sets optionally have an informational <u>Locale property</u> to identify the language for strings in the property set. Localization-dependent structure content is specified in section <u>2</u>.

This document specifies two versions for property sets: version 0 and version 1. Version 1 supports additional property types and a special Behavior property. The granularity for versioning is the PropertyIdentifier packet, which usually contains a single property set. Therefore, in general, it is possible for a file to contain both version 0 and version 1 property sets.

For maximum interoperability, it is recommended that implementations write property sets as version 0 unless they make use of features only supported in version 1.

1.7 Vendor-Extensible Fields

Vendors are free to define new property set formats. The FMTIDs of these formats are GUIDs that are generated using the mechanism specified in [C706] section A.2.5.

2 Structures

Field types in packet diagrams are defined by the packet diagram and the field descriptions. All fields in packet diagrams use **little endian** byte ordering unless otherwise stated.

This protocol uses the following types specified in [MS-DTYP] and [MS-OAUT].

Туре	Reference	
HRESULT	[MS-DTYP], section 2.2.18	
FILETIME	[MS-DTYP], section 2.3.3	
GUID	[MS-DTYP], section 2.3.4	
LCID	[MS-DTYP], section 2.3.6	
CURRENCY	[MS-OAUT], section 2.2.24	
DATE	[MS-OAUT], section 2.2.25	
VARIANT_BOOL	[MS-OAUT], section <u>2.2.27</u>	

2.1 PropertyIdentifier

The **PropertyIdentifier** data type represents the property identifier of a property in a property set.

This type is declared as follows:

typedef unsigned int PropertyIdentifier;

Value	Meaning	
Normal 0x00000002 — 0x7FFFFFFF	Used to identify normal properties.	
DICTIONARY_PROPERTY_IDENTIFIER 0x000000000	Property identifier for the <u>Dictionary property</u> .	
CODEPAGE_PROPERTY_IDENTIFIER 0x00000001	Property identifier for the <u>CodePage property</u> .	
LOCALE_PROPERTY_IDENTIFIER 0x80000000	Property identifier for the <u>Locale property</u> .	
BEHAVIOR_PROPERTY_IDENTIFIER 0x80000003	Property identifier for the <u>Behavior property</u> .	

2.2 PropertyType

The **PropertyType** enumeration represents the type of a property in a property set. The set of types supported depends on the version of the property set, which is indicated by the **Version** field of the <u>PropertySetStream</u> packet. In addition, the property types not supported in simple property

12 / 72

sets are specified as such. **PropertyType** is an enumeration, which MUST be one of the following values:

This type is declared as follows:

typedef unsigned int PropertyType;

Value	Meaning	
VT_EMPTY 0x0000	Type is undefined, and the minimum property set version is 0.	
VT_NULL 0x0001	Type is null, and the minimum property set version is 0.	
VT_I2 0x0002	Type is 16-bit signed integer , and the minimum property set version is 0.	
VT_I4 0x0003	Type is 32-bit signed integer , and the minimum property set version is 0.	
VT_R4 0x0004	Type is 4-byte (single-precision) IEEE floating-point number , and the minimum property set version is 0.	
VT_R8 0x0005	Type is 8-byte (double-precision) IEEE floating-point number , and the minimum property set version is 0.	
VT_CY 0x0006	Type is <u>CURRENCY</u> , and the minimum property set version is 0.	
VT_DATE 0x0007	Type is <u>DATE</u> , and the minimum property set version is 0.	
VT_BSTR 0x0008	Type is CodePageString , and the minimum property set version is 0.	
VT_ERROR 0x000A	Type is HRESULT , and the minimum property set version is 0.	
VT_BOOL 0x000B	Type is VARIANT BOOL , and the minimum property set version is 0.	
VT_DECIMAL 0x000E	Type is DECIMAL, and the minimum property set version is 0.	
VT_I1 0x0010	Type is 1-byte signed integer , and the minimum property set version is 1.	
VT_UI1 0x0011	Type is 1-byte unsigned integer , and the minimum property set version is 0.	
VT_UI2 0x0012	Type is 2-byte unsigned integer , and the minimum property set version is 0.	
VT_UI4 0x0013	Type is 4-byte unsigned integer , and the minimum property set version is 0.	

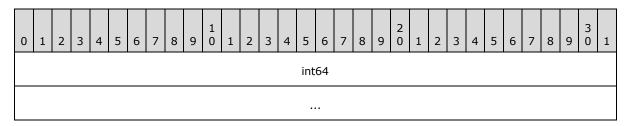
Value	Meaning	
VT_I8 0x0014	Type is 8-byte signed integer , and the minimum property set version is 0.	
VT_UI8 0x0015	Type is 8-byte unsigned integer , and the minimum property set version is 0.	
VT_INT 0x0016	Type is 4-byte signed integer , and the minimum property set version is 1.	
VT_UINT 0x0017	Type is 4-byte unsigned integer , and the minimum property set version is 1.	
VT_LPSTR 0x001E	Type is CodePageString, and the minimum property set version is 0.	
VT_LPWSTR 0x001F	Type is <u>UnicodeString</u> , and the minimum property set version is 0.	
VT_FILETIME 0x0040	Type is FILETIME, and the minimum property set version is 0.	
VT_BLOB 0x0041	Type is binary large object (BLOB), and the minimum property set version is 0.	
VT_STREAM 0x0042	Type is Stream , and the minimum property set version is 0. VT_STREAM is not allowed in a simple property set.	
VT_STORAGE 0x0043	Type is Storage , and the minimum property set version is 0. VT_STORAGE is not allowed in a simple property set	
VT_STREAMED_Object 0x0044	Type is Stream representing an Object in an application-specific manner, and the minimum property set version is 0. VT_STREAMED_Object is not allowed in a simple property set	
VT_STORED_Object 0x0045	Type is Storage representing an Object in an application-specific manner, and the minimum property set version is 0. VT_STORED_Object is not allowed in a simple property set	
VT_BLOB_Object 0x0046	Type is BLOB representing an object in an application-specific manner. The minimum property set version is 0.	
VT_CF 0x0047	Type is <u>PropertyIdentifier</u> , and the minimum property set version is 0.	
VT_CLSID 0x0048	Type is CLSID , and the minimum property set version is 0.	
VT_VERSIONED_STREAM 0x0049	Type is Stream with application-specific version <u>GUID</u> (<u>VersionedStream</u>). The minimum property set version is 0. VT_VERSIONED_STREAM is not allowed in a simple property set.	
VT_VECTOR VT_I2 0x1002	Type is Vector of 16-bit signed integers , and the minimum property set version is 0.	
VT_VECTOR VT_I4 0x1003	Type is Vector of 32-bit signed integers , and the minimum property set version is 0.	

Value	Meaning	
VT_VECTOR VT_R4 0x1004	Type is Vector of 4-byte (single-precision) IEEE floating-point numbers , and the minimum property set version is 0.	
VT_VECTOR VT_R8 0x1005	Type is Vector of 8-byte (double-precision) IEEE floating-point numbers , and the minimum property set version is 0.	
VT_VECTOR VT_CY 0x1006	Type is Vector of CURRENCY, and the minimum property set version is 0.	
VT_VECTOR VT_DATE 0x1007	Type is Vector of DATE, and the minimum property set version is 0.	
VT_VECTOR VT_BSTR 0x1008	Type is Vector of CodePageString, and the minimum property set version is 0.	
VT_VECTOR VT_ERROR 0x100A	Type is Vector of HRESULT , and the minimum property set version is 0.	
VT_VECTOR VT_BOOL 0x100B	Type is Vector of VARIANT_BOOL , and the minimum property set version is 0.	
VT_VECTOR VT_VARIANT 0x100C	Type is Vector of variable-typed properties , and the minimum property set version is 0.	
VT_VECTOR VT_I1 0x1010	Type is Vector of 1-byte signed integers and the minimum property set version is 1.	
VT_VECTOR VT_UI1 0x1011	Type is Vector of 1-byte unsigned integers , and the minimum property set version is 0.	
VT_VECTOR VT_UI2 0x1012	Type is Vector of 2-byte unsigned integers , and the minimum property set version is 0.	
VT_VECTOR VT_UI4 0x1013	Type is Vector of 4-byte unsigned integers , and the minimum property set version is 0.	
VT_VECTOR VT_I8 0x1014	Type is Vector of 8-byte signed integers , and the minimum property set version is 0.	
VT_VECTOR VT_UI8 0x1015	Type is Vector of 8-byte unsigned integers and the minimum property set version is 0.	
VT_VECTOR VT_LPSTR 0x101E	Type is Vector of CodePageString, and the minimum property set version is 0.	
VT_VECTOR VT_LPWSTR 0x101F	Type is Vector of UnicodeString, and the minimum property set version is 0.	
VT_VECTOR VT_FILETIME 0x1040	Type is Vector of FILETIME, and the minimum property set version is 0.	
VT_VECTOR VT_CF 0x1047	Type is Vector of PropertyIdentifier, and the minimum property set version is 0.	

Value	Meaning	
VT_VECTOR VT_CLSID 0x1048	Type is Vector of CLSID , and the minimum property set version is 0.	
VT_ARRAY VT_I2 0x2002	Type is Array of 16-bit signed integers , and the minimum property set version is 1.	
VT_ARRAY VT_I4 0x2003	Type is Array of 32-bit signed integers , and the minimum property set version is 1.	
VT_ARRAY VT_R4 0x2004	Type is Array of 4-byte (single-precision) IEEE floating-point numbers , and the minimum property set version is 1.	
VT_ARRAY VT_R8 0x2005	Type is IEEE floating-point numbers , and the minimum property set version is 1.	
VT_ARRAY VT_CY 0x2006	Type is Array of CURRENCY, and the minimum property set version is 1.	
VT_ARRAY VT_DATE 0x2007	Type is Array of DATE, and the minimum property set version is 1.	
VT_ARRAY VT_BSTR 0x2008	Type is Array of CodePageString, and the minimum property set version is 1.	
VT_ARRAY VT_ERROR 0x200A	Type is Array of HRESULT , and the minimum property set version is 1.	
VT_ARRAY VT_BOOL 0x200B	Type is Array of VARIANT_BOOL , and the minimum property set version is 1.	
VT_ARRAY VT_VARIANT 0x200C	Type is Array of variable-typed properties , and the minimum property set version is 1.	
VT_ARRAY VT_DECIMAL 0x200E	Type is Array of DECIMAL, and the minimum property set version is 1.	
VT_ARRAY VT_I1 0x2010	Type is Array of 1-byte signed integers , and the minimum property set version is 1.	
VT_ARRAY VT_UI1 0x2011	Type is Array of 1-byte unsigned integers , and the minimum property set version is 1.	
VT_ARRAY VT_UI2 0x2012	Type is Array of 2-byte unsigned integers , and the minimum property set version is 1.	
VT_ARRAY VT_UI4 0x2013	Type is Array of 4-byte unsigned integers , and the minimum property set version is 1.	
VT_ARRAY VT_INT 0x2016	Type is Array of 4-byte signed integers , and the minimum property set version is 1.	
VT_ARRAY VT_UINT 0x2017	Type is Array of 4-byte unsigned integers , and the minimum property set version is 1.	

2.3 CURRENCY (Packet Version)

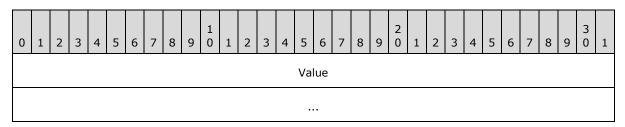
The CURRENCY (Packet Version) packet represents a CURRENCY as specified in [MS-OAUT] section 2.2.24.



int64 (8 bytes): The value of the int64 field specified in [MS-OAUT] section 2.2.24.

2.4 DATE (Packet Version)

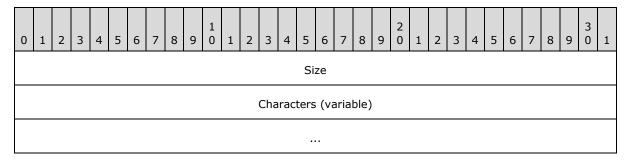
The <u>DATE</u> (Packet Version) packet represents a DATE as specified in [MS-OAUT] section 2.2.25.



Value (8 bytes): The value of the **DATE** is an 8-byte IEEE floating-point number, as specified in [MS-OAUT] section 2.2.25.

2.5 CodePageString

The CodePageString packet represents a string whose encoding depends on the value of the property set's CodePage property.



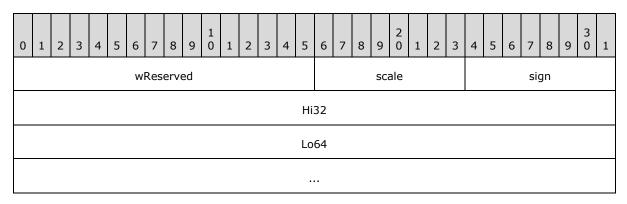
Size (4 bytes): The size in bytes of the **Characters** field, including the null terminator, but not including padding (if any). If the property set's CodePage property has the value CP_WINUNICODE (0x04B0), then the value MUST be a multiple of 2.

Characters (variable): If **Size** is zero, this field MUST be zero bytes in length. If **Size** is nonzero and the CodePage property set's CodePage property has the value CP_WINUNICODE (0x04B0), then the value MUST be a null-terminated array of 16-bit **Unicode** characters, followed by zero padding to a multiple of 4 bytes. If **Size** is nonzero and the property set's

CodePage property has any other value, it MUST be a null-terminated array of 8-bit characters from the code page identified by the CodePage property, followed by zero padding to a multiple of 4 bytes. The string represented by this field MAY contain embedded or additional trailing null characters and an OLEPS implementation MUST be able to handle such strings. However, the manner in which strings with embedded or additional trailing null characters are presented by the implementation to an application is implementation-specific. <1> For maximum interoperability, an OLEPS implementation SHOULD NOT write strings with embedded or trailing null characters unless specifically requested to do so by an application.

2.6 DECIMAL (Packet Version)

The DECIMAL (Packet Version) packet represents a DECIMAL as specified in [MS-OAUT] section 2.2.26.



wReserved (2 bytes): MUST be set to zero and MUST be ignored.

scale (1 byte): The value of the **scale** field specified in [MS-OAUT] section 2.2.26.

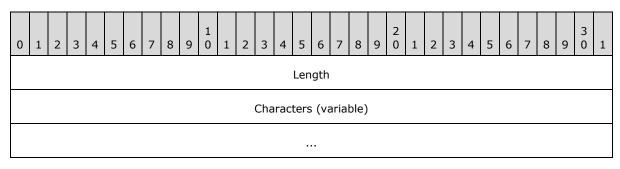
sign (1 byte): The value of the sign field specified in [MS-OAUT] section 2.2.26.

Hi32 (4 bytes): The value of the Hi32 field specified in [MS-OAUT] section 2.2.26.

Lo64 (8 bytes): The value of the **Lo64** field specified in [MS-OAUT] section 2.2.26.

2.7 UnicodeString

The UnicodeString packet represents a Unicode string.

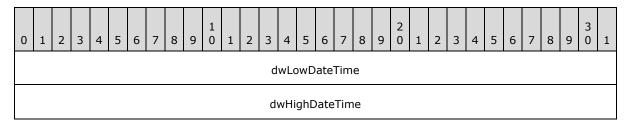


Length (4 bytes): The length in 16-bit Unicode characters of the **Characters** field, including the null terminator, but not including padding (if any).

Characters (variable): If **Length** is zero, this field MUST be zero bytes in length. If **Length** is nonzero, this field MUST be a null-terminated array of 16-bit Unicode characters, followed by zero padding to a multiple of 4 bytes. The string represented by this field SHOULD NOT contain embedded or additional trailing null characters.

2.8 FILETIME (Packet Version)

The FILETIME (Packet Version) packet represents a **FILETIME** structure ([MS-DTYP] section 2.3.3).




dwLowDateTime (4 bytes): The value of the **dwLowDateTime** field specified in [MS-DTYP] section 2.3.3.

dwHighDateTime (4 bytes): The value of the **dwHighDateTime** field specified in [MS-DTYP] section 2.3.3.

2.9 BLOB

The BLOB packet represents binary data.



Size (4 bytes): The size in bytes of the **Bytes** field, not including padding (if any).

Bytes (variable): MUST be an array of bytes, followed by zero padding to a multiple of 4 bytes.

2.10 IndirectPropertyName

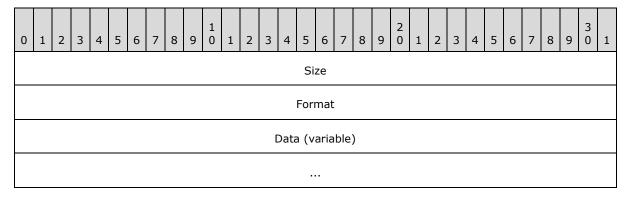
The IndirectPropertyName packet represents the name of a stream or storage as used in the representation of the following property types in a non-simple property set: VT_STREAM (0x0042), VT_STORAGE (0x0043), VT_STREAMED_OBJECT (0x0044), VT_STORED_OBJECT (0x0044), and VT_VERSIONED_STREAM (0x0049). It MUST be represented as a CodePageString, and its value MUST be derived from the property identifier of the property represented according to the following Augmented Backus-Naur Form (ABNF) [RFC4234] syntax.

Indirectproperty = "prop" propertyIdentifier

Where <u>PropertyIdentifier</u> is the decimal string representation of the property identifier. This property identifier MUST be a valid **PropertyIdentifier** value and MUST NOT be the property identifier for any of the special properties specified in section <u>2.18</u>.

2.11 ClipboardData

The ClipboardData packet represents clipboard data.



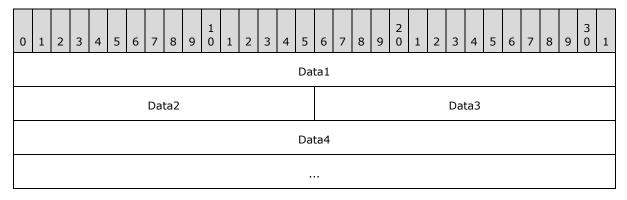
Size (4 bytes): The total size in bytes of the **Format** and **Data** fields, not including padding (if any).

Format (4 bytes): An application-specific identifier for the format of the data in the Data field.

Data (variable): MUST be an array of bytes, followed by zero padding to a multiple of 4 bytes.

2.12 GUID (Packet Version)

The GUID (Packet Version) packet represents a GUID.



Data1 (4 bytes): The value of the Data1 field specified in [MS-DTYP] section 2.3.4.

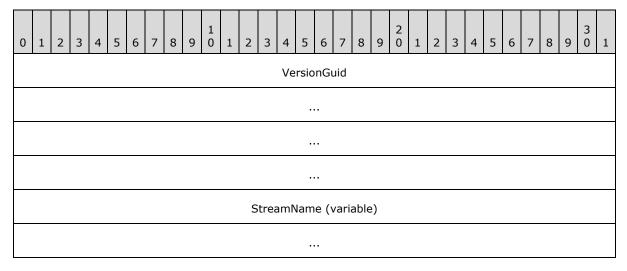
Data2 (2 bytes): The value of the Data2 field specified in [MS-DTYP] section 2.3.4.

Data3 (2 bytes): The value of the Data3 field specified in [MS-DTYP] section 2.3.4.

Data4 (8 bytes): The value of the Data4 field specified in [MS-DTYP] section 2.3.4.

2.13 VersionedStream

The VersionedStream packet represents a stream with an application-specific version GUID.



VersionGuid (16 bytes): MUST be a GUID (Packet Version).

StreamName (variable): MUST be an <u>IndirectPropertyName</u>.

2.14 Vector and Array Property Types

Several property types are defined to be a vector or an array of another property type, known as the property's scalar type. **Vector** types, indicated by a <u>PropertyType</u> value with the VT_VECTOR (0x1000) bit set, are simple, one-dimensional arrays of the scalar type. **Array** types, indicated by a PropertyType value with the VT_ARRAY (0x2000) bit set, are multi-dimensional arrays of the scalar type, with elements in row-major order (that is, elements with indices differing only in that the highest-numbered dimensions are consecutive). All such types are represented by a header, which provides information on the size and dimensions of the vector or array, followed by a sequence of scalar values.

The following sections provide details on the representation of vector and array property types.

2.14.1 Property Types in Variable-Typed Vectors and Arrays

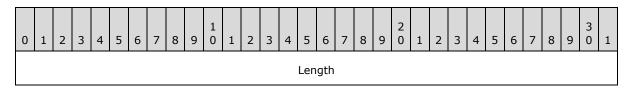
The property types **VT_VECTOR | VT_VARIANT** (0x100C) and **VT_ARRAY | VT_VARIANT** (0x200C) are variable-typed sequences in which each scalar value has its own type. The types of the individual scalar values in such a property MUST be taken from the following subset of the **PropertyType** enumeration values.

Value	Allowed in VT_VECTOR VT_VARIANT property?	Allowed in VT_ARRAY VT_VARIANT property?
VT_I2 (0x0002)	Yes	Yes
VT_I4 (0x0003)	Yes	Yes
VT_R4 (0x0004)	Yes	Yes
VT_R8 (0x0005)	Yes	Yes

Value	Allowed in VT_VECTOR VT_VARIANT property?	Allowed in VT_ARRAY VT_VARIANT property?
VT_CY (0x0006)	Yes	Yes
VT_DATE (0x0007)	Yes	Yes
VT_BSTR (0x0008)	Yes	Yes
VT_ERROR (0x000A)	Yes	Yes
VT_BOOL (0x000B)	Yes	Yes
VT_DECIMAL (0x000E)	No	Yes
VT_I1 (0x0010)	Yes	Yes
VT_UI1 (0x0011)	Yes	Yes
VT_UI2 (0x0012)	Yes	Yes
VT_UI4 (0x0013)	Yes	Yes
VT_I8 (0x0014)	Yes	No
VT_UI8 (0x0015)	Yes	No
VT_INT (0x0016)	No	Yes
VT_UINT (0x0017)	No	Yes
VT_LPSTR (0x001E)	Yes	No
VT_LPWSTR (0x001F)	Yes	No
VT_FILETIME (0x0040)	Yes	No
VT_CF (0x0047)	Yes	No
VT_CLSID (0x0048)	Yes	No

2.14.2 VectorHeader

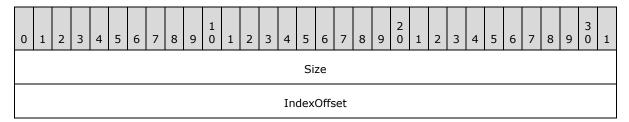
The VectorHeader packet represents the number of scalar values in a vector property type.



Length (4 bytes): An unsigned integer indicating the number of scalar values following the header.

2.14.3 ArrayDimension

The ArrayDimension packet represents the size and index offset of a dimension of an array property type.



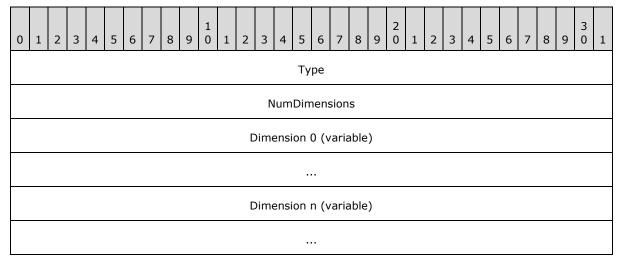
Size (4 bytes): An unsigned integer representing the size of the dimension.

IndexOffset (4 bytes): A signed integer representing the index offset of the dimension. For example, an array dimension that is to be accessed with a 0-based index would have the value zero, whereas an array dimension that is to be accessed with a 1-based index would have the value 0x00000001.

Value	Meaning
0	An array dimension that is to be accessed with a 0-based index would have the value zero.
0x00000001	An array dimension that is to be accessed with a 1-based index would have the value $0x00000001$.

2.14.4 ArrayHeader

The ArrayHeader packet represents the type and dimensions of an array property type.



Type (4 bytes): MUST be set to the value obtained by clearing the VT_ARRAY (0x2000) bit of this array property's PropertyType value.

NumDimensions (4 bytes): An unsigned integer representing the number of dimensions in the array property. MUST be at least 1 and at most 31.

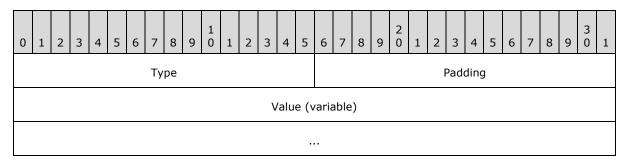
Value	Meaning
1 — 31	An unsigned integer representing the number of dimensions in the array property.

Dimension 0 (variable): MUST be a sequence of <u>ArrayDimension</u> packets.

The number of scalar values in an array property can be calculated from the ArrayHeader packet as the product of the **Size** fields of each of the ArrayDimension packets.

2.15 TypedPropertyValue

The TypedPropertyValue structure represents the typed value of a property in a property set.



Type (2 bytes): MUST be a value from the **PropertyType** enumeration, indicating the type of property represented.

Padding (2 bytes): MUST be set to zero, and any nonzero value SHOULD be rejected.

Value	Meaning
0	As required.

Value (variable): MUST be the value of the property represented and serialized according to the value of **Type** as follows.

Туре	Format
VT_EMPTY (0x0000)	MUST be zero bytes in length.
VT_NULL (0x0001)	MUST be zero bytes in length.
VT_I2 (0x0002)	MUST be a 16-bit signed integer , followed by zero padding to 4 bytes.
VT_I4 (0x0003)	MUST be a 32-bit signed integer .
VT_R4 (0x0004)	MUST be a 4-byte (single-precision) IEEE floating-point number .
VT_R8 (0x0005)	MUST be an 8-byte (double-precision) IEEE floating-point number .
VT_CY (0x0006)	MUST be a <u>CURRENCY</u> (Packet Version).
VT_DATE (0x0007)	MUST be a DATE (Packet Version).

Туре	Format
VT_BSTR (0x0008)	MUST be a <u>CodePageString</u> .
VT_ERROR (0x000A)	MUST be a 32-bit unsigned integer representing an HRESULT , as specified in [MS-DTYP] section 2.2.18.
VT_BOOL (0x000B)	MUST be a VARIANT_BOOL as specified in [MS-OAUT] section 2.2.27, followed by zero padding to 4 bytes.
VT_DECIMAL (0x000E)	MUST be a <u>DECIMAL</u> (Packet Version).
VT_I1 (0x0010)	MUST be a 1-byte signed integer , followed by zero padding to 4 bytes.
VT_UI1 (0x0011)	MUST be a 1-byte unsigned integer , followed by zero padding to 4 bytes.
VT_UI2 (0x0012)	MUST be a 2-byte unsigned integer , followed by zero padding to 4 bytes.
VT_UI4 (0x0013)	MUST be a 4-byte unsigned integer .
VT_I8 (0x0014)	MUST be an 8-byte signed integer .
VT_UI8 (0x0015)	MUST be an 8-byte unsigned integer .
VT_INT (0x0016)	MUST be a 4-byte signed integer .
VT_UINT (0x0017)	MUST be a 4-byte unsigned integer .
VT_LPSTR (0x001E)	MUST be a CodePageString .
VT_LPWSTR (0x001F)	MUST be a <u>UnicodeString</u> .
VT_FILETIME (0x0040)	MUST be a <u>FILETIME (Packet Version)</u> .
VT_BLOB (0x0041)	MUST be a <u>BLOB</u> .
VT_STREAM (0x0042)	MUST be an IndirectPropertyName . The storage representing the (non-simple) property set MUST have a stream element with this name.
VT_STORAGE (0x0043)	MUST be an IndirectPropertyName. The storage representing the (non-simple) property set MUST have a storage element with this name.
VT_STREAMED_OBJECT (0x0044)	MUST be an IndirectPropertyName. The storage representing the (non-simple) property set MUST have a stream element with this name.
VT_STORED_OBJECT (0x0045)	MUST be an IndirectPropertyName. The storage representing the (non-simple) property set MUST have a storage element with this name.
VT_BLOB_OBJECT (0x0046)	MUST be a BLOB.
VT_CF (0x0047)	MUST be a <u>ClipboardData</u> .
VT_CLSID (0x0048)	MUST be a GUID (Packet Version).

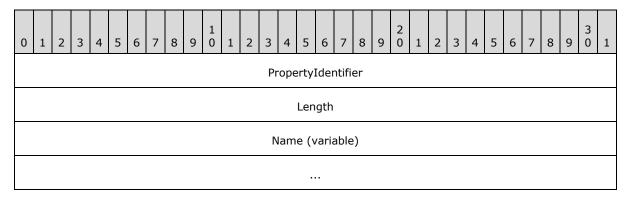
Туре	Format
VT_VERSIONED_STREAM (0x0049)	MUST be a <u>VersionedStream</u> . The storage representing the (non-simple) property set MUST have a stream element with the name in the StreamName field.
VT_VECTOR VT_I2 (0x1002)	MUST be a <u>VectorHeader</u> followed by a sequence of 16-bit signed integers , followed by zero padding to a total length that is a multiple of 4 bytes.
VT_VECTOR VT_I4 (0x1003)	MUST be a VectorHeader followed by a sequence of 32-bit signed integers.
VT_VECTOR VT_R4 (0x1004)	MUST be a VectorHeader followed by a sequence of 4-byte (single-precision) IEEE floating-point numbers.
VT_VECTOR VT_R8 (0x1005)	MUST be a VectorHeader followed by a sequence of 8-byte (double-precision) IEEE floating-point numbers.
VT_VECTOR VT_CY (0x1006)	MUST be a VectorHeader followed by a sequence of CURRENCY (Packet Version) packets.
VT_VECTOR VT_DATE (0x1007)	MUST be a VectorHeader followed by a sequence of DATE (Packet Version) packets.
VT_VECTOR VT_BSTR (0x1008)	MUST be a VectorHeader followed by a sequence of CodePageString packets.
VT_VECTOR VT_ERROR (0x100A)	MUST be a VectorHeader followed by a sequence of 32-bit unsigned integers representing HRESULTs , as specified in [MS-DTYP] section 2.2.18.
VT_VECTOR VT_BOOL (0x100B)	MUST be a VectorHeader followed by a sequence of VARIANT_BOOL as specified in [MS-OAUT] section 2.2.27, followed by zero padding to a total length that is a multiple of 4 bytes.
VT_VECTOR VT_VARIANT (0x100C)	MUST be a VectorHeader followed by a sequence of TypedPropertyValue packets.
VT_VECTOR VT_I1 (0x1010)	MUST be a VectorHeader followed by a sequence of 1-byte signed integers , followed by zero padding to a total length that is a multiple of 4 bytes.
VT_VECTOR VT_UI1 (0x1011)	MUST be a VectorHeader followed by a sequence of 1-byte unsigned integers , followed by zero padding to a total length that is a multiple of 4 bytes.
VT_VECTOR VT_UI2 (0x1012)	MUST be a VectorHeader followed by a sequence of 2-byte unsigned integers , followed by zero padding to a total length that is a multiple of 4 bytes.
VT_VECTOR VT_UI4 (0x1013)	MUST be a VectorHeader followed by a sequence of 4-byte unsigned integers.
VT_VECTOR VT_I8 (0x1014)	MUST be a VectorHeader followed by a sequence of 8-byte signed integers.
VT_VECTOR VT_UI8 (0x1015)	MUST be a VectorHeader followed by a sequence of 8-byte unsigned integers.

Туре	Format
VT_VECTOR VT_LPSTR (0x101E)	MUST be a VectorHeader followed by a sequence of CodePageString packets.
VT_VECTOR VT_LPWSTR (0x101F)	MUST be a VectorHeader followed by a sequence of UnicodeString packets.
VT_VECTOR VT_FILETIME (0x1040)	MUST be a VectorHeader followed by a sequence of FILETIME (Packet Version) packets.
VT_VECTOR VT_CF (0x1047)	MUST be a VectorHeader followed by a sequence of ClipboardData packets.
VT_VECTOR VT_CLSID (0x1048)	MUST be a VectorHeader followed by a sequence of GUID (Packet Version) packets.
VT_ARRAY VT_I2 (0x2002)	MUST be an <u>ArrayHeader</u> followed by a sequence of 16-bit signed integers , followed by zero padding to a total length that is a multiple of 4 bytes.
VT_ARRAY VT_I4 (0x2003)	MUST be an ArrayHeader followed by a sequence of 32-bit signed integers.
VT_ARRAY VT_R4 (0x2004)	MUST be an ArrayHeader followed by a sequence of 4-byte (single-precision) IEEE floating-point numbers.
VT_ARRAY VT_R8 (0x2005)	MUST be an ArrayHeader followed by a sequence of 8-byte (double-precision) IEEE floating-point numbers.
VT_ARRAY VT_CY (0x2006)	MUST be an ArrayHeader followed by a sequence of CURRENCY (Packet Version) packets.
VT_ARRAY VT_DATE (0x2007)	MUST be an ArrayHeader followed by a sequence of DATE (Packet Version) packets.
VT_ARRAY VT_BSTR (0x2008)	MUST be an ArrayHeader followed by a sequence of CodePageString packets.
VT_ARRAY VT_ERROR (0x200A)	MUST be an ArrayHeader followed by a sequence of 32-bit unsigned integers representing HRESULTs, as specified in [MS-DTYP] section 2.2.18.
VT_ARRAY VT_BOOL (0x200B)	MUST be an ArrayHeader followed by a sequence of VARIANT_BOOL as specified in [MS-OAUT] section 2.2.27, followed by zero padding to a total length that is a multiple of 4 bytes.
VT_ARRAY VT_VARIANT (0x200C)	MUST be an ArrayHeader followed by a sequence of TypedPropertyValue packets.
VT_ARRAY VT_DECIMAL (0x200E)	MUST be an ArrayHeader followed by a sequence of DECIMAL (Packet Version) packets.
VT_ARRAY VT_I1 (0x2010)	MUST be an ArrayHeader followed by a sequence of 1-byte signed integers , followed by zero padding to a total length that is a multiple of 4 bytes.
VT_ARRAY VT_UI1 (0x2011)	MUST be an ArrayHeader followed by a sequence of 1-byte unsigned integers, followed by zero padding to a total length that

Туре	Format
	is a multiple of 4 bytes.
VT_ARRAY VT_UI2 (0x2012)	MUST be an ArrayHeader followed by a sequence of 2-byte unsigned integers , followed by zero padding to a total length that is a multiple of 4 bytes.
VT_ARRAY VT_UI4 (0x2013)	MUST be an ArrayHeader followed by a sequence of 4-byte unsigned integers.
VT_ARRAY VT_INT (0x2016)	MUST be an ArrayHeader followed by a sequence of 4-byte signed integers.
VT_ARRAY VT_UINT (0x2017)	MUST be an ArrayHeader followed by a sequence of 4-byte unsigned integers.

2.16 DictionaryEntry

The DictionaryEntry packet represents a mapping between a property identifier and a property name.



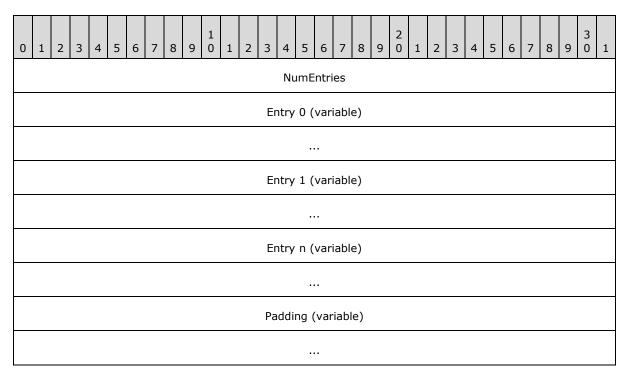
PropertyIdentifier (4 bytes): An unsigned integer representing a property identifier. MUST be a valid **PropertyIdentifier** value in the range 0x0000002 to 0x7FFFFFF, inclusive (this specifically excludes the property identifiers for any of the special properties specified in section <u>2.18</u>).

Length (4 bytes): If the property set's <u>CodePage property</u> has the value CP_WINUNICODE (0x04B0), MUST be the length of the **Name** field in 16-bit Unicode characters, including the null terminator but not including padding (if any). Otherwise, MUST be the length of the **Name** field in 8-bit characters, including the null terminator.

Name (variable): If the property set's CodePage property has the value CP_WINUNICODE (0x04B0), MUST be a null-terminated array of 16-bit Unicode characters, followed by zero padding to a multiple of 4 bytes. Otherwise, MUST be a null-terminated array of 8-bit characters from the code page identified by the CodePage property and MUST NOT be padded.

2.17 Dictionary

The Dictionary packet represents all mappings between property identifiers and property names in a property set.



NumEntries (4 bytes): (4 bytes) An unsigned integer representing the number of entries in the Dictionary.

Entry 1 (variable): All Entry fields MUST be a sequence of <u>DictionaryEntry</u> packets. Entries are not required to appear in any particular order.

Padding (variable): Padding, if necessary, to a total length that is a multiple of 4 bytes.

2.18 Special Properties

The following sections provide additional information on properties that have special representation, usage, or restrictions.

2.18.1 Dictionary Property

The Dictionary property, if present, MUST have a property identifier of 0x00000000 and MUST NOT have a property name. Unlike other properties, which are represented as TypedPropertyValue packets, the Dictionary property MUST be represented as a Dictionary property set in which any properties have property names MUST have a Dictionary property.

The Dictionary property MUST NOT have multiple entries with the same property identifier or multiple entries with the same property name. Property names MUST be compared in a case-insensitive manner unless the property set has a <u>Behavior property</u> with the value 0x00000001, in which case property names MUST be compared in a case-sensitive manner.

2.18.2 CodePage Property

The CodePage property MUST have the property identifier 0x00000001, MUST NOT have a property name, and MUST have type VT_I2 (0x0002). Every property set MUST have a CodePage property

The CodePage property of a property set affects the representation of the <u>CodePageString</u> and <u>DictionaryEntry</u> packets. The value CP_WINUNICODE (0x04B0) indicates that the strings in these packets are encoded as arrays of 16-bit Unicode characters. Any other value indicates that the strings in these packets are encoded as arrays of 8-bit characters from the code page identified.

2.18.3 Locale Property

The Locale property, if present, MUST have the property identifier 0x80000000, MUST NOT have a property name, and MUST have type VT_UI4 (0x0013). If present, its value MUST be a valid language code identifier as specified in [MS-LCID]. Its value is selected in an implementation-specific manner.(3)

2.18.4 Behavior Property

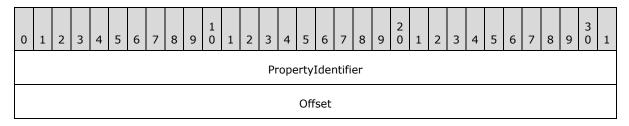
The Behavior property, if present, MUST have the property identifier 0x80000003, MUST NOT have a property name, and MUST have type VT_UI4 (0x0013). A version 0 property set, indicated by the value 0x0000 for the **Version** field of the <u>PropertySetStream</u> packet, MUST NOT have a Behavior property.

If the Behavior property is present, it MUST have one of the following values.

Value	Meaning
0x00000000	Property names are case-insensitive (default).
0x0000001	Property names are case-sensitive.

2.19 PropertyIdentifierAndOffset

The PropertyIdentifierAndOffset packet is used in the <u>PropertySet</u> packet to represent a property identifier and the byte offset of the property in the PropertySet packet.

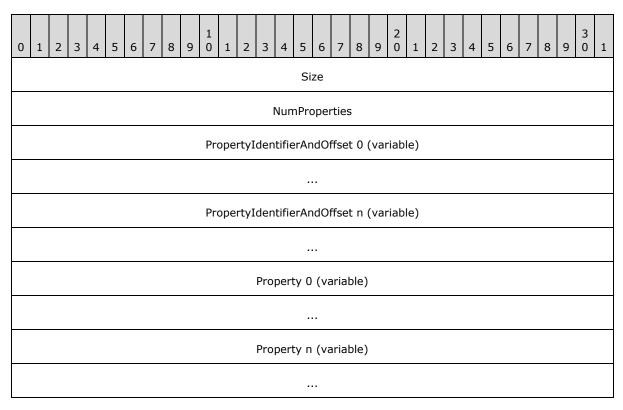


PropertyIdentifier (4 bytes): An unsigned integer representing the property identifier of a property in the property set. MUST be a valid **PropertyIdentifier** value.

Offset (4 bytes): An unsigned integer representing the offset in bytes from the beginning of the PropertySet packet to the beginning of the **Property** field for the property represented. MUST be a multiple of 4 bytes.

2.20 PropertySet

The PropertySet packet represents a property set.



Size (4 bytes): MUST be the total size in bytes of the PropertySet packet.

NumProperties (4 bytes): An unsigned integer representing the number of properties in the property set.

PropertyIdentifierAndOffset 0 (variable): All PropertyIdentifierAndOffset fields MUST be a sequence of PropertyIdentifierAndOffset packets. The sequence MUST be in order of increasing value of the **Offset** field. Packets are not required to be in any particular order with regard to the value of the **PropertyIdentifier** field.

Property 0 (variable): Each Property field is a sequence of property values, each of which MUST be represented by a TypedPropertyValue packet or a Dictionary property.

2.21 PropertySetStream

The PropertySetStream packet specifies the stream format for simple property sets and the stream format for the CONTENTS stream in the <u>Non-Simple Property Set Storage Format</u>. A simple property set MUST be represented by a stream containing a PropertySetStream packet.

The PropertySetStream packet usually represents exactly one property set, but for historical reasons, the DocumentSummaryInfo and UserDefinedProperties property sets are represented in the same stream. In this special case, a PropertySetStream might represent two property sets.

An implementation SHOULD enforce a limit on the total size of a PropertySetStream packet. This limit MUST be at least 262,144 bytes, and for maximum interoperability SHOULD<4> be 2,097,152 bytes.

0	1	2	3	4	5	6		7	3	9	1 0	1	2	3	4		5 6	7	8	9	2 0	1	2	3	4	5	6	7	8	9	3	1
						В	3yt	teO	de	er														Ver	sion)						
	SystemIdentifier																															
																C	CLSID															
														N	uml	Pr	ropert	ySe	ets													
																F۱	MTID)														
																0)ffset()														
																F۱	MTID	Ĺ														
																0)ffset:	_														
													F	rop	erty	/S	Set0 (vari	able	9)												
													F	rop	erty	/S	Set1 (vari	able	e)												
														Pa	addi	'n	g (va	riab	le)													

ByteOrder (2 bytes): MUST be set to 0xFFFE.

- **Version (2 bytes):** An unsigned integer indicating the version number of the property set (or property sets). MUST be 0x0000 or 0x0001. An OLEPS implementation MUST accept version 0 property sets and SHOULD<5> also accept version 1 property sets. This field MUST be set to 0x0001 if the property set or property sets use any of the following features not supported by version 0 property sets:
 - Property types not supported for version 0 property sets, as specified in the <u>PropertyType</u> enumeration.
 - The <u>Behavior property</u>.

If the property set does not use any of these features, this field SHOULD be set to 0x0000 for maximum interoperability.

Value	Meaning
0x0000	Version 0 property sets will be used.
0x0001	Version 1 property sets will be used.

- **SystemIdentifier (4 bytes):** An implementation-specific<6> value that SHOULD be ignored, except possibly to report this value to applications. It SHOULD NOT be interpreted by the OLEPS implementation.
- **CLSID (16 bytes):** MUST be a <u>GUID</u> (Packet Version) packet representing the associated CLSID of the property set (or property sets). If no CLSID is provided by the application, it SHOULD be set to **GUID_NULL** by default.
- **NumPropertySets (4 bytes):** An unsigned integer indicating the number of property sets represented by this PropertySetStream structure. MUST be either 0x00000001 or 0x00000002.

Value	Meaning
0x0000001	This structure contains one property set.
0x00000002	This structure contains two property sets. The optional fields for PropertySet 1 are present.

- **FMTIDO (16 bytes):** A GUID that MUST be set to the FMTID of the property set represented by the field **PropertySet 0**. If **NumPropertySets** has the value 0x00000002, then this GUID MUST be set to FMTID_DocSummaryInformation ({D5CDD502-2E9C-101B-9397-08002B2CF9AE}).
- **Offset0 (4 bytes):** An unsigned integer that MUST be set to the offset in bytes from the beginning of this PropertySetStream structure to the beginning of the field **PropertySet 0**.
- **FMTID1 (16 bytes):** If **NumPropertySets** has the value 0x00000002, it MUST be set to FMTID_UserDefinedProperties ({D5CDD505-2E9C-101B-9397-08002B2CF9AE}). Otherwise, it MUST be absent.

Offset1 (4 bytes): If **NumPropertySets** has the value 0x00000002, it MUST be set to the offset in bytes from the beginning of this PropertySetStream structure to the beginning of the field **PropertySet 1**. Otherwise, it MUST be absent.

PropertySet0 (variable): MUST be a <u>PropertySet</u> packet.

PropertySet1 (variable): If **NumPropertySets** has the value 0x00000002, it MUST be a PropertySet packet. Otherwise, it MUST be absent.

Padding (variable): Contains additional padding added by the implementation. If present, padding MUST be zeroes and MUST be ignored.

2.22 Non-Simple Property Set Storage Format

A non-simple property set MUST be represented by a storage. This storage MUST have a stream element with the name "CONTENTS", which MUST contain a <u>PropertySetStream</u> packet. The CLSID of the storage MUST be set to the associated CLSID of the property set from the **CLSID** field of the PropertySetStream packet.

In addition, the property set MUST have an element for each property of the following types:

Property Type	Element Type		
VT_STREAM (0x0042)	stream		
VT_STORAGE(0x0043)	storage		
VT_STREAMED_OBJECT (0x0044)	stream		
VT_STORED_OBJECT (0x0044)	storage		
VT_VERSIONED_STREAM (0x0049)	stream		

Each of these elements MUST have the name specified in the property's IndirectPropertyName packet.

2.23 Property Set Stream and Storage Names

A stream or storage representing a property set might be an element of a storage. For example, the standard binding for property set streams or storages in a compound file requires each to be an element of the root storage of the file. This section specifies a standard mapping between a property set's FMTID and the name for the stream or storage element representing the property set, so that property sets stored in this way are discoverable.

An OLEPS implementation SHOULD provide a mechanism by which elements with names derived according to this standard mapping are used for **property sets**, although the implementation MAY<7> additionally provide one or more other mechanisms that do not follow this convention. For example, the implementation might provide a mechanism by which a property set can be stored in an arbitrary application-provided stream container or storage container.

The following ABNF [RFC4234] syntax specifies the standard names for property set streams and storages.

```
PropertySetStreamOrStorageName = %x05 ("SummaryInformation" /
"DocumentSummaryInformation" / "GlobalInfo" / "ImageContents" /
"ImageInfo" / <26>(ALPHA / "0" / "1" / "2" / "3" / "4" / "5") )
```

The special-case FMTID values listed in the following table MUST be mapped to the names as specified in the table.

FMTID	Stream or storage name		
FMTID_SummaryInformation {F29F85E0-4FF9-1068-AB91-08002B27B3D9}	"\005SummaryInformation"		
FMTID_DocSummaryInformation {D5CDD502-2E9C-101B-9397-08002B2CF9AE}	"\005DocumentSummaryInformation"		
FMTID_UserDefinedProperties {D5CDD505-2E9C-101B-9397-08002B2CF9AE}	"\005DocumentSummaryInformation"		
FMTID_GlobalInfo {56616F00-C154-11CE-8553-00AA00A1F95B}	"\005GlobalInfo"		
FMTID_ImageContents {56616400-C154-11CE-8553- 00AA00A1F95B}	"\005ImageContents"		
FMTID_ImageInfo {56616500-C154-11CE-8553-00AA00A1F95B}	"\005ImageInfo"		

All other FMTID values MUST be mapped to names as follows:

- 1. Start with the 128-bit <u>GUID</u> (Packet Version) representation of the FMTID and append 2 zero bits for a total of 130 bits.
- 2. Split the 130 bits into 26 groups of 5 consecutive bits each.
- 3. Map each group to a character as specified in the following table. Character mappings are case-insensitive, and an implementation MAY<8> convert characters to uppercase.

Bits	Character	Bits	Character	Bits	Character	Bits	Character
00000	a	01000	i	10000	q	11000	у
00001	b	01001	j	10001	r	11001	Z
00010	С	01010	k	10010	S	11010	0
00011	d	01011	I	10011	t	11011	1
00100	е	01100	m	10100	u	11100	2
00101	f	01101	n	10101	v	11101	3
00110	g	01110	0	10110	w	11110	4
00111	h	01111	р	10111	х	11111	5

4. The stream or storage name is the character "\005" followed by the 26 characters obtained from this mapping.

2.24 Standard Bindings

The following sections specify standard bindings that can be used to associate property sets with a file, so that property sets stored in this manner are discoverable to other implementations. An OLEPS implementation SHOULD support the Compound File binding for compound files. An implementation MAYAn i

2.24.1 Compound File Binding

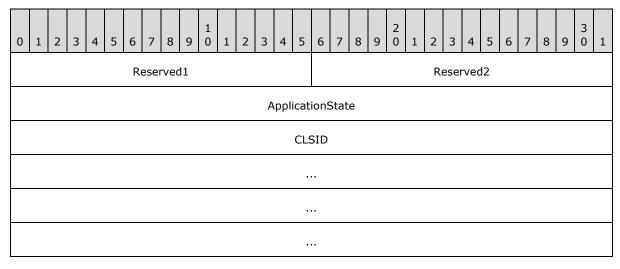
To associate a property set with a compound file, the stream or storage representing the property set MUST be an element of the compound file's root storage and MUST have the standard name specified in section 2.23.

2.24.2 Alternate Stream Binding

Some file systems provide a feature where a file can have alternate, named streams in addition to the main data stream of the file. For example, NTFS has such a feature (see [MSDN-FileStreams] for more information). The alternate stream binding enables property sets to be stored in these alternate streams, such that property sets can be associated with a file that is not a compound file.

2.24.3 Control Stream

A file that has one or more property sets associated with it through the <u>alternate stream binding</u> MUST have a control stream, which is an alternate stream with the name "{4c8cc155-6c1e-11d1-8e41-00c04fb9386d}". This stream MUST contain the following packet.



Reserved1 (2 bytes): MUST be set to zero, and nonzero values MUST be rejected.

Reserved2 (2 bytes): MUST be set to zero, and MUST be ignored.

ApplicationState (4 bytes): An application-provided value that MUST NOT be interpreted by the OLEPS implementation. If the application did not provide a value, it SHOULD be set to zero.

CLSID (16 bytes): An application-provided value that MUST NOT be interpreted by the OLEPS implementation. If the application did not provide a value, it SHOULD be absent.

2.24.4 Simple Property Set Stream

A simple property set MUST be represented by an alternate stream with the standard name specified in section <u>2.23</u>. This stream MUST contain a <u>PropertySetStream</u> packet.

2.24.5 Non-Simple Property Set Storage

A non-simple property set MUST be represented by an alternate stream with a name derived from the standard name specified in section 2.23 according to the following ABNF [RFC4234] syntax.

```
NonSimplePropertySetAlternateStreamName = "Docf_"
PropertySetStreamOrStorageName
```

This stream's contents MUST be in the format of a compound file (see [MS-CFB] for details). The root storage of this compound file MUST conform to the non-simple property set storage format as specified in section 2.22.

2.25 Well-Known Property Set Formats

The following sections specify the well-known property set formats <u>PropertyIdentifier</u> and <u>PropertyBag</u>.

2.25.1 SummaryInformation

The SummaryInformation property set format, identified by FMTID_SummaryInformation ({F29F85E0-4FF9-1068-AB91-08002B27B3D9}), represents generic properties of a document. The properties specific to the SummaryInformation property set are specified in the following table. Except where otherwise stated, a SummaryInformation property set SHOULD have all of these properties, and SHOULD NOT have any other properties, except for the special properties specified in section 2.18.

Property identifier	Туре	Meaning
PIDSI_TITLE (0x00000002)	VT_LPSTR (0x001E)	The title of the document.
PIDSI_SUBJECT (0x00000003)	VT_LPSTR (0x001E)	The subject of the document.
PIDSI_AUTHOR (0x00000004)	VT_LPSTR (0x001E)	The author of the document.
PIDSI_KEYWORDS (0x00000005)	VT_LPSTR (0x001E)	Keywords related to the document.
PIDSI_COMMENTS (0x00000006)	VT_LPSTR (0x001E)	Comments related the document.
PIDSI_TEMPLATE (0x00000007)	VT_LPSTR (0x001E)	The application-specific template from which the document was created.
PIDSI_LASTAUTHOR (0x00000008)	VT_LPSTR (0x001E)	The last author of the document.
PIDSI_REVNUMBER (0x00000009)	VT_LPSTR (0x001E)	An application-specific revision number for this version of the document.

Property identifier	Туре	Meaning
PIDSI_EDITTIME (0x0000000A)	VT_FILETIME (0x0040)	A 64-bit unsigned integer indicating the total amount of time that has been spent editing the document in 100-nanosecond increments. MUST be encoded as a FILETIME by setting the dwLowDataTime field to the low 32-bits and the dwHighDateTime field to the high 32-bits.
PIDSI_LASTPRINTED (0x0000000B)	VT_FILETIME (0x0040)	The most recent time that the document was printed.
PIDSI_CREATE_DTM (0x0000000C)	VT_FILETIME (0x0040)	The time that the document was created.
PIDSI_LASTSAVE_DTM (0x0000000D)	VT_FILETIME (0x0040)	The most recent time that the document was saved.
PIDSI_PAGECOUNT (0x0000000E)	VT_I4 (0x0003)	The total number of pages in the document.
PIDSI_WORDCOUNT (0x0000000F)	VT_I4 (0x0003)	The total number of words in the document.
PIDSI_CHARCOUNT (0x00000010)	VT_I4 (0x0003)	The total number of characters in the document.
PIDSI_THUMBNAIL (0x00000011)	VT_CF (0x0047)	Application-specific clipboard data containing a thumbnail representing the document's contents. MAY be absent.
PIDSI_APPNAME (0x00000012)	VT_LPSTR (0x001E)	The name of the application that was used to create the document.
PIDSI_DOC_SECURITY (0x00000013)	VT_I4 (0x0003)	A 32-bit signed integer representing a set of application-suggested access control flags with the following values: 0x00000001: Password protected 0x00000002: Read-only recommended 0x00000004: Read-only enforced 0x00000008: Locked for annotations

2.25.2 PropertyBag

The PropertyBag property set format, identified by FMTID_PropertyBag ({20001801-5DE6-11D1-8E38-00C04FB9386D}), is used in applications that persist an object as a property set, typically by saving state variables as properties. A PropertyBag property set's associated CLSID SHOULD identify the application or component whose object is persisted in the property set. The properties contained in a PropertyBag property set are application-specific.

3 Structure Examples

3.1 SummaryInformation Property Set

The following table shows the binary contents of a stream representing a SummaryInformation Property Set. This is a simple property set, as the <u>SummaryInformation</u> format does not require support for stream and storage type properties. The name of this stream is "\005SummaryInformation", as specified in section <u>2.23</u>.

Strea	ım con	tents														
	x0	x1	x2	х3	x4	x5	x6	x7	x8	x9	хA	хB	хC	хD	хE	хF
00x	FE	FF	00	00	06	00	02	00	00	00	00	00	00	00	00	00
01x	00	00	00	00	00	00	00	00	01	00	00	00	E0	85	9F	F2
02x	F9	4F	68	10	AB	91	08	00	2B	27	В3	D9	30	00	00	00
03x	8C	01	00	00	12	00	00	00	01	00	00	00	98	00	00	00
04x	02	00	00	00	Α0	00	00	00	03	00	00	00	В8	00	00	00
05x	04	00	00	00	C4	00	00	00	05	00	00	00	D0	00	00	00
06x	06	00	00	00	DC	00	00	00	07	00	00	00	E8	00	00	00
07x	08	00	00	00	FC	00	00	00	09	00	00	00	10	01	00	00
08x	12	00	00	00	1C	01	00	00	0A	00	00	00	3C	01	00	00
09x	0В	00	00	00	48	01	00	00	0C	00	00	00	54	01	00	00
0Ax	0D	00	00	00	60	01	00	00	0E	00	00	00	6C	01	00	00
0Bx	0F	00	00	00	74	01	00	00	10	00	00	00	7C	01	00	00
0Cx	13	00	00	00	84	01	00	00	02	00	00	00	E4	04	00	00
0Dx	1E	00	00	00	10	00	00	00	4A	6F	65	27	73	20	64	6F
0Ex	63	75	6D	65	6E	74	00	00	1E	00	00	00	04	00	00	00
0Fx	4A	6F	62	00	1E	00	00	00	04	00	00	00	4A	6F	65	00
10x	1E	00	00	00	04	00	00	00	00	00	00	00	1E	00	00	00
11x	04	00	00	00	00	00	00	00	1E	00	00	00	0C	00	00	00
12x	4E	6F	72	6D	61	6C	2E	64	6F	74	6D	00	1E	00	00	00
13x	0A	00	00	00	43	6F	72	6E	65	6C	69	75	73	00	00	00
14x	1E	00	00	00	04	00	00	00	36	36	00	00	1E	00	00	00
15x	18	00	00	00	4D	69	63	72	6F	73	6F	66	74	20	4F	66
16x	66	69	63	65	20	57	6F	72	64	00	00	00	40	00	00	00

Strea	m con	tents														
17x	00	6E	D9	A2	42	00	00	00	40	00	00	00	00	16	D0	A1
18x	4E	8E	C6	01	40	00	00	00	00	1C	F2	D5	2A	CE	C6	01
19x	40	00	00	00	00	3C	DC	73	DD	80	C8	01	03	00	00	00
1Ax	0E	00	00	00	03	00	00	00	E5	0D	00	00	03	00	00	00
1Bx	38	4F	00	00	03	00	00	00	00	00	00	00				

The stream contains a <u>PropertySetStream</u> packet, with the following field values. Field offsets in this example are calculated from the beginning of the PropertySetStream packet.

ByteOrder (2 bytes at offset 0): 0xFFFE, as required.

Version (2 bytes at offset 2): 0x0000, indicating that this is a version 0 property set.

SystemIdentifier (4 bytes at offset 4): 0x00020006, which is the implementation-specific identifier written by Windows Vista operating system.

CLSID (16 bytes at offset 8): GUID_NULL ({00000000-0000-0000-0000-00000000000}), the default value which indicates that the application that wrote the property set did not set the property set's CLSID.

NumPropertySets (4 bytes at offset 24): 0x00000001, which indicates that there is only one property set in this stream (as required, since this is not the special case of FMTID_DocSummaryInformation/FMTID_UserDefinedProperties).

FMTID 0 (16 bytes at offset 28): FMTID_SummaryInformation ({F29F85E0-4FF9-1068-AB91-08002B27B3D9}).

Offset 0 (4 bytes at offset 44): 0x00000030, the offset from the beginning of this structure to the beginning of the field **PropertySet 0**.

FMTID 1 (0 bytes): Absent, as required for a PropertySetStream with only one property set.

Offset 1 (0 bytes): Absent, as required for a PropertySetStream with only one property set.

PropertySet 0 (396 bytes at offset 48): A <u>PropertySet</u> packet (consists of the remainder of the stream contents).

The field **PropertySet 0** has the following subfield values:

Size (4 bytes at offset 48): 0x0000018C.

NumProperties (4 bytes at offset 52): 0x00000012 (decimal 18).

PropertyIdentifierAndOffset 0-17 (144 bytes total at offset 56): This field includes the following sequence of 18 PropertyIdentifierAndOffset packets.

PropertyIdentifier	Offset
0x00000001 (property identifier for the CodePage property)	0x00000098
PIDSI_TITLE (0x00000002)	0x00000A0

PropertyIdentifier	Offset
PIDSI_SUBJECT (0x00000003)	0x000000B8
PIDSI_AUTHOR (0x00000004)	0x000000C4
PIDSI_KEYWORDS (0x00000005)	0x000000D0
PIDSI_COMMENTS (0x00000006)	0x00000DC
PIDSI_TEMPLATE (0x00000007)	0x000000E8
PIDSI_LASTAUTHOR (0x00000008)	0x00000FC
PIDSI_REVNUMBER (0x00000009)	0x00000110
PIDSI_APPNAME (0x00000012)	0x0000011C
PIDSI_EDITTIME (0x0000000A)	0x0000013C
PIDSI_LASTPRINTED (0x0000000B)	0x00000148
PIDSI_CREATE_DTM (0x000000C)	0x00000154
PIDSI_LASTSAVE_DTM (0x000000D)	0x00000160
PIDSI_PAGECOUNT (0x0000000E)	0x0000016C
PIDSI_WORDCOUNT (0x0000000F)	0x00000174
PIDSI_CHARCOUNT (0x00000010)	0x0000017C
PIDSI_DOC_SECURITY (0x00000013)	0x00000184

Property 0-17 (252 bytes total at offset 200): A sequence of 18 <u>TypedPropertyValue</u> packets, as described in the following sections (3.1.1 through 3.1.18).

PropertySet 1: Absent, as required for a PropertySetStream with only one property set.

3.1.1 CodePage Property

The CodePage property is an instance of the **TypedPropertyValue** structure defined in section 2.15.

Property identifier: 0x0000001

Property offset: 0x00000030 + 0x00000098 = 0x0000000C8 (decimal 200)

Struc	ture c	onten	ts													
	x0	x1	x2	х3	x4	x5	x6	x7	x8	x9	хA	хB	хC	хD	хE	xF
00x	02	00	00	00	E4	04	00	00								

Type (2 bytes at offset 200): The type of property represented in the packet; the type is identified as the **PropertyType** enumeration value VT_I2 (0x0002).

Padding (2 bytes at offset 202): Set to zero, as required.

Value (4 bytes at offset 204): The 2-byte signed integer 0x04E4 (decimal 1252) followed by 2 bytes of zero padding as required. Indicates that CodePageString packets in this property set are encoded with code page 1252 (Latin 1).

3.1.2 PIDSI_TITLE

The PIDSI_TITLE property is an instance of the **TypedPropertyValue** structure defined in section 2.15.

Property identifier: 0x00000002

Property offset: 0x00000030 + 0x0000000A0 = 0x0000000D0 (decimal 208)

The following table shows the binary contents of the structure representing the property.

Struc	ture c	onten	ts													
	x0	x1	x2	х3	x4	x5	x6	x7	x8	x9	хA	хB	хC	хD	хE	xF
00x	1E	00	00	00	0F	00	00	00	4A J	6F o	65 e	27	73 s	20	64 D	6F 0
01x	63 c	75 u	6D m	65 e	6E n	74 t	00	00								

Type (2 bytes at offset 208): The type of property represented in the packet; the type is identified as the **PropertyType** enumeration value VT LPSTR (0x001E).

Padding (2 bytes at offset 210): Set to zero, as required.

Value: A CodePageString packet with the following subfields:

Size (4 bytes at offset 212): 0x00001F (decimal 15).

Characters (16 bytes at offset 216): The null-terminated sequence of 8-bit characters, "Joe's document", padded to a total length of 16 bytes.

3.1.3 PIDSI_SUBJECT

The PIDSI_SUBJECT property is an instance of the **TypedPropertyValue** structure defined in section 2.15.

Property identifier: 0x00000003

Property offset: 0x00000030 + 0x000000B8 = 0x000000E8 (decimal 232)

Struc	ture c	ontent	ts													
	x0	x1	x2	х3	x4	x5	х6	x7	x8	x9	хA	хB	хC	хD	хE	xF
00x	1E	00	00	00	04	00	00	00	4A	6F	62	00				
									J	0	b					

Type (2 bytes at offset 232): The type of property represented in the packet; the type is identified as the **PropertyType** enumeration value VT_LPSTR (0x001E).

Padding (2 bytes at offset 234): Set to zero, as required.

Value: A <u>CodePageString</u> packet with the following subfields:

Size (4 bytes at offset 236): 0x000004.

Characters (4 bytes at offset 240): The null-terminated sequence of 8-bit characters, "loh".

3.1.4 PIDSI_AUTHOR

The PIDSI_AUTHOR property is an instance of the **TypedPropertyValue** structure defined in section 2.15.

Property identifier: 0x00000004

Property offset: 0x00000030 + 0x000000C4 = 0x000000F4 (decimal 244)

The following table shows the binary contents of the structure representing the property.

Struc	ture c	ontent	ts													
	x0	x1	x2	х3	x4	x5	х6	x7	x8	x9	хA	хВ	хС	хD	хE	хF
00x	1E	00	00	00	04	00	00	00	4A J	6F 0	65 e	00				

Type (2 bytes at offset 244): The type of property represented in the packet; the type is identified as the **PropertyType** enumeration value VT_LPSTR (0x001E).

Padding (2 bytes at offset 246): Set to zero, as required.

Value: A CodePageString packet with the following subfields:

Size (4 bytes at offset 248): 0x000004.

Characters (4 bytes at offset 252): The null-terminated sequence of 8-bit characters, "Joe".

3.1.5 PIDSI_KEYWORDS

The PIDSI_KEYWORDS property is an instance of the **TypedPropertyValue** structure defined in section 2.15.

Property identifier: 0x00000005

Property offset: $0 \times 000000030 + 0 \times 000000000 = 0 \times 000000100$ (decimal 256)

S	Struc	ture c	ontent	ts													
		x0	x1	x2	x3	x4	x5	x6	x7	x8	x9	хA	хB	хC	хD	хE	xF

Struc	ture c	onten	ts											
00x	1E	00	00	00	04	00	00	00	00	00	00	00		

Type (2 bytes at offset 256): The type of property represented in the packet; the type is identified as the **PropertyType** enumeration value VT_LPSTR (0x001E).

Padding (2 bytes at offset 258): Set to zero, as required.

Value: A <u>CodePageString</u> packet with the following subfields:

Size (4 bytes at offset 260): 0x000004.

Characters (4 bytes at offset 264): A null-terminated sequence of 8-bit characters. The string itself consists entirely of null characters.

3.1.6 PIDSI_COMMENTS

The PIDSI_COMMENTS property is an instance of the **TypedPropertyValue** structure defined in section 2.15.

Property identifier: 0x00000006

Property offset: 0x00000030 + 0x000000DC = 0x0000010C (decimal 268)

The following table shows the binary contents of the structure representing the property.

Struc	ture c	onten	ts													
	x0	x1	x2	х3	x4	x5	x6	x7	x8	x9	хA	xВ	хC	хD	хE	хF
00x	1E	00	00	00	04	00	00	00	00	00	00	00				

Type (2 bytes at offset 268): The type of property represented in the packet; the type is identified as the **PropertyType** enumeration value VT_LPSTR (0x001E).

Padding (2 bytes at offset 270): Set to zero, as required.

Value: A CodePageString packet with the following subfields:

Size (4 bytes at offset 272): 0x000004.

Characters (4 bytes at offset 276): A null-terminated sequence of 8-bit characters. The string itself consists entirely of null characters.

3.1.7 PIDSI_TEMPLATE

The PIDSI_TEMPLATE property is an instance of the **TypedPropertyValue** structure defined in section 2.15.

Property identifier: 0x00000007

Property offset: 0x00000030 + 0x000000E8 = 0x00000118 (decimal 280)

Struc	ture c	onten	ts													
	x0	x1	x2	х3	x4	x5	х6	x7	x8	x9	хA	хВ	хC	хD	хE	хF
00x	1E	00	00	00	0C	00	00	00	4E N	6F o	72 r	6D m	61 a	6C I	2E	64 d
01x	6F 0	74 t	6D m	00												

Type (2 bytes at offset 280): The type of property represented in the packet; the type is identified as the **PropertyType** enumeration value VT_LPSTR (0x001E).

Padding (2 bytes at offset 282): Set to zero, as required.

Value: A CodePageString packet with the following subfields:

Size (4 bytes at offset 284): 0x0000000C (decimal 12).

Characters (12 bytes at offset 288): The null-terminated sequence of 8-bit characters, "Normal.dotm".

3.1.8 PIDSI_LASTAUTHOR

The PIDSI_LASTAUTHOR property is an instance of the **TypedPropertyValue** structure defined in section 2.15.

Property identifier: 0x00000008

Property offset: 0x00000030 + 0x0000000A0 = 0x000000D0 (decimal 300)

The following table shows the binary contents of the structure representing the property.

Struc	ture c	ontent	ts													
	x0	x1	x2	х3	x4	x5	x6	x7	x8	x9	хA	хB	хC	хD	хE	хF
00x	1E	00	00	00	0A	00	00	00	43 C	6F 0	72 r	6E n	65 e	6C I	69 i	75 u
01x	73 s	00	00	00												

Type (2 bytes at offset 300): The type of property represented in the packet; the type is identified as the **PropertyType** enumeration value VT_LPSTR (0x001E).

Padding (2 bytes at offset 302): Set to zero, as required.

Value: A CodePageString packet with the following subfields:

Size (4 bytes at offset 304): 0x00000A (decimal 10).

Characters (12 bytes at offset 308): The null-terminated sequence of 8-bit characters, "Cornelius", padded to a total length of 12 bytes.

3.1.9 PIDSI_REVNUMBER

The PIDSI_REVNUMBER property is an instance of the **TypedPropertyValue** structure defined in section 2.15.

Property identifier: 0x00000009

Property offset: 0x00000030 + 0x00000110 = 0x00000140 (decimal 320)

The following table shows the binary contents of the structure representing the property.

Struc	cture c	onten	ts													
	x0	x1	x2	х3	x4	x5	х6	x7	x8	x9	хA	хВ	хC	хD	хE	xF
00x	1E	00	00	00	04	00	00	00	36 6	36 6	00	00				

Type (2 bytes at offset 320): The type of property represented in the packet; the type is identified as the **PropertyType** enumeration value VT_LPSTR (0x001E).

Padding (2 bytes at offset 322): Set to zero, as required.

Value: A CodePageString packet with the following subfields:

Size (4 bytes at offset 324): 0x000004.

Characters (4 bytes at offset 328): The null-terminated sequence of 8-bit characters, "66", followed by an additional null character.

3.1.10 PIDSI_APPNAME

The PIDSI_APPNAME property is an instance of the **TypedPropertyValue** structure defined in section 2.15.

Property identifier: 0x00000010

Property offset: 0x00000030 + 0x0000000A0 = 0x0000000D0 (decimal 332)

The following table shows the binary contents of the structure representing the property.

Struc	ture c	onten	ts													
	x0	x1	x2	x3	x4	x5	х6	x7	x8	x9	хA	хB	хC	хD	хE	хF
00x	1E	00	00	00	18	00	00	00	4D M	69 i	63 c	72 r	6F 0	73 s	6F o	66 f
01x	74 t	20	4F O	66 f	66 f	69 i	63 c	65 e	20	57 W	6F o	72 r	64 d	00	00	00

Type (2 bytes at offset 332): The type of property represented in the packet; the type is identified as the **PropertyType** enumeration value VT_LPSTR (0x001E).

Padding (2 bytes at offset 334): Set to zero, as required.

Value: A CodePageString packet with the following subfields:

Size (4 bytes at offset 336): 0x000018.

Characters (24 bytes at offset 340): The null-terminated sequence of 8-bit characters, "Microsoft Office Word", followed by two additional null characters.

3.1.11 PIDSI_EDITTIME

The PIDSI_EDITTIME property is an instance of the **TypedPropertyValue** structure defined in section 2.15.

Property identifier: 0x00000011

Property offset: 0x00000030 + 0x0000013C = 0x0000016C (decimal 364)

The following table shows the binary contents of the structure representing the property.

Struc	ture c	ontent	ts													
	x0	x1	x2	х3	x4	x5	х6	x7	x8	x9	хA	хВ	хC	хD	хE	xF
00x	40	00	00	00	00	6E	D9	A2	42	00	00	00				

Type (2 bytes at offset 364): The type of property represented in the packet; the type is identified as the **PropertyType** enumeration value VT_FILETIME (0x0040).

Padding (2 bytes at offset 366): Set to zero, as required.

Value (8 bytes at offset 368): A <u>FILETIME</u> packet that, when interpreted as a **64-bit** unsigned integer, as is appropriate for the **PIDSI_EDITTIME** property, has the value 0x00000042A2D96E00 (decimal 286,200,000,000). This value is in 100-nanosecond increments and is equal to 7 hours, 57 minutes.

3.1.12 PIDSI_LASTPRINTED

The PIDSI_LASTPRINTED property is an instance of the **TypedPropertyValue** structure defined in section 2.15.

Property identifier: 0x0000000B

Property offset: 0x00000030 + 0x00000148 = 0x00000178 (decimal 376)

The following table shows the binary contents of the structure representing the property.

Struc	ture c	onten	ts													
	x0	x1	x2	х3	x4	x5	x6	x7	x8	x9	хA	хВ	хC	хD	хE	хF
00x	40	00	00	00	00	16	D0	A1	4E	8E	C6	01				

Type (2 bytes at offset 376): The type of property represented in the packet; the type is identified as the **PropertyType** enumeration value VT_FILETIME (0x0040).

Padding (2 bytes at offset 378): Set to zero, as required.

Value (8 bytes at offset 380): A <u>FILETIME</u> packet with the value June 12, 2006 6:33 P.M. coordinated universal time (UTC).

3.1.13 PIDSI_CREATE_DTM

The PIDSI_CREATE_DTM property is an instance of the **TypedPropertyValue** structure defined in section 2.15.

Property identifier: 0x0000000C

Property offset: 0x00000030 + 0x00000154 = 0x00000184 (decimal 388)

The following table shows the binary contents of the structure representing the property.

Struc	ture c	ontent	ts													
	x0	x1	x2	х3	x4	x5	x6	x7	x8	x9	хA	хВ	хC	хD	хE	xF
00x	40	00	00	00	00	1C	F2	D5	2A	CE	C6	01				

Type (2 bytes at offset 388): The type of property represented in the packet; the type is identified as the **PropertyType** enumeration value VT_FILETIME (0x0040).

Padding (2 bytes at offset 390): Set to zero, as required.

Value (8 bytes at offset 392): A <u>FILETIME</u> packet with the value September 2, 2006 12:58 A.M. UTC.

3.1.14 PIDSI_LASTSAVE_DTM

The PIDSI_LASTSAVE_DTM property is an instance of the **TypedPropertyValue** structure defined in section 2.15.

Property identifier: 0x0000000D

Property offset: 0x00000030 + 0x00000160 = 0x00000190 (decimal 400)

The following table shows the binary contents of the structure representing the property.

Struc	ture c	onten	ts													
	x0	x1	x2	х3	x4	x5	х6	x7	x8	x9	хA	хВ	хC	хD	хE	хF
00x	40	00	00	00	00	3C	DC	73	DD	80	C8	01				

Type (2 bytes at offset 400): The type of property represented in the packet; the type is identified as the **PropertyType** enumeration value VT FILETIME (0x0040).

Padding (2 bytes at offset 402): Set to zero, as required.

Value (8 bytes at offset 404): A <u>FILETIME</u> packet with the value March 8, 2008 5:30 A.M. UTC.

3.1.15 PIDSI_PAGECOUNT

The PIDSI_PAGECOUNT property is an instance of the **TypedPropertyValue** structure defined in section 2.15.

Property identifier: 0x0000000E

Property offset: 0x00000030 + 0x0000016C = 0x0000019C (decimal 412)

The following table shows the binary contents of the structure representing the property.

Struc	ture c	onten	ts													
	x0	x1	x2	х3	x4	x5	х6	x7	x8	x9	хA	хB	хC	хD	хE	xF
00x	03	00	00	00	0E	00	00	00								

Type (2 bytes at offset 412): The type of property represented in the packet; the type is identified as the **PropertyType** enumeration value VT_I4 (0x0003).

Padding (2 bytes at offset 414): Set to zero, as required.

Value (4 bytes at offset 416): The 32-bit signed integer 0x0000000E (decimal 14).

3.1.16 PIDSI_WORDCOUNT

The PIDSI_WORDCOUNT property is an instance of the **TypedPropertyValue** structure defined in section 2.15.

Property identifier: 0x0000000F

Property offset: 0x00000030 + 0x00000174 = 0x000001A4 (decimal 420)

The following table shows the binary contents of the structure representing the property.

Struc	ture c	ontent	ts													
	x0	x1	x2	х3	x4	x5	x6	x7	x8	x9	хA	xВ	хC	хD	хE	xF
00x	03	00	00	00	E5	0D	00	00								

Type (2 bytes at offset 420): The type of property represented in the packet; the type is identified as the **PropertyType** enumeration value VT_I4 (0x0003).

Padding (2 bytes at offset 422): Set to zero, as required.

Value (4 bytes at offset 424): The 32-bit signed integer 0x00000DE5 (decimal 3,557).

3.1.17 PIDSI_CHARCOUNT

The PIDSI_CHARCOUNT property is an instance of the **TypedPropertyValue** structure defined in section 2.15.

Property identifier: 0x00000010

Property offset: 0x00000030 + 0x0000017C = 0x000001AC (decimal 428)

The following table shows the binary contents of the structure representing the property.

Struc	ture c	ontent	ts													
	x0	x1	x2	х3	x4	x5	х6	x7	x8	x9	хA	хВ	хC	хD	хE	хF
00x	03	00	00	00	38	4F	00	00								

Type (2 bytes at offset 428): The type of property represented in the packet; the type is identified as the **PropertyType** enumeration value VT_I4 (0x0003).

Padding (2 bytes at offset 430): Set to zero, as required.

Value (4 bytes at offset 432): The 32-bit signed integer 0x00004F38 (decimal 20,280).

3.1.18 PIDSI_DOC_SECURITY

The PIDSI_DOC_SECURITY property is an instance of the **TypedPropertyValue** structure defined in section 2.15.

Property identifier: 0x00000013

Property offset: 0x00000030 + 0x00000184 = 0x000001B4 (decimal 436)

The following table shows the binary contents of the structure representing the property.

Stru	cture c	onten	ts													
	x0	x1	x2	х3	x4	x5	x6	x7	x8	x9	хA	хB	хC	хD	хE	xF
00x	03	00	00	00	00	00	00	00								

Type (2 bytes at offset 436): The type of property represented in the packet; the type is identified as the **PropertyType** enumeration value VT_I4 (0x0003).

Padding (2 bytes at offset 438): Set to zero, as required.

Value (4 bytes at offset 440): The 32-bit signed integer 0x00000000, indicating that no access control is suggested by the application used to create the document.

3.2 PropertyBag Property Set

This section demonstrates the usage of some of the capabilities of OLEPS that are not used in SummaryInformation property sets (as described in section 3.1). The example is a PropertyBag property set, which an application has used to persist object state in an application-specific manner. The example property set uses the non-simple property set format and is stored using the Alternate Stream Binding.

The file with which the property set is associated has two alternate streams: "{4c8cc155-6c1e-11d1-8e41-00c04fb9386d}" and "Docf_\005Bagaaqy23kudbhchAaq5u2chNd".

3.2.1 Control Stream ("{4c8cc155-6c1e-11d1-8e41-00c04fb9386d}")

The following table shows the binary contents of the control stream, which is required for a file containing one or more property sets stored using the <u>alternate stream binding</u>. This stream is identified by its name, "{4c8cc155-6c1e-11d1-8e41-00c04fb9386d}", as specified in section <u>2.24.3</u>.

Strea	m con	tents														
	x0	x1	x2	х3	x4	x5	х6	x7	x8	x9	хA	хВ	хC	хD	хE	xF
00x	00	00	00	00	00	00	00	00								

Reserved1 (2 bytes at offset 0): Set to zero, as required.

Reserved2 (2 bytes at offset 2): Set to zero, as required.

ApplicationState (4 bytes at offset 4): Set to zero, indicating that the application did not provide a value.

CLSID (0 bytes): Absent, indicating that the application did not provide a value.

3.2.2 PropertyBag Stream ("Docf_\005Bagaaqy23kudbhchAaq5u2chNd")

This stream contains the <u>non-simple property set storage format</u> representing the <u>PropertyBag</u> property set (as described in section 3.2). The FMTID of the property set, FMTID_PropertyBag ($\{20001801-5DE6-11D1-8E38-00C04FB9386D\}$), as well as the fact that it is a non-simple property set, are indicated by its name, "Docf_\005Bagaaqy23kudbhchAaq5u2chNd", as specified in section 2.24.5.

The stream's contents are in the format of a compound file (see [MS-CFB] for details). For brevity, the binary contents of this stream are omitted here. The compound file stored in this alternate stream represents a storage with the following elements:

- A stream named "CONTENTS"
- A stream named "prop6"
- A storage named "prop12"

The associated CLSID of the root storage is $\{994BFF53\text{-}DDF9\text{-}42AD\text{-}A56A\text{-}FFEA3617AC16}\}$, which, as specified in section 2.22, is the associated CLSID of the property set. This value was set by the application and is not recognized by OLEPS implementations.

3.2.2.1 "CONTENTS" Stream

The following table shows the binary contents of the "CONTENTS" stream.

Strea	m con	tents														
	x0	x1	x2	х3	x4	x5	x6	x7	x8	x9	хA	хВ	хC	хD	хE	xF
00x	FE	FF	01	00	06	00	02	00	53	FF	4B	99	F9	DD	AD	42
01x	A5	6A	FF	EA	36	17	AC	16	01	00	00	00	01	18	00	20
02x	E6	5D	D1	11	8E	38	00	C0	4F	В9	38	6D	30	00	00	00
03x	DC	01	00	00	0A	00	00	00	01	00	00	00	58	00	00	00
04x	00	00	00	80	60	00	00	00	01	00	00	80	68	00	00	00
05x	00	00	00	00	70	00	00	00	04	00	00	00	38	01	00	00

Strea	m con	tents														
06x	06	00	00	00	4C	01	00	00	07	00	00	00	70	01	00	00
07x	0C	00	00	00	7C	01	00	00	27	00	00	00	94	01	00	00
08x	92	00	00	00	C0	01	00	00	02	00	00	00	В0	04	00	00
09x	13	00	00	00	00	00	09	08	13	00	00	00	01	00	00	00
0Ax	06	00	00	00	04	00	00	00	0E	00	00	00	44	00	69	00
0Bx	73	00	70	00	6C	00	61	00	79	00	33	00	6F	00	6C	00
0Cx	6F	00	75	00	72	00	00	00	06	00	00	00	09	00	00	00
0Dx	4D	00	79	00	53	00	74	00	72	00	65	00	61	00	6D	00
0Ex	00	00	00	00	07	00	00	00	0B	00	00	00	50	00	72	00
0Fx	69	00	63	00	65	00	28	00	47	00	42	00	50	00	29	00
10x	00	00	00	00	0C	00	00	00	09	00	00	00	4D	00	79	00
11x	53	00	74	00	6F	00	72	00	61	00	67	00	65	00	00	00
12x	27	00	00	00	0E	00	00	00	43	00	61	00	73	00	65	00
13x	53	00	65	00	6E	00	73	00	69	00	74	00	69	00	76	00
14x	65	00	00	00	92	00	00	00	0E	00	00	00	43	00	41	00
15x	53	00	45	00	53	00	45	00	4E	00	53	00	49	00	54	00
16x	49	00	56	00	45	00	00	00	08	00	00	00	0A	00	00	00
17x	47	00	72	00	65	00	79	00	00	00	00	00	49	00	00	00
18x	CA	84	95	F9	23	CA	0B	47	83	94	22	01	77	90	7A	AD
19x	0C	00	00	00	70	00	72	00	6F	00	70	00	36	00	00	00
1Ax	49	00	00	00	00	50	14	00	00	00	00	00	45	00	00	00
1Bx	0E	00	00	00	70	00	72	00	6F	00	70	00	31	00	32	00
1Cx	00	00	00	00	10	20	00	00	10	00	00	00	02	00	00	00
1Dx	03	00	00	00	FF	FF	FF	FF	05	00	00	00	00	00	00	00
1Ex	03	F8	14	17	12	87	45	29	25	11	33	56	79	A2	9C	00
1Fx	0C	10	00	00	02	00	00	00	11	00	00	00	A9	00	00	00
20x	14	00	00	00	A9	00	76	99	3B	22	10	9C				

The stream contains a PropertySetStream packet, with the following field values:

Note Field offsets in this example are calculated from the beginning of the PropertySetStream packet.

ByteOrder (2 bytes at offset 0): 0xFFFE, as required.

Version (2 bytes at offset 2): 0x0001, indicating that this is a version 1 property set. This value was set by the OLEPS implementation, because the application used the following features not supported by version 0 property sets:

- A property of type VT_ARRAY | VT_I1 (0x2010).
- The Behavior property.

SystemIdentifier (4 bytes at offset 4): 0x00020006, which is the operating system identifier.<10>

CLSID (16 bytes at offset 8): {994BFF53-DDF9-42AD-A56A-FFEA3617AC16}. This is the same value as the associated CLSID of the storage in which this property set is stored.

NumPropertySets (4 bytes at offset 24): 0x00000001, which indicates that there is only one property set in this stream (as required, because this is not the special case of FMTID DocSummaryInformation/FMTID UserDefinedProperties).

FMTID 0 (16 bytes at offset 28): FMTID_PropertyBag ({20001801-5DE6-11D1-8E38-00C04FB9386D}).

Offset 0 (4 bytes at offset 44): 0x00000030, the offset from the beginning of this structure to the beginning of the field **PropertySet 0**.

FMTID 1 (0 bytes): Absent, as required for a PropertySetStream with only one property set.

Offset 1 (0 bytes): Absent, as required for a PropertySetStream with only one property set.

PropertySet 0 (396 bytes at offset 48): A <u>PropertySet</u> packet (consists of the remainder of the stream contents).

The field **PropertySet 0** has the following subfield values:

Size (4 bytes at offset 48): 0x000001DC (decimal 496).

NumProperties (4 bytes at offset 52): 0x0000000A (decimal 10).

PropertyIdentifierAndOffset 0–9 (80 bytes total at offset 56): This consists of the following sequence of PropertyIdentifierAndOffset packets.

PropertyIdentifier	Offset
0x0000001 (property identifier for the CodePage property)	0x00000058
0x80000000 (property identifier for the <u>Locale property</u>)	0x0000060
0x80000001 (property identifier for the <u>Behavior property</u>)	0x00000068
0x00000000 (property identifier for the <u>Dictionary property</u>)	0x0000070
0×00000004	0x00000138
0×00000006	0x0000014C
0x00000007	0x00000170

PropertyIdentifier	Offset
0x0000000c	0x0000017C
0x00000027	0x00000194
0x00000092	0x000001C0

Property 0–9 (496 bytes total at offset 136): A sequence of 10 <u>TypedPropertyValue</u> packets, except the Dictionary property, which is a <u>Dictionary</u> packet, as described in section <u>3.2.2.1.4</u>.

3.2.2.1.1 CodePage

The CodePage property is an instance of the **TypedPropertyValue** structure defined in section 2.15.

Property identifier: 0x00000001

Property offset: 0x00000030 + 0x00000058 = 0x00000088 (decimal 136)

The following table shows the binary contents of the structure representing the property.

Struc	ture c	onten	ts													
	x0	x1	x2	х3	x4	x5	х6	x7	x8	x9	хA	хВ	хC	хD	хE	хF
00x	02	00	00	00	В0	04	00	00								

Type (2 bytes at offset 136): The type of property represented in the packet; the type is identified as the **PropertyType** enumeration value VT_I2 (0x0002).

Padding (2 bytes at offset 138): Set to zero, as required.

Value (4 bytes at offset 140): The 2-byte signed integer 0x04B0 (decimal 1200) followed by 2 bytes of zero padding as required. This value is CP_WINUNICODE, which indicates that CodePageString packets in this property set are encoded as arrays of 16-bit Unicode characters.

3.2.2.1.2 Locale

The Locale property is an instance of the **TypedPropertyValue** structure defined in section 2.15.

Property identifier: 0x80000000

Property offset: 0x00000030 + 0x00000060 = 0x00000090 (decimal 144)

Struc	ture c	ontent	ts													
	x0	x1	x2	х3	x4	x5	х6	x7	x8	x9	хA	xВ	хС	хD	хE	xF
00x	13	00	00	00	00	00	09	08								

Type (2 bytes at offset 144): The type of property represented in the packet; the type is identified as the **PropertyType** enumeration value VT_UI4 (0x0013).

Padding (2 bytes at offset 146): Set to zero, as required.

Value (4 bytes at offset 148): The 4-byte unsigned integer 0x08090000. This value encodes the Language ID 0x0809 (en-GB) and Sort ID 0x0 (SORT_DEFAULT), as specified in [MS-LCID] section 2.2.

3.2.2.1.3 Behavior

The Behavior property is an instance of the **TypedPropertyValue** structure defined in section 2.15.

Property identifier: 0x80000001

Property offset: 0x00000030 + 0x00000068 = 0x00000098 (decimal 152)

The following table shows the binary contents of the structure representing the property.

Struc	ture c	ontent	ts													
	x0	x1	x2	х3	x4	x5	х6	x7	x8	x9	хA	хB	хC	хD	хE	хF
00x	13	00	00	00	01	00	00	00								

Type (2 bytes at offset 152): The type of property represented in the packet; the type is identified as the **PropertyType** enumeration value VT_UI4 (0x0013).

Padding (2 bytes at offset 154): Set to zero, as required.

Value (4 bytes at offset 156): The 4-byte unsigned integer 0x00000001, indicating that property names are case-sensitive.

3.2.2.1.4 Dictionary

The Dictionary property is an instance of the **Dictionary** structure defined in section 2.17.

Property identifier: 0x00000000

Property offset: 0x00000030 + 0x00000070 = 0x0000000A0 (decimal 160)

Struc	ture c	ontent	ts													
	x0	x1	x2	х3	x4	x5	х6	x7	x8	x9	хA	хВ	хC	хD	хE	xF
00x	06	00	00	00	04	00	00	00	0E	00	00	00	44	00	69	00
01x	73	00	70	00	6C	00	61	00	79	00	33	00	6F	00	6C	00
02x	6F	00	75	00	72	00	00	00	06	00	00	00	09	00	00	00
03x	4D	00	79	00	53	00	74	00	72	00	65	00	61	00	6D	00
04x	00	00	00	00	07	00	00	00	0B	00	00	00	50	00	72	00

Struc	ture c	ontent	:s													
05x	69	00	63	00	65	00	28	00	47	00	42	00	50	00	29	00
06x	00	00	00	00	0C	00	00	00	0A	00	00	00	4D	00	79	00
07x	53	00	74	00	6F	00	72	00	61	00	67	00	65	00	00	00
08x	27	00	00	00	0E	00	00	00	43	00	61	00	73	00	65	00
09x	53	00	65	00	6E	00	73	00	69	00	74	00	69	00	76	00
0Ax	65	00	00	00	92	00	00	00	0E	00	00	00	43	00	41	00
0Bx	53	00	45	00	53	00	45	00	4E	00	53	00	49	00	54	00
0Cx	49	00	56	00	45	00	00	00								

NumEntries (4 bytes at offset 160): 0x00000006.

Entry 0–5 (196 bytes total at offset 164): A sequence of six <u>DictionaryEntry</u> packets as described in sections 3.2.2.1.4.1 through 3.2.2.1.4.6.

The Dictionary property set assigns property names to each of its properties (except the <u>Special properties</u>, which cannot have property names).

PropertyIdentifier	Name	Section
0x00000004	DisplayColour	Dictionary Entry 0 (section 3.2.2.1.4.1)
0x00000006	MyStream	Dictionary Entry 1 (section 3.2.2.1.4.2)
0x00000007	Price(GBP)	Dictionary Entry 2 (section 3.2.2.1.4.3)
0x000000c	MyStorage	Dictionary Entry 3 (section 3.2.2.1.4.4)
0x00000027	CaseSensitive	Dictionary Entry 4 (section 3.2.2.1.4.5)
0x00000092	CASESENSITIVE	Dictionary Entry 5 (section 3.2.2.1.4.6)

Note that two of these properties have names that are equal when compared in a manner that ignores case sensitivity ("CaseSensitive" and "CASESENSITIVE"). This equality is valid because the Dictionary property set's <u>Behavior property</u> has the value 0x00000001; otherwise, this would be invalid.

3.2.2.1.4.1 Dictionary Entry 0

Entry 0 of the <u>Dictionary (section 3.2.2.1.4)</u> property is an instance of the **DictionaryEntry** structure defined in section $\underline{2.16}$.

Entry offset: 0x000000A4 (decimal 164)

Struc	ture c	ontent	ts													
	x0	x1	x2	х3	x4	x5	х6	x7	x8	x9	хA	хB	хC	хD	хE	xF

Struc	ture c	ontent	ts													
00x	04	00	00	00	0E	00	00	00	44	00	69	00	73	00	70	00
	00x 6C 00								D		i		S		р	
00x	6C	00	61	00	79	00	33	00	6F	00	6C	00	6F	00	75	00
	I		а		У		С		0		ı		0		u	
02x	72	00	00	00												
	r			•												

PropertyIdentifier (4 bytes at offset 164): 0x00000004

Length (4 bytes at offset 168): 0x0000000E (decimal 14).

Name (28 bytes at offset 172): The null-terminated sequence of 16-bit Unicode characters, "DisplayColour".

3.2.2.1.4.2 Dictionary Entry 1

Entry 1 of the <u>Dictionary (section 3.2.2.1.4)</u> property is an instance of the **DictionaryEntry** structure defined in section 2.16.

Entry offset: 0x000000C8 (decimal 200)

The following table shows the binary contents of the structure representing the entry.

Struc	ture c	onten	ts													
	x0	x1	x2	x3	x4	x5	x6	x7	x8	x9	хA	хB	хC	хD	хE	хF
00x	06	00	00	00	09	00	00	00	4D	00	79	00	53	00	74	00
									М		У		S		t	
00x	72	00	65	00	61	00	6D	00	00	00	00	00				
	r		е		а		m									

PropertyIdentifier (4 bytes at offset 200): 0x00000006

Length (4 bytes at offset 204): 0x00000009.

Name (20 bytes at offset 208): The null-terminated sequence of 16-bit Unicode characters, "MyStream", padded with zeroes to a multiple of 4 bytes.

3.2.2.1.4.3 Dictionary Entry 2

Entry 2 of the <u>Dictionary (section 3.2.2.1.4)</u> property is an instance of the **DictionaryEntry** structure defined in section $\underline{2.16}$.

Entry offset: 0x000000E4 (decimal 228)

Struc	ture c	onten	ts													
	x0	x1	x2	х3	x4	x5	x6	x7	x8	x9	хA	хB	хC	хD	хE	хF
00x	07	00	00	00	0B	00	00	00	50	00	72	00	69	00	63	00
									Р		r		i		С	
00x	65	00	28	00	47	00	42	00	50	00	29	00	00	00	00	00
	е	·	(G	·	В		Р)	·		•		

PropertyIdentifier (4 bytes at offset 228): 0x00000007

Length (4 bytes at offset 232): 0x0000000B (decimal 11).

Name (24 bytes at offset 236): The null-terminated sequence of 16-bit Unicode characters, "Price(GBP)", padded with zeroes to a multiple of 4 bytes.

3.2.2.1.4.4 Dictionary Entry 3

Entry 3 of the <u>Dictionary (section 3.2.2.1.4)</u> property is an instance of the **DictionaryEntry** structure defined in section $\underline{2.16}$.

Entry offset: 0x00000104 (decimal 260)

The following table shows the binary contents of the structure representing the entry.

Struc	ture c	onten	ts													
	x0	x1	x2	х3	x4	x5	х6	x7	x8	x9	хA	хВ	хC	хD	хE	хF
00x	0C	00	00	00	0A	00	00	00	4D	00	79	00	53	00	74	00
									М		У		S		t	
00x	6F	00	72	00	61	00	67	00	65	00	00	00				
	0		r		а		g		е							

PropertyIdentifier (4 bytes at offset 260): 0x0000000C (decimal 12).

Length (4 bytes at offset 264): 0x0000000A (decimal 10).

Name (20 bytes at offset 268): The null-terminated sequence of 16-bit Unicode characters, "MyStorage".

3.2.2.1.4.5 Dictionary Entry 4

Entry 4 of the <u>Dictionary (section 3.2.2.1.4)</u> property is an instance of the **DictionaryEntry** structure defined in section 2.16.

Entry offset: 0x000000A4 (decimal 288)

Struc	ture c	ontent	ts													
	x0	x1	x2	x3	x4	x5	x6	x7	x8	x9	хA	хB	хC	хD	хE	хF
00x	27	00	00	00	0E	00	00	00	43	00	61	00	73	00	65	00
									С		a		S		е	
00x	53	00	65	00	6E	00	73	00	69	00	74	00	69	00	76	00
	S		е		n		S		i		t		i		٧	
02x	65	00	00	00												
	е															

PropertyIdentifier (4 bytes at offset 288): 0x00000027

Length (4 bytes at offset 292): 0x0000000E (decimal 14).

Name (28 bytes at offset 296): The null-terminated sequence of 16-bit Unicode characters, "CaseSensitive".

3.2.2.1.4.6 Dictionary Entry 5

Entry 5 of the <u>Dictionary (section 3.2.2.1.4)</u> property is an instance of the **DictionaryEntry** structure defined in section 2.16.

Entry offset: 0x00000144 (decimal 324)

The following table shows the binary contents of the structure representing the entry.

Struc	ture c	ontent	ts													
	x0	x1	x2	х3	x4	x5	x6	x7	x8	x9	хA	xВ	хC	хD	хE	хF
00x	92	00	00	00	0E	00	00	00	43	00	41	00	53	00	45	00
									С		Α		S		Е	
00x	53	00	45	00	4E	00	53	00	49	00	54	00	49	00	56	00
	S		Е		N		S		I		Т		I		V	
02x	45	00	00	00												
	Е															

PropertyIdentifier (4 bytes at offset 324): 0x00000092 (decimal 146).

Length (4 bytes at offset 328): 0x0000000E (decimal 14).

Name (28 bytes at offset 332): The null-terminated sequence of 16-bit Unicode characters, "CASESENSITIVE".

3.2.2.1.5 DisplayColour

The DisplayColour property is an instance of the **TypedPropertyValue** structure defined in section 2.15.

Property identifier: 0x00000004

Property offset: 0x00000030 + 0x00000138 = 0x00000168 (decimal 360)

The following table shows the binary contents of the structure representing the property.

Struc	ture c	onten	ts													
	x0	x1	x2	х3	x4	x5	х6	x7	x8	x9	хA	хВ	хC	хD	хE	хF
00x	08	00	00	00	0A	00	00	00	47	00	72	00	65	00	79	00
									G		r		е		У	
01x	00	00	00	00												

Type (2 bytes at offset 360): The type of property represented in the packet; the type is identified as the **PropertyType** enumeration value VT_BSTR (0x0008).

Padding (2 bytes at offset 362): Set to zero, as required.

Value: Value A <u>CodePageString</u> packet with the following subfields:

Size (4 bytes at offset 364): 0x00000A (decimal 10).

Characters (12 bytes at offset 368): The null-terminated sequence of 16-bit Unicode characters, "Grey", padded with zeroes to a multiple of 4 bytes.

3.2.2.1.6 MyStream

The MyStream property is an instance of the **TypedPropertyValue** structure defined in section 2.15.

Property identifier: 0x00000006

Property offset: $0 \times 00000030 + 0 \times 0000014C = 0 \times 0000017C$ (decimal 380)

The following table shows the binary contents of the structure representing the property.

Struc	ture c	onten	ts													
	x0	x1	x2	х3	x4	x5	х6	x7	x8	x9	хA	хB	хC	хD	хE	хF
00x	49	00	00	00	CA	84	95	F9	23	CA	0B	47	83	94	22	01
01x	77	90	7A	AD	0C	00	00	00	70	00	72	00	6F	00	70	00
									р		r		0		р	
02x	36	00	00	00												
	6															

Release: Friday, October 25, 2013

Type (2 bytes at offset 380): The type of property represented in the packet; the type is identified as the **PropertyType** enumeration value VT_VERSIONED_STREAM (0x0049).

Padding (2 bytes at offset 382): Set to zero, as required.

Value: A VersionedStream packet with the following subfields:

VersionGuid (16 bytes at offset 384): {F99584CA-CA23-470B-8394-220177907AAD}. This is an application-specific value that has no meaning to OLEPS implementations.

Size (4 bytes at offset 400): 0x0000000C (decimal 12).

Characters (12 bytes at offset 404): The null-terminated sequence of 16-bit Unicode characters, "prop6".

Note that the TypedPropertyValue packet representing this property does not contain the complete property value. The remainder of the property value is contained in the stream, "prop6".

3.2.2.1.7 Price(GBP)

The Price(GBP) property is an instance of the **TypedPropertyValue** structure defined in section 2.15.

Property identifier: 0x00000007

Property offset: 0x00000030 + 0x00000170 = 0x000001A0 (decimal 416)

The following table shows the binary contents of the structure representing the property.

Struc	ture c	onten	ts													
	x0	x1	x2	х3	x4	x5	x6	x7	x8	x9	хA	хB	хC	хD	хE	xF
00x	06	00	00	00	00	50	14	00	00	00	00	00				

Type (2 bytes at offset 416): The type of property represented in the packet; the type is identified as the **PropertyType** enumeration value VT_CY (0x0006).

Padding (2 bytes at offset 418): Set to zero, as required.

Value (8 bytes at offset 420): A <u>CURRENCY</u> packet with the value 133.1200 (presumably £133.12 based on the name of the property).

3.2.2.1.8 MyStorage

The MyStorage property is an instance of the **TypedPropertyValue** structure defined in section 2.15.

Property identifier: 0x0000000C

Property offset: $0 \times 00000030 + 0 \times 0000017C = 0 \times 000001AC$ (decimal 428)

The following table shows the binary contents of the structure representing the property.

Struc	ture c	ontent	ts													
	x0	x1	x2	х3	x4	x5	x6	x7	x8	x9	хA	хB	хC	хD	хE	xF

61 / 72

[MS-OLEPS] - v20131025

Object Linking and Embedding (OLE) Property Set Data Structures

Copyright © 2013 Microsoft Corporation.

Release: Friday, October 25, 2013

Struc	ture c	ontent	ts													
01x	45	00	00	00	0E	00	00	00	70	00	72	00	6F	00	70	00
									р		r		0		р	
02x	31	00	32	00	00	00	00	00								
	1		2													

Type (2 bytes at offset 428): The type of property represented in the packet; the type is identified as the **PropertyType** enumeration value VT_STORED_OBJECT (0x0045).

Padding (2 bytes at offset 430): Set to zero, as required.

Value: An IndirectPropertyName packet with the following subfields:

Size (4 bytes at offset 432): 0x0000000E (decimal 14).

Characters (16 bytes at offset 436): The null-terminated sequence of 16-bit Unicode characters, "prop12", padded with zeroes to a multiple of 4 bytes.

Note that the TypedPropertyValue packet representing this property does not contain the property value. The property value is contained in the storage, "prop12".

3.2.2.1.9 CaseSensitive Mixed Case

The CaseSensitive property is an instance of the **TypedPropertyValue** structure defined in section 2.15.

Property identifier: 0x00000027

Property offset: 0x00000030 + 0x00000194 = 0x000001C4 (decimal 452)

The following table shows the binary contents of the structure representing the property.

Struc	Structure contents															
	x0	x1	x2	х3	x4	x5	х6	x7	x8	x9	хA	хВ	хC	хD	хE	хF
00x	10	20	00	00	10	00	00	00	02	00	00	00	03	00	00	00
01x	FF	FF	FF	FF	05	00	00	00	00	00	00	00	03	F8	14	17
02x	12	87	45	29	25	11	33	56	79	A2	9C	00				

Type (2 bytes at offset 452): The type of property represented in the packet; the type is identified as the **PropertyType** enumeration value VT ARRAY | VT I1 (0x2010).

Padding (2 bytes at offset 454): Set to zero, as required.

Value: An <u>ArrayHeader</u> followed by a sequence of 1-byte signed integers, followed by zero padding to a total length that is a multiple of 4 bytes. The ArrayHeader has the following subfields:

Type (4 bytes at offset 456): 0x00000010, the value obtained by clearing the VT_ARRAY (0x2000) bit of the Type field.

NumDimensions (4 bytes at offset 460): 0x00000002.

Dimension 0-1 (16 bytes total at offset 464): A sequence of <u>ArrayDimension</u> packets described as follows.

Dime	Dimension 0 contents															
	x 0	x 1	x 2	х 3	х 4	x 5	х 6	x 7	х 8	х 9	X A	x B	x C	x D	x E	x F
00 x	0 3	0 0	0 0	0 0	FF	FF	FF	FF								

Size (4 bytes at offset 464): 0x00000003.

IndexOffset (4 bytes at offset 468): 0xFFFFFFF (decimal -1).

Dime	Dimension 1 contents															
	x 0	x 1	x 2	х 3	х 4	x 5	х 6	x 7	х 8	х 9	X A	x B	x C	x D	x E	x F
00 x	0 5	0 0	0 0	0 0	0	0 0	0 0	0								

Size (4 bytes at offset 472): 0x00000005.

IndexOffset (4 bytes at offset 476): 0x00000000.

Scalar values 0-14 (16 bytes total at offset 480): The total number of scalar values in the array property is $3 \times 5 = 15$.

A sequence of 15 1-byte signed integers, padded with zeroes to a multiple of 4 bytes. The arrangement of the integer sequence in the array is shown in the following table.

	Dimension 1	Dimension 1	Dimension 1	Dimension 1	Dimension 1
	(index 0)	(index 1)	(index 2)	(index 3)	(index 4)
Dimension 0 (index -1)	0x03	0xF8 (decimal -8)	0x14 (decimal 20)	0x17 (decimal 23)	0x12 (decimal 18)
Dimension 0 (index 0)	0x87	0x45	0x29	0x25	0x11
	(decimal -121)	(decimal 69)	(decimal 41)	(decimal 37)	(decimal 17)
Dimension 0 (index 1)	0x33	0x56	0x79	0xA2	0x9C
	(decimal 51)	(decimal 86)	(decimal 121)	(decimal -94)	(decimal -100)

3.2.2.1.10 CASESENSITIVE All Uppercase

The CASESENSITIVE All Uppercase property is an instance of the **TypedPropertyValue** structure defined in section 2.15.

Property identifier: 0x00000092

Property offset: 0x00000030 + 0x000001C0 = 0x000001F0 (decimal 496)

The following table shows the binary contents of the structure representing the property.

Struc	Structure contents															
	x0	x1	x2	х3	x4	x5	х6	x7	x8	x9	хA	хВ	хC	хD	хE	хF
00x	0C	10	00	00	02	00	00	00	11	00	00	00	A9	00	00	00
01x	14	00	00	00	A9	00	76	99	3B	22	10	9C				

Type (2 bytes at offset 496): The type of property represented in the packet; the type is identified as the **PropertyType** enumeration value VT_VECTOR | VT_VARIANT (0x100C).

Padding (2 bytes at offset 498): Set to zero, as required.

Value: A <u>VectorHeader</u> followed by a sequence of TypedPropertyValue packets. The VectorHeader has the following subfield:

Length (4 bytes at offset 500): 0x00000002.

Scalar values 0-1 (20 bytes total at offset 504): This includes the following sequence of TypedPropertyValue packets.

Value	Value 0 contents															
	x0	x1	x2	х3	x4	x5	х6	x7	x8	x9	хA	хB	хC	хD	хE	xF
00x	11	00	00	00	A9	00	00	00								

Type (2 bytes at offset 504): The type of property represented in the packet; the type is identified as the **PropertyType** enumeration value VT_UI1 (0x0011).

Padding (2 bytes at offset 506): Set to zero, as required.

Value (4 bytes at offset 508): The 1-byte unsigned integer 0xA9 (decimal 169), padded with zeroes to a multiple of 4 bytes.

Value	1 co	ntents	5													
	x0	x1	x2	х3	x4	x5	х6	x7	x8	x9	хA	хB	хC	хD	хE	хF
00x	14	00	00	00	A9	00	76	99	3B	22	10	9C				

Type (2 bytes at offset 512): The type of property represented in the packet; the type is identified as the **PropertyType** enumeration value VT_I8 (0x0014).

Padding (2 bytes at offset 514): Set to zero, as required.

Value (8 bytes at offset 516): The 8-byte signed integer 0x9C10223B997600A9 (decimal -7201218164792360791).

3.2.2.2 "prop6" Stream

This stream contains the stream portion of the VT_VERSIONED_STREAM property, "MyStream" (<u>PropertyIdentifier</u> 0x00000006). For brevity, the contents of the stream are omitted here.

3.2.2.3 "prop12" Storage

This storage contains the value of the VT_STORED_OBJECT property, "MyStorage" (<u>PropertyIdentifier</u> 0x000000C). This storage contains an application-specific representation of an object. For brevity, the contents of the storage are omitted here.

4 Security Considerations	
None.	

5 Appendix A: Product Behavior

The information in this specification is applicable to the following Microsoft products or supplemental software. References to product versions include released service packs:

- Windows NT 4.0 operating system
- Windows 2000 operating system
- Windows XP operating system
- Windows Server 2003 operating system
- Windows Vista operating system
- Windows Server 2008 operating system
- Windows 7 operating system
- Windows Server 2008 R2 operating system
- Windows 8 operating system
- Windows Server 2012 operating system
- Windows 8.1 operating system
- Windows Server 2012 R2 operating system

Exceptions, if any, are noted below. If a service pack or Quick Fix Engineering (QFE) number appears with the product version, behavior changed in that service pack or QFE. The new behavior also applies to subsequent service packs of the product unless otherwise specified. If a product edition appears with the product version, behavior is different in that product edition.

Unless otherwise specified, any statement of optional behavior in this specification that is prescribed using the terms SHOULD or SHOULD NOT implies product behavior in accordance with the SHOULD or SHOULD NOT prescription. Unless otherwise specified, the term MAY implies that the product does not follow the prescription.

<1> Section 2.5: Windows presents properties with PropertySet VT_LPSTR (0x001E) to applications as null-terminated string values such that the application cannot reliably detect the presence of trailing null characters or any characters following the first embedded null character. Properties with PropertyType VT_BSTR (0x0008) are presented to the application as a value of type BSTR (for more information, see [MS-DTYP] section 2.2.5), which is an explicitly-sized string type, and in which an application can detect these characters. Identical behavior also applies to scalar values of type VT_LPSTR or VT_BSTR, respectively, when these values are part of a vector or array property type.

<2> Section 2.18.2: Windows enables applications creating a property set to select whether a property set is Unicode, in which case the CodePage property is CP_WINUNICODE (0x04B0). Alternatively, it can select ANSI, in which case the CodePage property is the current ANSI code page identifier for the system.

<3> Section 2.18.3: Windows always selects the current user's default locale for the <u>Locale property</u>.

<4> Section 2.21: Different versions of Windows limit the size of a PropertySetStream packet as follows.

Windows version	Limit (bytes)
Windows NT	262,144
Windows 2000	1,048,576
Windows XP	1,048,576
Windows XP SP2	1,048,576
Windows XP SP3	2,097,152
Windows Server 2003 with SP1	1,048,576
Windows Server 2003 SP2	2,097,152
Windows Vista	2,097,152
Windows Server 2008	2,097,152
Windows 7	2,097,152
Windows Server 2008 R2	2,097,152
Windows 8	2,097,152
Windows Server 2012	2,097,152
Windows 8.1	2,097,152
Windows Server 2012 R2	2,097,152

<5> Section 2.21: Windows NT does not support version 1 property sets.

<6> Section 2.21: Different versions of Windows write the SystemIdentifier field as follows.

Windows version	SystemIdentifier
Windows	0x00020004
Windows 2000	0x00020005
Windows XP	0x00020105
Windows Server 2003	0x00020205
Windows Vista	0x00020006
Windows Server 2008	0x00020006
Windows 7	0x00020106
Windows Server 2008 R2	0x00020106
Windows 8	0x00020106

Windows version	SystemIdentifier
Windows Server 2012	0x00020106
Windows 8.1	0x00020106
Windows Server 2012 R2	0x00020106

<7> Section 2.23: Windows provides a mechanism for applications to store property sets in an arbitrary application-provided stream container or storage container.

<8> Section 2.23: Windows converts the mapped characters in positions 0, 8, 16, and 24 to uppercase.

<9> Section 2.24: The following versions of Windows support the alternate stream binding for files on NTFS volumes:

- Windows 2000
- Windows XP
- Windows Server 2003
- Windows Vista
- Windows Server 2008
- Windows 7
- Windows Server 2008 R2
- Windows 8
- Windows Server 2012
- Windows 8.1
- Windows Server 2012 R2

<10> Section 3.2.2.1: 0x00020006 is the SystemIdentifier written by Windows Vista. 0x00020106 is the SystemIdentifier written by Windows 7, Windows 8, and Windows 8.1.

6 Change Tracking

This section identifies changes that were made to the [MS-OLEPS] protocol document between the August 2013 and November 2013 releases. Changes are classified as New, Major, Minor, Editorial, or No change.

The revision class **New** means that a new document is being released.

The revision class **Major** means that the technical content in the document was significantly revised. Major changes affect protocol interoperability or implementation. Examples of major changes are:

- A document revision that incorporates changes to interoperability requirements or functionality.
- An extensive rewrite, addition, or deletion of major portions of content.
- The removal of a document from the documentation set.
- Changes made for template compliance.

The revision class **Minor** means that the meaning of the technical content was clarified. Minor changes do not affect protocol interoperability or implementation. Examples of minor changes are updates to clarify ambiguity at the sentence, paragraph, or table level.

The revision class **Editorial** means that the language and formatting in the technical content was changed. Editorial changes apply to grammatical, formatting, and style issues.

The revision class **No change** means that no new technical or language changes were introduced. The technical content of the document is identical to the last released version, but minor editorial and formatting changes, as well as updates to the header and footer information, and to the revision summary, may have been made.

Major and minor changes can be described further using the following change types:

- New content added.
- Content updated.
- Content removed.
- New product behavior note added.
- Product behavior note updated.
- Product behavior note removed.
- New protocol syntax added.
- Protocol syntax updated.
- Protocol syntax removed.
- New content added due to protocol revision.
- Content updated due to protocol revision.
- Content removed due to protocol revision.
- New protocol syntax added due to protocol revision.

- Protocol syntax updated due to protocol revision.
- Protocol syntax removed due to protocol revision.
- New content added for template compliance.
- Content updated for template compliance.
- Content removed for template compliance.
- Obsolete document removed.

Editorial changes are always classified with the change type Editorially updated.

Some important terms used in the change type descriptions are defined as follows:

- **Protocol syntax** refers to data elements (such as packets, structures, enumerations, and methods) as well as interfaces.
- Protocol revision refers to changes made to a protocol that affect the bits that are sent over the wire.

The changes made to this document are listed in the following table. For more information, please contact protocol@microsoft.com.

Section	Tracking number (if applicable) and description	Major change (Y or N)	Change type
3.1.1 CodePage Property	67632 Updated the description of the Value field to clarify the byte contents.	N	Content updated.
3.1.7 PIDSI TEMPLATE	67642 Revised the value of the Size subfield of the Value field to 0x0000000C.	N	Content updated.
3.2.2.1 "CONTENTS" Stream	67636 Revised the value of the CONTENTS stream starting from index 01x, xC through 02x, xB.	N	Content updated.
3.2.2.1.1 CodePage	67632 Updated the description of the Value field to clarify the byte contents.	N	Content updated.

7 Index

Α	Overview (synopsis) 9
Applicability 10 Array property types 21 ArrayDimension packet 23 ArrayHeader packet 23 B Bindings - standard 36 BLOB packet 19	Product behavior 67 Property set formats - well-known 37 Property types array 21 vector 21 PropertyBag property set 50 PropertyIdentifierAndOffset packet 30 PropertySet packet 30 PropertySet Packet 30
Change tracking 70 ClipboardData packet 20 CodePageString packet 17 ControlStream packet 36 CURRENCY packet 17	R References informative 9 normative 8 Relationship to protocols and other structures 10
DATE packet 17 DECIMAL packet 18 Dictionary packet 28 DictionaryEntry packet 28 E	S Security 66 Special properties 29 Standard bindings 36 Structures 12 SummaryInformation property set 39
Examples PropertyBag property set 50 SummaryInformation property set 39 F Fields - vendor-extensible 11 FILETIME packet 19 Formats - property set 37 G	T Tracking changes 70 TypedPropertyValue packet 24 U UnicodeString packet 18 V
Glossary 7 GUID packet 20 I Informative references 9	Vector property types 21 VectorHeader packet 22 Vendor-extensible fields 11 VersionedStream packet 21 Versioning 10
Introduction 7 L Localization 10	Well-known property set formats 37
N Normative references 8 O	

Release: Friday, October 25, 2013