#### **Intellectual Property Rights Notice for Open Specifications Documentation**

- Technical Documentation. Microsoft publishes Open Specifications documentation for protocols, file formats, languages, standards as well as overviews of the interaction among each of these technologies.
- **Copyrights.** This documentation is covered by Microsoft copyrights. Regardless of any other terms that are contained in the terms of use for the Microsoft website that hosts this documentation, you may make copies of it in order to develop implementations of the technologies described in the Open Specifications and may distribute portions of it in your implementations using these technologies or your documentation as necessary to properly document the implementation. You may also distribute in your implementation, with or without modification, any schema, IDL's, or code samples that are included in the Open Specifications.
- **No Trade Secrets.** Microsoft does not claim any trade secret rights in this documentation.
- Patents. Microsoft has patents that may cover your implementations of the technologies described in the Open Specifications. Neither this notice nor Microsoft's delivery of the documentation grants any licenses under those or any other Microsoft patents. However, a given Open Specification may be covered by Microsoft <u>Open Specification Promise</u> or the <u>Community Promise</u>. If you would prefer a written license, or if the technologies described in the Open Specifications are not covered by the Open Specifications Promise or Community Promise, as applicable, patent licenses are available by contacting <u>iplq@microsoft.com</u>.
- Trademarks. The names of companies and products contained in this documentation may be covered by trademarks or similar intellectual property rights. This notice does not grant any licenses under those rights. For a list of Microsoft trademarks, visit www.microsoft.com/trademarks.
- Fictitious Names. The example companies, organizations, products, domain names, email addresses, logos, people, places, and events depicted in this documentation are fictitious. No association with any real company, organization, product, domain name, email address, logo, person, place, or event is intended or should be inferred.

**Reservation of Rights.** All other rights are reserved, and this notice does not grant any rights other than specifically described above, whether by implication, estoppel, or otherwise.

**Tools.** The Open Specifications do not require the use of Microsoft programming tools or programming environments in order for you to develop an implementation. If you have access to Microsoft programming tools and environments you are free to take advantage of them. Certain Open Specifications are intended for use in conjunction with publicly available standard specifications and network programming art, and assumes that the reader either is familiar with the aforementioned material or has immediate access to it.

[MS-CSVP] — v20140502 Failover Cluster: Setup and Validation Protocol (ClusPrep)

Copyright © 2014 Microsoft Corporation.

# **Revision Summary**

Date	Revision History	Revision Class	Comments
01/25/2008	0.1	Major	MCPP Milestone RSAT Initial Availability
03/14/2008	0.1.1	Editorial	Revised and edited the technical content.
05/16/2008	0.1.2	Editorial	Revised and edited the technical content.
06/20/2008	1.0	Major	Updated and revised the technical content.
07/25/2008	1.0.1	Editorial	Revised and edited the technical content.
08/29/2008	1.0.2	Editorial	Revised and edited the technical content.
10/24/2008	1.1	Minor	Updated the technical content.
12/05/2008	2.0	Major	Updated and revised the technical content.
01/16/2009	2.0.1	Editorial	Revised and edited the technical content.
02/27/2009	3.0	Major	Updated and revised the technical content.
04/10/2009	4.0	Major	Updated and revised the technical content.
05/22/2009	5.0	Major	Updated and revised the technical content.
07/02/2009	6.0	Major	Updated and revised the technical content.
08/14/2009	6.0.1	Editorial	Revised and edited the technical content.
09/25/2009	6.1	Minor	Updated the technical content.
11/06/2009	7.0	Major	Updated and revised the technical content.
12/18/2009	8.0	Major	Updated and revised the technical content.
01/29/2010	9.0	Major	Updated and revised the technical content.
03/12/2010	10.0	Major	Updated and revised the technical content.
04/23/2010	10.0.1	Editorial	Revised and edited the technical content.
06/04/2010	11.0	Major	Updated and revised the technical content.
07/16/2010	11.0	No change	No changes to the meaning, language, or formatting of the technical content.
08/27/2010	11.0	No change	No changes to the meaning, language, or formatting of the technical content.
10/08/2010	11.0	No change	No changes to the meaning, language, or formatting of the technical content.
11/19/2010	11.0	No change	No changes to the meaning, language, or formatting of

[MS-CSVP] — v20140502 Failover Cluster: Setup and Validation Protocol (ClusPrep)

Copyright © 2014 Microsoft Corporation.

Date	Revision History	Revision Class	Comments
			the technical content.
01/07/2011	11.0	No change	No changes to the meaning, language, or formatting of the technical content.
02/11/2011	12.0	Major	Significantly changed the technical content.
03/25/2011	13.0	Major	Significantly changed the technical content.
05/06/2011	13.0	No change	No changes to the meaning, language, or formatting of the technical content.
06/17/2011	13.1	Minor	Clarified the meaning of the technical content.
09/23/2011	14.0	Major	Significantly changed the technical content.
12/16/2011	15.0	Major	Significantly changed the technical content.
03/30/2012	16.0	Major	Significantly changed the technical content.
07/12/2012	17.0	Major	Significantly changed the technical content.
10/25/2012	18.0	Major	Significantly changed the technical content.
01/31/2013	18.0	No change	No changes to the meaning, language, or formatting of the technical content.
08/08/2013	19.0	Major	Significantly changed the technical content.
11/14/2013	20.0	Major	Significantly changed the technical content.
02/13/2014	20.0	No change	No changes to the meaning, language, or formatting of the technical content.
05/15/2014	20.0	No change	No changes to the meaning, language, or formatting of the technical content.

# Contents

1 Introduction	9
1.1 Glossary	9
1.2 References	
1.2.1 Normative References	10
1.2.2 Informative References	11
1.3 Overview	
1.4 Relationship to Other Protocols	12
1.5 Prerequisites/Preconditions	
1.6 Applicability Statement	12
1.7 Versioning and Capability Negotiation	12
1.8 Vendor-Extensible Fields	12
1.9 Standards Assignments	12
2 Messages	
2.1 Transport	
2.2 Common Data Types	
2.2.1 CPREP_DISKID_ENUM	
2.2.2 CPREP_DISKID	
2.2.3 DiskStackType	
2.2.4 CPREP_SCSI_ADDRESS	
2.2.5 DISK_PROPS	
2.2.6 DISK_PROPS_EX	
2.2.7 REGISTERED_DSM	
2.2.8 REGISTERED_DSMS	
2.2.9 STORAGE_DEVICE_ID_DESCRIPTOR	
2.2.10 STORAGE_IDENTIFIER	
2.2.11 ADAPTERLIST	
2.2.12 SERIALIZEDGUID	
2.2.13 ADAPTER	
2.2.14 IPPREFIX	
2.2.15 CLUSTER_NETWORK_PROFILE	
2.2.16 ADAPTERLIST2	
2.2.17 ADAPTER2	
2.2.18 NODE_ROUTE_INFO	
2.2.19 ADD_ROUTES_REQUEST	
2.2.20 ROUTE_STATUS	
2.2.21 ROUTE_LOSS_AND_STATE	
2.2.22 ADD_ROUTES_REPLY	41
3 Protocol Details	42
3.1 Common Client Details	
3.1.2 Timers	
3.1.3 Initialization	
3.1.4 Message Processing Events and Sequencing Rules	
3.1.5 Timer Events	
3.1.6 Other Local Events	
3.2 IClusterStorage2 Server Details	
3.2.1 Abstract Data Model	
3.2.2 Timers	44

[MS-CSVP] — v20140502 Failover Cluster: Setup and Validation Protocol (ClusPrep)

3.2.3 Initialization	
3.2.4 Message Processing Events and Sequencing Rules	
3.2.4.1 CprepDiskRawRead (Opnum 3)	
3.2.4.2 CprepDiskRawWrite (Opnum 4)	
3.2.4.3 CprepPrepareNode (Opnum 5)	53
3.2.4.4 CprepPrepareNodePhase2 (Opnum 6)	
3.2.4.5 CprepDiskGetProps (Opnum 7)	55
3.2.4.6 CprepDiskStopDefense (Opnum 12)	55
3.2.4.7 CprepDiskOnline (Opnum 13)	
3.2.4.8 CprepDiskVerifyUnique (Opnum 14)	
3.2.4.9 CprepDiskWriteFileData (Opnum 17)	
3.2.4.10 CprepDiskVerifyFileData (Opnum 18)	
3.2.4.11 CprepDiskDeleteFile (Opnum 19)	
3.2.4.12 CprepDiskOffline (Opnum 20)	
3.2.4.13 CprepDiskGetUniqueIds (Opnum 22)	
3.2.4.14 CprepDiskAttach (Opnum 23)	
3.2.4.15 CprepDiskPRArbitrate (Opnum 24)	
3.2.4.16 CprepDiskPRRegister (Opnum 25)	
3.2.4.17 CprepDiskPRUnRegister (Opnum 26)	67
3.2.4.18 CprepDiskPRReserve (Opnum 27)	
3.2.4.19 CprepDiskPRRelease (Opnum 28)	
3.2.4.20 CprepDiskDiskPartitionIsNtfs (Opnum 29)	70
3.2.4.21 CprepDiskGetArbSectors (Opnum 30)	
3.2.4.22 CprepDiskIsPRPresent (Opnum 31)	
3.2.4.23 CprepDiskPRPreempt (Opnum 32)	
3.2.4.24 CprepDiskPRClear (Opnum 33)	
3.2.4.25 CprepDiskIsOnline (Opnum 34)	
3.2.4.26 CprepDiskSetOnline (Opnum 35)	
3.2.4.27 CprepDiskGetFSName (Opnum 36)	
3.2.4.28 CprepDiskIsReadable (Opnum 37)	
3.2.4.29 CprepDiskGetDsms (Opnum 38)	
3.2.5 Timer Events	
3.2.6 Other Local Events	80
3.2.6.1 Establish Ownership of a Disk	80
3.2.6.2 Relinquish Ownership of a Disk	
3.3 IClusterStorage2 Client Details	
3.3.1 Abstract Data Model	80
3.3.2 Timers	80
3.3.3 Initialization	
3.3.4 Message Processing Events and Sequencing Rules	
3.3.4.1 Preparing a Server	81
3.3.4.2 Attaching CPrepDisks	81
3.3.4.3 Querying Disk Sectors	
3.3.4.4 Querying Disk Partitions	
3.3.4.5 Accessing a Partition File System	82
3.3.4.6 SCSI-3 Persistent Reservations	82
3.3.5 Timer Events	
3.3.6 Other Local Events	82
3.4 IClusterStorage3 Server Details	
3.4.1 Abstract Data Model	83
3.4.2 Timers	84
3.4.3 Initialization	
3.4.4 Message Processing Events and Sequencing Rules	84

Copyright © 2014 Microsoft Corporation.

3.4.4.1 CprepDiskGetUniqueIds3 (Opnum 3)	87
3.4.4.2 CprepCheckNetFtBindings3 (Opnum 4)	
3.4.4.3 CprepCsvTestSetup3 (Opnum 5)	
3.4.4.4 CprepIsNodeClustered3 (Opnum 6)	
3.4.4.5 CprepCreateNewSmbShares3 (Opnum 7)	91
3.4.4.6 CprepConnectToNewSmbShares3 (Opnum 8)	92
3.4.4.7 CprepDiskGetProps3 (Opnum 9)	
3.4.4.8 CprepDiskIsReadOnly3 (Opnum 10)	
3.4.4.9 CprepDiskPRRegister3 (Opnum 11)	
3.4.4.10 CprepDiskFindKey3 (Opnum 12)	96
3.4.4.11 CprepDiskPRPreempt3 (Opnum 13)	97
3.4.4.12 CprepDiskPRReserve3 (Opnum 14)	
3.4.4.13 CprepDiskIsPRPresent3 (Opnum 15)	
3.4.4.14 CprepDiskPRRelease3 (Opnum 16)	
3.4.4.15 CprepDiskPRClear3 (Opnum 17)	
3.4.5 Timer Events	
3.4.6 Other Local Events	
3.5 IClusterStorage3 Client Details	
3.5.1 Abstract Data Model	
3.5.2 Timers	
3.5.3 Initialization	
3.5.4 Message Processing Events and Sequencing Rules	
3.5.4.1 Preparing a Server	
3.5.4.2 Attaching CPrepDisks	
3.5.4.3 Querying Disk Sectors	
3.5.4.4 Querying Disk Partitions	
3.5.4.5 Accessing a Partition File System	
3.5.4.6 SCSI-3 Persistent Reservations	.104
3.5.4.7 Accessing a Share	.105
3.5.5 Timer Events	.105
3.5.6 Other Local Events	.105
3.6 IClusterNetwork2 Server Details	.105
3.6.1 Abstract Data Model	.105
3.6.2 Timers	
3.6.2.1 Round-Trip Message Timer	
3.6.3 Initialization	
3.6.4 Message Processing Events and Sequencing Rules	
3.6.4.1 InitializeNode (Opnum 4)	
3.6.4.2 SendRTMessage (Opnum 3)	
3.6.4.3 GetIpConfigSerialized (Opnum 5)	
3.6.4.4 CleanupNode (Opnum 6)	111
3.6.4.5 QueryFirewallConfiguration (Opnum 7)	
3.6.4.6 ProcessAddRoutes (Opnum 8)	
3.6.4.7 GetAddRoutesStatus (Opnum 9)	
3.6.4.8 CancelAddRoutesRequest (Opnum 11)	
3.6.5 Timer Events	
3.6.6 Other Local Events	
3.7 IClusterNetwork2 Client Details	
3.7.1 Abstract Data Model	
3.7.2 Timers	.117
3.7.3 Initialization	
3.7.4 Message Processing Events and Sequencing Rules	.117
3.7.5 Timer Events	.117

Copyright © 2014 Microsoft Corporation.

3.7.6 Other Local Events	117
3.8 IClusterCleanup Server Details	
3.8.1 Abstract Data Model	
3.8.2 Timers	
3.8.2.1 Delay Cleanup Timer	
3.8.2.2 Cleanup Timer	
3.8.3 Initialization	
3.8.4 Message Processing Events and Sequencing Rules	
3.8.4.1 CleanUpEvictedNode (Opnum 3)	
3.8.4.2 ClearPR (Opnum 4)	
3.8.5 Timer Events	
3.8.6 Other Local Events	
3.9 IClusterCleanup Client Details	
3.9.1 Abstract Data Model	
3.9.2 Timers	
3.9.3 Initialization	
3.9.4 Message Processing Events and Sequencing Rules	122
3.9.5 Timer Events	122
3.9.6 Other Local Events	122
3.10 IClusterSetup Server Details	
3.10.1 Abstract Data Model	
3.10.2 Timers	
3.10.3 Initialization	
3.10.4 Message Processing Events and Sequencing Rules	
3.10.4.1 ConfigSvcSecret (Opnum 3)	
3.10.4.2 RetrieveSvcSecret (Opnum 4)	
3.10.4.3 RetrieveHostLabel (Opnum 5)	
3.10.5 Timer Events	
3.10.6 Other Local Events	
3.11 IClusterSetup Client Details	
3.11.1 Abstract Data Model	
3.11.2 Timers	
3.11.3 Initialization	
3.11.4 Message Processing Events and Sequencing Rules	
3.11.5 Timer Events	
3.11.6 Other Local Events	
3.12 IClusterLog Server Details	
3.12.1 Abstract Data Model	
3.12.2 Timers	127
3.12.3 Initialization	
3.12.4 Message Processing Events and Sequencing Rules	127
3.12.4.1 GenerateClusterLog (Opnum 3)	128
3.12.4.2 GenerateTimeSpanLog (Opnum 4)	129
3.12.5 Timer Events	
3.12.6 Other Local Events	
3.13 IClusterLog Client Details	
3.13.1 Abstract Data Model	
3.13.2 Timers	
3.13.3 Initialization	
3.13.4 Message Processing Events and Sequencing Rules	
3.13.5 Timer Events	
3.13.6 Other Local Events	
3.14 IClusterFirewall Server Details	130

	3.14.1	Abstract Data Model	
		Timers	
	3.14.3	Initialization	
		Message Processing Events and Sequencing Rules	
	3.14.4		.131
	3.14.4	4.2 GetNextAdapterFirewallConfiguration (Opnum 4)	.132
		Timer Events	
	3.14.6	Other Local Events	
		usterFirewall Client Details	
	3.15.1	Abstract Data Model	
	3.15.2 3.15.3	Timers	
	3.15.3	Initialization Message Processing Events and Sequencing Rules	
	3.15.4	Timer Events	
	3.15.5	Other Local Events	
		usterUpdate Server Details	
	3.16.1	Abstract Data Model	
	3.16.2	Timers	
	3.16.3	Initialization	
		Message Processing Events and Sequencing Rules	
		4.1 IClusterUpdate::GetUpdates (Opnum 3)	
		4.2 IClusterUpdate::Count (Opnum 4)	
	3.16.5	Timer Events	
	3.16.6		.139
	3.17 ICh	usterUpdate Client Details	
	3.17.1	Abstract Data Model	
	3.17.2	Timers	
	3.17.3	Initialization	
	3.17.4	Message Processing Events and Sequencing Rules	
	3.17.5	Timer Events	
	3.17.6	Other Local Events	.139
	<b>D</b>	L Provincia de la constancia de la constanc	
		I Examples	
		nared Disk Online date Network Configuration	
		ter Setup	
	4.5 Clus		.144
5	Security	y	146
-	5.1 Secu	Irity Considerations for Implementers	.146
		x of Security Parameters	
6	Append	ix A: Full IDL	147
7	Append	ix B: Product Behavior	157
8	Change	Tracking	160
9	-	-	
-			

# **1** Introduction

The Failover Cluster: Setup and Validation Protocol (ClusPrep) consists of **DCOM** interfaces, as specified in [MS-DCOM], that are used for remotely configuring cluster nodes, cleaning up cluster nodes, and validating that hardware and software settings are compatible with use in a **failover** cluster.

Sections 1.8, 2, and 3 of this specification are normative and can contain the terms MAY, SHOULD, MUST, MUST NOT, and SHOULD NOT as defined in RFC 2119. Sections 1.5 and 1.9 are also normative but cannot contain those terms. All other sections and examples in this specification are informative.

# 1.1 Glossary

The following terms are defined in [MS-GLOS]:

active node authentication level Authentication Service (AS) basic volume cluster cluster name cluster state device disk disk signature domain naming service name dynamic endpoint **Dynamic Host Configuration Protocol (DHCP)** dynamic volume endpoint failover cluster firewall rule fully qualified domain name (FQDN) globally unique identifier (GUID) GUID partitioning table (GPT) interface Interface Definition Language (IDL) IPv4 IPv6 logical unit number master boot record (MBR) Microsoft Interface Definition Language (MIDL) Network Data Representation (NDR) node offline online opnum partition registry remote procedure call (RPC) **RPC** protocol sequence **RPC transfer syntax** 

[MS-CSVP] — v20140502 Failover Cluster: Setup and Validation Protocol (ClusPrep)

RPC transport SCSI SCSI logical unit number (LUN) SCSI protocol sector security provider share strict NDR/NDR64 data consistency check time source universally unique identifier (UUID) volume well-known endpoint

The following terms are specific to this document:

- **cluster secret:** A value unique to an instance of a **cluster** and known to all **nodes** configured in the **cluster**. The **cluster secret** is used in implementation-specific server-to-server protocols that enable a **node** to actively participate in a **cluster**.
- **Device-Specific Module (DSM):** A hardware-specific driver that has passed the Microsoft Multipath I/O (MPIO) test and submission process. For further information, see [MSFT-MPIO] in the Frequently Asked Questions, partner questions on the test, and submission process.

LUN: See logical unit number.

QFE number: The unique number associated with a QFE that is used to easily identify a QFE.

- **quick fix engineering (QFE):** Quick fixes by engineering, also called **QFEs**, are uniquely numbered to enable each fix to be identified easily by its associated **QFE number**.
- **storage pool:** An aggregation of disks where all of the storage space on all of the disks is aggregated and managed as a single unit.

thin-provisioned: A method for optimal allocation of storage. Blocks are allocated on demand.

**VPD:** Vital product data. See [SPC-3] section 7.6.

**MAY, SHOULD, MUST, SHOULD NOT, MUST NOT:** These terms (in all caps) are used as described in [RFC2119]. All statements of optional behavior use either MAY, SHOULD, or SHOULD NOT.

#### **1.2 References**

References to Microsoft Open Specifications documentation do not include a publishing year because links are to the latest version of the documents, which are updated frequently. References to other documents include a publishing year when one is available.

#### **1.2.1** Normative References

We conduct frequent surveys of the normative references to assure their continued availability. If you have any issue with finding a normative reference, please contact <u>dochelp@microsoft.com</u>. We will assist you in finding the relevant information.

[C706] The Open Group, "DCE 1.1: Remote Procedure Call", C706, August 1997, https://www2.opengroup.org/ogsys/catalog/c706

[MS-CSVP] — v20140502 Failover Cluster: Setup and Validation Protocol (ClusPrep)

Copyright © 2014 Microsoft Corporation.

Release: Thursday, May 15, 2014

[IANAifType] IANA, "IANAifType-MIB Definitions", January 2007, <u>http://www.iana.org/assignments/ianaiftype-mib</u>

[MS-CMRP] Microsoft Corporation, "Failover Cluster: Management API (ClusAPI) Protocol".

[MS-DCOM] Microsoft Corporation, "Distributed Component Object Model (DCOM) Remote Protocol".

[MS-DTYP] Microsoft Corporation, "<u>Windows Data Types</u>".

[MS-ERREF] Microsoft Corporation, "Windows Error Codes".

[MS-FASP] Microsoft Corporation, "Firewall and Advanced Security Protocol".

[MS-OAUT] Microsoft Corporation, "OLE Automation Protocol".

[MS-RPCE] Microsoft Corporation, "Remote Procedure Call Protocol Extensions".

[MS-SMB2] Microsoft Corporation, "Server Message Block (SMB) Protocol Versions 2 and 3".

[RFC1924] Elz, R., "A Compact Representation of IPv6 Addresses", RFC 1924, April 1996, http://tools.ietf.org/html/rfc1924.txt

[RFC2119] Bradner, S., "Key words for use in RFCs to Indicate Requirement Levels", BCP 14, RFC 2119, March 1997, <u>http://www.rfc-editor.org/rfc/rfc2119.txt</u>

[RFC2553] Gilligan, R., Thomson, S., Bound, J., and Stevens, W., "Basic Socket Interface Extensions for IPv6", RFC 2553, March 1999, <u>http://www.ietf.org/rfc/rfc2553.txt</u>

[RFC2863] McCloghrie, K., and Kastenholz, F., "The Interfaces Group MIB", RFC 2863, June 2000, http://www.ietf.org/rfc/rfc2863.txt?number=2863.txt

[SPC-3] International Committee on Information Technology Standards, "SCSI Primary Commands - 3 (SPC-3)", Project T10/1416-D, May 2005, <u>http://www.t10.org/cgi-bin/ac.pl?t=f&f=/spc3r23.pdf</u>

[XML] World Wide Web Consortium, "Extensible Markup Language (XML) 1.0 (Fourth Edition)", W3C Recommendation, August 2006, <u>http://www.w3.org/TR/2006/REC-xml-20060816/</u>

# 1.2.2 Informative References

[MS-GLOS] Microsoft Corporation, "Windows Protocols Master Glossary".

[MS-UAMG] Microsoft Corporation, "Update Agent Management Protocol".

[MSFT-MPIO] Microsoft Corporation "Multipath I/O", http://www.microsoft.com/WindowsServer2003/technologies/storage/mpio/default.mspx

# 1.3 Overview

The ClusPrep Protocol provides DCOM interfaces that enable a client to:

- Validate the server configuration so as to make it eligible to become a node in a failover cluster.
- Configure a server to no longer be a node in a failover cluster.
- Retrieve log information from a node in a failover cluster.
- Determine whether the hardware/software settings of a server meet the requirements to be part of a failover cluster.

Copyright © 2014 Microsoft Corporation.

# **1.4 Relationship to Other Protocols**

The Failover Cluster: Setup and Validation Protocol (ClusPrep) relies on the Distributed Component Object Model (DCOM) Remote Protocol, which uses **remote procedure call (RPC)** as a transport, as specified in <u>[MS-DCOM]</u>.

The Failover Cluster: Setup and Validation Protocol (ClusPrep) creates a file containing diagnostic data, as specified in section <u>3.12.4</u>. The server makes this file available to clients via a file **share**. Protocol clients can access this file using the Server Message Block (SMB) Version 2 Protocol, as specified in <u>[MS-SMB2]</u>.

The Failover Cluster: Cluster Management Remote Protocol (ClusAPI) (<u>[MS-CMRP]</u>) clients can use the ClusPrep Protocol in conjunction with the ClusAPI Protocol when removing a **node** from a **cluster**, as specified in section <u>3.8.4.1</u>.

#### 1.5 Prerequisites/Preconditions

This protocol is implemented over DCOM and RPC and, as a result, has the prerequisites identified in [MS-DCOM] and [MS-RPCE] as being common to DCOM and RPC interfaces.

#### **1.6 Applicability Statement**

The ClusPrep Protocol is specific to a failover cluster. As such, the protocol is applicable to a server that will be, is, or was a node in a failover cluster.

#### 1.7 Versioning and Capability Negotiation

This document covers versioning issues in the following areas:

- Supported Transports: This protocol uses the DCOM Remote Protocol and multiple RPC protocol sequences as specified in section <u>2.1</u>.
- Protocol Versions: This protocol has multiple interfaces, as defined in section 2.1.
- Security and Authentication Methods: Authentication and security are provided as specified in [MS-DCOM] and [MS-RPCE].
- **Capability Negotiation:** This protocol does not support negotiation of the interface version to use. Instead, this protocol uses only the interface version number specified in the Interface Definition Language (IDL) for versioning and capability negotiation.

#### **1.8 Vendor-Extensible Fields**

This protocol does not define any vendor-extensible fields.

This protocol uses HRESULT values as defined in [MS-ERREF] section 2.1. Vendors can define their own HRESULT values provided that they set the C bit (0x20000000) for each vendor-defined value to indicate that the value is a customer code.

# **1.9 Standards Assignments**

Parameter	Value	Reference
RPC Interface UUID for IClusterStorage2	12108A88-6858-4467-B92F-E6CF4568DFB6	None
RPC Interface UUID for IClusterStorage3	11942D87-A1DE-4E7F-83FB-A840D9C5928D	None

[MS-CSVP] — v20140502 Failover Cluster: Setup and Validation Protocol (ClusPrep)

Copyright © 2014 Microsoft Corporation.

Parameter	Value	Reference
RPC Interface UUID for IClusterNetwork2	2931C32C-F731-4c56-9FEB-3D5F1C5E72BF	None
RPC Interface UUID for IClusterCleanup	D6105110-8917-41A5-AA32-8E0AA2933DC9	None
RPC Interface UUID for IClusterSetup	491260B5-05C9-40D9-B7F2-1F7BDAE0927F	None
RPC Interface UUID for IClusterLog	85923CA7-1B6B-4E83-A2E4-F5BA3BFBB8A3	None
RPC Interface UUID for IClusterFirewall	F1D6C29C-8FBE-4691-8724-F6D8DEAEAFC8	None
RPC Interface UUID for IClusterUpdate	E3C9B851-C442-432B-8FC6-A7FAAFC09D3B	None
CLSID for ClusterStorage2	C72B09DB-4D53-4f41-8DCC-2D752AB56F7C	None
CLSID for ClusterNetwork2	E1568352-586D-43e4-933F-8E6DC4DE317A	None
CLSID for ClusterCleanup	A6D3E32B-9814-4409-8DE3-CFA673E6D3DE	None
CLSID for ClusterSetup	04D55210-B6AC-4248-9E69-2A569D1D2AB6	None
CLSID for ClusterLog	88E7AC6D-C561-4F03-9A60-39DD768F867D	None
CLSID for ClusterFirewall	3CFEE98C-FB4B-44C6-BD98-A1DB14ABCA3F	None
CLSID for ClusterUpdate	4142DD5D-3472-4370-8641-DE7856431FB0	None

Copyright © 2014 Microsoft Corporation.

# 2 Messages

This protocol references commonly used data types as defined in [MS-DTYP].

# 2.1 Transport

This protocol uses the DCOM Remote Protocol, as specified in [MS-DCOM], as its transport. On its behalf, the DCOM Remote Protocol uses the following RPC protocol sequence: RPC over TCP, as specified in [MS-RPCE]. This protocol uses RPC Dynamic Endpoints, as specified in [C706] section 4. The server MUST require an RPC authentication level that is not less than RPC\_C\_AUTHN\_LEVEL\_PKT\_PRIVACY, also specified in [MS-RPCE].

This protocol MUST use the following universally unique identifiers (UUIDs):

- IClusterStorage2: 12108A88-6858-4467-B92F-E6CF4568DFB6
- IClusterNetwork2: 2931C32C-F731-4c56-9FEB-3D5F1C5E72BF
- IClusterCleanup: D6105110-8917-41A5-AA32-8E0AA2933DC9
- IClusterSetup: 491260B5-05C9-40D9-B7F2-1F7BDAE0927F
- IClusterLog: 85923CA7-1B6B-4E83-A2E4-F5BA3BFBB8A3
- IClusterFirewall: F1D6C29C-8FBE-4691-8724-F6D8DEAEAFC8

The <u>IClusterStorage3</u> interface SHOULD $\leq 1 \geq$  be supported. The following UUID MUST be used when **IClusterStorage3** is supported:

• IClusterStorage3: 11942D87-A1DE-4E7F-83FB-A840D9C5928D

The <u>IClusterUpdate</u> interface SHOULD<2> be supported. The following UUID MUST be used when IClusterUpdate is supported:

• IClusterUpdate: E3C9B851-C442-432B-8FC6-A7FAAFC09D3B

The protocol MUST use the following class identifiers (CLSIDs):

- C72B09DB-4D53-4f41-8DCC-2D752AB56F7C for the class that implements IClusterStorage2
- E1568352-586D-43e4-933F-8E6DC4DE317A for the class that implements IClusterNetwork2
- A6D3E32B-9814-4409-8DE3-CFA673E6D3DE for the class that implements IClusterCleanup
- 04D55210-B6AC-4248-9E69-2A569D1D2AB6 for the class that implements IClusterSetup
- 88E7AC6D-C561-4F03-9A60-39DD768F867D for the class that implements IClusterLog
- 3CFEE98C-FB4B-44C6-BD98-A1DB14ABCA3F for the class that implements IClusterFirewall

The following CLSID MUST be used when **IClusterStorage3** is supported:

C72B09DB-4D53-4f41-8DCC-2D752AB56F7C for the class that implements IClusterStorage3

The following CLSID MUST be used when **IClusterUpdate** is supported:

4142DD5D-3472-4370-8641-DE7856431FB0 for the class that implements IClusterUpdate

Copyright © 2014 Microsoft Corporation.

# 2.2 Common Data Types

In addition to the RPC base types and definitions specified in [C706] and [MS-RPCE], additional data types are defined in this section.

The following list summarizes the types that are defined in this specification:

- <u>CPREP\_DISKID\_ENUM</u>
- CPREP\_DISKID
- DiskStackType
- <u>CPREP\_SCSI\_ADDRESS</u>
- DISK PROPS
- DISK PROPS EX
- REGISTERED DSM
- <u>REGISTERED DSMS</u>
- STORAGE DEVICE ID DESCRIPTOR
- STORAGE IDENTIFIER
- ADAPTERLIST
- ADAPTERLIST2
- <u>SERIALIZEDGUID</u>
- ADAPTER
- ADAPTER2
- IPPREFIX
- <u>CLUSTER NETWORK PROFILE</u>
- NODE ROUTE INFO
- ADD ROUTES REQUEST
- <u>ROUTE STATUS</u>
- <u>ROUTE LOSS AND STATE</u>
- ADD ROUTES REPLY

#### 2.2.1 CPREP\_DISKID\_ENUM

The CPREP\_DISKID\_ENUM enumeration defines possible kinds of disk identifiers.

```
typedef enum _CPREP_DISKID_ENUM
{
    CprepIdSignature = 0x00000000,
    CprepIdGuid = 0x00000001,
```

```
[MS-CSVP] — v20140502
Failover Cluster: Setup and Validation Protocol (ClusPrep)
```

Copyright © 2014 Microsoft Corporation.

```
CprepIdNumber = 0x00000fa0,
CprepIdUnknown = 0x00001388
} CPREP_DISKID_ENUM,
*PCPREP_DISKID_ENUM;
```

CprepIdSignature: A small computer system interface (SCSI) signature that is 4 bytes in length. Used to identify master boot record (MBR) disks.

**CprepIdGuid:** A signature of a **GUID partitioning table (GPT) disk**, which is a **GUID**. A GUID, also known as a UUID, is a 16-byte structure, intended to serve as a unique identifier for an object.

**CprepIdNumber:** The number by which the disk is identified.

**CprepIdUnknown:** Used for disks that are not identified via one of the previously described ways.

#### 2.2.2 CPREP\_DISKID

The **CPREP\_DISKID** structure identifies an operating system disk and typically corresponds to a **LUN**. This structure holds either the operating system disk number (not the **BIOS** disk number) or the **disk signature**.

```
typedef struct _CPREP_DISKID {
   CPREP_DISKID_ENUM DiskIdType;
   [switch_is(DiskIdType)] union {
     [case(CprepIdSignature)]
     unsigned long DiskSignature;
     [case(CprepIdGuid)]
     GUID DiskGuid;
     [case(CprepIdNumber)]
     unsigned long DeviceNumber;
     [case(CprepIdUnknown)]
     unsigned long Junk;
   };
} CPREP_DISKID,
 *PCPREP_DISKID;
```

DiskIdType: This MUST be one of the valid <u>CPREP\_DISKID\_ENUM</u> values.

- **DiskSignature:** This field is valid only if **DiskIdType** is **CprepIdSignature**. It MUST contain the 4-byte signature of the disk. How the disk signature is assigned is implementation-specific.
- **DiskGuid:** This field is valid only if **DiskIdType** is **CprepIdGuid**. It MUST contain the <u>GUID</u> that identifies the disk. How the disk **GUID** is assigned is implementation-specific.
- **DeviceNumber:** This field is valid only if **DiskIdType** is **CprepIdNumber**. It MUST contain the operating system disk number, not the **BIOS** disk number. The **device** number ranges from zero to the number of disks accessible by the server minus one. How the device number is assigned is implementation-specific.

Junk: This field is valid only if **DiskIdType** is **CprepIdUnknown**. The value of this field is not used.

[MS-CSVP] — v20140502 Failover Cluster: Setup and Validation Protocol (ClusPrep)

Copyright © 2014 Microsoft Corporation.

Release: Thursday, May 15, 2014

# 2.2.3 DiskStackType

The **DiskStackType** enumeration defines valid driver types that a disk driver is implemented as.

```
typedef enum _DiskStackType
{
   DiskStackScsiPort = 0x00000000,
   DiskStackStorPort = 0x00000001,
   DiskStackFullPort = 0x00000002
} DiskStackType;
```

DiskStackScsiPort: The driver is a SCSIPort driver.

DiskStackStorPort: The driver is a StorPort driver.

**DiskStackFullPort:** The driver is a monolithic driver and does not conform to any storage driver submodel.

# 2.2.4 CPREP\_SCSI\_ADDRESS

The **CPREP\_SCSI\_ADDRESS** structure holds information to identify a disk via the **SCSI protocol**. The structure is included in this document because it is referenced by the **DISK\_PROPS** structure; however, the values in this structure are never read by the client.

```
typedef struct _CPREP_SCSI_ADDRESS {
  unsigned long Length;
  unsigned char PortNumber;
  unsigned char PathId;
  unsigned char TargetId;
  unsigned char Lun;
} CPREP_SCSI_ADDRESS,
 *PCPREP_SCSI_ADDRESS;
```

Length: Contains the length of this structure in bytes.

PortNumber: Contains the number of the SCSI adapter.

PathId: Contains the number of the bus.

TargetId: Contains the number of the target device.

Lun: Contains the logical unit number.

#### 2.2.5 DISK\_PROPS

The **DISK\_PROPS** structure holds information about a single disk.

```
typedef struct _DISK_PROPS {
  unsigned long DiskNumber;
  CPREP_DISKID DiskId;
  unsigned long DiskBusType;
  DiskStackType StackType;
  CPREP_SCSI_ADDRESS ScsiAddress;
  long DiskIsClusterable;
```

[MS-CSVP] — v20140502 Failover Cluster: Setup and Validation Protocol (ClusPrep)

Copyright © 2014 Microsoft Corporation.

```
wchar_t AdapterDesc[260];
unsigned long NumPaths;
unsigned long Flags;
} DISK_PROPS,
*PDISK PROPS;
```

**DiskNumber:** The zero-based device number assigned to the disk by the operating system.

**DiskId:** A valid **<u>CPREP</u> <u>DISKID</u> structure with the correct identifier for the disk.</u>** 

**DiskBusType:** The type of bus to which the disk is attached. It MAY<3> be one of the following values.

Value	Meaning
BusTypeUnknown 0x00000000	The bus type is not one of those that follows.
BusTypeScsi 0x00000001	The bus type is SCSI.
BusTypeAtapi 0x00000002	The bus type is AT attachment packet interface (ATAPI).
BusTypeAta 0x00000003	The bus type is advanced technology attachment (ATA).
BusType1394 0x00000004	The bus type is IEEE 1394.
BusTypeSsa 0x0000005	The bus type is serial storage architecture (SSA).
BusTypeFibre 0x00000006	The bus type is Fibre Channel.
BusTypeUsb 0x00000007	The bus type is universal serial bus (USB).
BusTypeRAID 0x00000008	The bus type is redundant array of independent disks (RAID).
BusTypeiScsi 0x00000009	The bus type is Internet small computer system interface (iSCSI).
BusTypeSas 0x0000000A	The bus type is Serial Attached SCSI (SAS).
BusTypeSata 0x0000000B	The bus type is Serial ATA (SATA).
BusTypeSd 0x000000C	The bus type is Sd.
BusTypeMmc 0x0000000D	The bus type is Mmc.

[MS-CSVP] — v20140502 Failover Cluster: Setup and Validation Protocol (ClusPrep)

Copyright © 2014 Microsoft Corporation.

Value	Meaning
BusTypeVirtual 0x0000000E	The bus type is Virtual.
BusTypeFileBackedVirtual 0x0000000F	The bus type is File Backed Virtual.
BusTypeSpaces 0x00000010	The bus is type Spaces.

**StackType:** The driver subtype of the device driver. It MUST be one of the valid values for <u>DiskStackType</u>.

ScsiAddress: The SCSI address of the disk. It MUST be a valid CPREP SCSI ADDRESS.

- **DiskIsClusterable:** A Boolean flag that indicates whether the disk can be represented by a storage class resource in a failover cluster, as specified in [MS-CMRP]. A value of TRUE or 1 indicates that the disk can be represented by a storage class resource. A value of FALSE or 0 indicates that the disk cannot be represented by a storage class resource. The value of the **DiskIsClusterable** member can be determined in an implementation-specific way.
- AdapterDesc: A user-friendly description of the adapter to which the disk is connected.
- **NumPaths:** The number of IO paths to the disk. A Multipath I/O (MPIO) disk has a number greater than 1.
- **Flags:** Information about the disk. It  $MAY \leq 4 \geq$  be one or more of the following values bitwise OR'd together.

Value	Meaning
DISK_BOOT 0x00000001	The disk is the boot device.
DISK_SYSTEM 0x00000002	The disk contains the operating system.
DISK_PAGEFILE 0x00000004	The disk contains an operating system pagefile.
DISK_HIBERNATE 0x00000008	The disk will be used to store system hibernation data.
DISK_CRASHDUMP 0x00000010	The disk will be used to store system crash dump data.
DISK_REMOVABLE 0x00000020	The disk is on removable media.
DISK_CLUSTERNOSUPP 0x00000040	The disk is not supported by the cluster implementation. The criteria for support are implementation-specific.
DISK_BUSNOSUPP 0x00000100	The disk is on a bus not supported by the cluster implementation. The criteria for support are implementation-specific.

[MS-CSVP] — v20140502 Failover Cluster: Setup and Validation Protocol (ClusPrep)

Copyright © 2014 Microsoft Corporation.

Value	Meaning
DISK_SYSTEMBUS 0x00000200	The disk is on the same bus as the disk containing the operating system.
DISK_ALREADY_CLUSTERED 0x00000400	The disk is already controlled by the cluster.
DISK_SYTLE_MBR 0x00001000	The disk is MBR.
DISK_STYLE_GPT 0x00002000	The disk is <b>GPT</b> .
DISK_STYLE_RAW 0x00004000	The disk is neither MBR nor GPT.
DISK_PART_BASIC 0x00008000	The disk is configured with <b>basic volumes</b> .
DISK_PART_DYNAMIC 0x00010000	The disk is configured with <b>dynamic volumes</b> .
DISK_CLUSTERED_ONLINE 0x00020000	The disk is controlled by the cluster and is <b>online</b> .
DISK_UNREADABLE 0x00040000	The disk cannot be read.
DISK_MPIO 0x00080000	The disk is controlled by MPIO.
DISK_CLUSTERED_OTHER 0x00100000	The disk is controlled by cluster software other than the <b>failover cluster</b> implementation.
DISK_MISSING 0x00200000	The disk could not be found.
DISK_REDUNDANT 0x00400000	The disk is exposed to the operating system multiple times through redundant paths.
DISK_SNAPSHOT 0x00800000	The disk is a snapshot disk.
DISK_FAILING_IO 0x02000000	The disk is unable to gather disk information.
DISK_NO_PAGE83 0x04000000	The disk has does not have a <b>Device Identification VPD</b> <b>page</b> (see [ <u>SPC-3</u> ] section 7.6.3) with <b>PAGE CODE</b> (see [ <u>SPC-3</u> ] table 294) set to 83h, a device <b>ASSOCIATION</b> (see [ <u>SPC-3</u> ] table 297), and <b>IDENTIFIER TYPE</b> (see [ <u>SPC-3</u> ] table 298) of <b>Type 8</b> , <b>Type 3</b> , or <b>Type 2</b> .
DISK_COLLISION 0x08000000	The disk's signature collides with the signature on another disk visible to this server, and disk signature collision resolution is disabled.
DISK_OUTOFSPACE 0x10000000	The disk is a <b>thin-provisioned LUN</b> that has no free space.

Copyright © 2014 Microsoft Corporation.

Value	Meaning
DISK_POOL_DRIVE 0x20000000	The disk is a member of a <b>storage pool</b> .
DISK_POOL_DRIVE_NOT_TESTABLE 0x40000000	The disk is a member of a storage pool and cannot be tested because the storage pool is in use.
DISK_POOL_CLUSTERED 0x80000000	The disk is member of a storage pool and the storage pool to which it belongs is a cluster resource.

# 2.2.6 DISK\_PROPS\_EX

The **DISK\_PROPS\_EX** structure holds information about a single disk. This structure SHOULD<5> be supported and is required for the <u>IClusterStorage3</u> interface.

```
typedef struct DISK PROPS EX {
 unsigned long DiskNumber;
 CPREP_DISKID DiskId;
 unsigned long DiskBusType;
 DiskStackType StackType;
 CPREP SCSI ADDRESS ScsiAddress;
 long DiskIsClusterable;
 wchar t AdapterDesc[260];
 [string] LPWSTR pwszFriendlyName;
 unsigned long NumPaths;
 unsigned long Flags;
 unsigned long ExtendedFlags;
 [string] LPWSTR pwszPoolName;
 [string] LPWSTR pwszPage83Id;
 [string] LPWSTR pwszSerialNumber;
 GUID guidPoolId;
} DISK PROPS EX,
*PDISK PROPS EX;
```

**DiskNumber:** The zero-based device number assigned to the disk by the operating system.

**DiskId:** A valid <u>CPREP\_DISKID</u> structure with the correct identifier for the disk.

Value	Meaning
BusTypeUnknown 0x00000000	The bus type is not one of those that follow.
BusTypeScsi 0x00000001	The bus type is SCSI.
BusTypeAtapi 0x00000002	The bus type is AT attachment packet interface (ATAPI).
BusTypeAta 0x00000003	The bus type is advanced technology attachment (ATA).

DiskBusType:	The type of bus to which the disk is attached. It $MUST \leq 6$ be one of the
following val	es.

[MS-CSVP] — v20140502 Failover Cluster: Setup and Validation Protocol (ClusPrep)

Copyright © 2014 Microsoft Corporation.

Value	Meaning
BusType1394 0x00000004	The bus type is IEEE 1394.
BusTypeSsa 0x00000005	The bus type is serial storage architecture (SSA).
BusTypeFibre 0x00000006	The bus type is Fibre Channel.
BusTypeUsb 0x00000007	The bus type is universal serial bus (USB).
BusTypeRAID 0x00000008	The bus type is redundant array of independent disks (RAID).
BusTypeiScsi 0x00000009	The bus type is Internet small computer system interface (iSCSI).
BusTypeSas 0x0000000A	The bus type is Serial Attached SCSI (SAS).
BusTypeSata 0x0000000B	The bus type is Serial ATA (SATA).
BusTypeSd 0x0000000C	The bus type is Sd.
BusTypeMmc 0x0000000D	The bus type is Mmc.
BusTypeVirtual 0x0000000E	The bus type isVirtual.
BusTypeFileBackedVirtual 0x0000000F	The bus type is File Backed Virtual.
BusTypeSpaces 0x00000010	The bus type is Spaces.

**StackType:** The driver subtype of the device driver. It MUST be one of the valid values for DiskStackType.

ScsiAddress: The SCSI address of the disk. It MUST be a valid CPREP\_SCSI\_ADDRESS.

**DiskIsClusterable:** A Boolean flag that indicates whether the disk can be clustered. A value of TRUE or 1 indicates that the disk can be clustered. A value of FALSE or 0 indicates that the disk cannot be clustered. The value of the **DiskIsClusterable** member can be determined in an implementation-specific way.

AdapterDesc: A user-friendly description of the adapter to which the disk is connected.

- **pwszFriendlyName:** A null-terminated string containing a user-friendly description of the disk. Memory for this string is allocated by the server and MUST be freed by the client.
- **NumPaths:** The number of IO paths to the disk. A Multipath I/O (MPIO) disk has a number greater than 1.

[MS-CSVP] — v20140502 Failover Cluster: Setup and Validation Protocol (ClusPrep)

Copyright © 2014 Microsoft Corporation.

**Flags:** Information about the disk. It MUST<7> be one or more of the following values bitwise OR'd together.

Value	Meaning
DISK_BOOT 0x00000001	The disk is the boot device.
DISK_SYSTEM 0x00000002	The disk contains the operating system.
DISK_PAGEFILE 0x00000004	The disk contains an operating system pagefile.
DISK_HIBERNATE 0x00000008	The disk will be used to store system hibernation data.
DISK_CRASHDUMP 0x00000010	The disk will be used to store system crash dump data.
DISK_REMOVABLE 0x00000020	The disk is on removable media.
DISK_CLUSTERNOSUPP 0x00000040	The disk is not supported by the cluster implementation. The criteria for support are implementation-specific.
DISK_BUSNOSUPP 0x00000100	The disk is on a bus not supported by the cluster implementation. The criteria for support are implementation-specific.
DISK_SYSTEMBUS 0x00000200	The disk is on the same bus as the disk containing the operating system.
DISK_ALREADY_CLUSTERED 0x00000400	The disk is already controlled by the cluster.
DISK_SYTLE_MBR 0x00001000	The disk is MBR.
DISK_STYLE_GPT 0x00002000	The disk is GPT.
DISK_STYLE_RAW 0x00004000	The disk is neither MBR nor GPT.
DISK_PART_BASIC 0x00008000	The disk is configured with basic volumes.
DISK_PART_DYNAMIC 0x00010000	The disk is configured with dynamic volumes.
DISK_CLUSTERED_ONLINE 0x00020000	The disk is controlled by the cluster and is online.
DISK_UNREADABLE 0x00040000	The disk cannot be read.
DISK_MPIO 0x00080000	The disk is controlled by MPIO.

[MS-CSVP] — v20140502 Failover Cluster: Setup and Validation Protocol (ClusPrep)

Copyright © 2014 Microsoft Corporation.

Value	Meaning
DISK_CLUSTERED_OTHER 0x00100000	The disk is controlled by cluster software other than the <b>failover cluster</b> implementation.
DISK_MISSING 0x00200000	The disk could not be found.
DISK_REDUNDANT 0x00400000	The disk is exposed to the operating system more than once through redundant paths.
DISK_SNAPSHOT 0x00800000	The disk is a snapshot disk.
DISK_FAILING_IO 0x02000000	The disk is unable to gather disk information.
DISK_NO_PAGE83 0x04000000	The disk has does not have a <b>Device Identification VPD</b> <b>page</b> (see [SPC-3] section 7.6.3) with <b>PAGE CODE</b> (see [SPC-3] table 294) set to 83h, a device <b>ASSOCIATION</b> (see [SPC-3] table 297), and <b>IDENTIFIER TYPE</b> (see [SPC- 3] table 298) of <b>Type 8</b> , <b>Type 3</b> , or <b>Type 2</b> .
DISK_COLLISION 0x08000000	The disk's signature collides with the signature of another disk visible to this server, and disk signature collision resolution is disabled.
DISK_OUTOFSPACE 0x10000000	The disk is a <b>thin-provisioned LUN</b> that has no free space.
DISK_POOL_DRIVE 0x20000000	The disk is a member of a storage pool.
DISK_POOL_DRIVE_NOT_TESTABLE 0x40000000	The disk is a member of a storage pool but does not meet implementation-specific criteria for testing.
DISK_POOL_CLUSTERED 0x80000000	The disk is a member of a storage pool, and the storage pool to which it belongs is a cluster resource.

**ExtendedFlags:** Additional information about the disk. It MUST<u><8></u> be one or more of the following values bitwise OR'd together.

Value	Meaning
DISK_EX_SPLITPOOLCONFIG 0x00000001	The storage pool drive is configured for both pool and non-pool data.
DISK_EX_POOL_NOT_CLUSTERABLE 0x00000002	The storage pool drive is part of a pool that is not suitable for failover clustering.

**pwszPoolName:** A null-terminated string indicating the name of the storage pool that the disk is a member of. If the disk is not a member of a storage pool, this field MUST be initialized to NULL.

Memory is allocated by the server and MUST be freed by the client.

[MS-CSVP] — v20140502 Failover Cluster: Setup and Validation Protocol (ClusPrep)

pwszPage83Id: A null-terminated string containing a VPD 83h identifier (see [SPC-3] section 7.6.3) associated with the addressed logical unit number. The VPD 83h ASSOCIATION field (see [SPC-3] table 297) has the value 00bh, and IDENTIFIER TYPE (see [SPC-3] table 298) equal to SCSI name string (8h), NAA (3h), or EUI-64 based (2h).

The order of precedence when choosing a VPD 83h identifier to return is: **SCSI name string** type has precedence over **NAA** or **EUI-64 based**, and **NAA** has precedence over **EUI-64 based**.

Memory is allocated by the server and MUST be freed by the client.

- **pwszSerialNumber:** A null-terminated string containing the VPD page 80h (**Unit Serial Number**). This field is optional, according to [SPC-3] (it may be all spaces). Memory for this string is allocated by the server and MUST be freed by the client.
- **guidPoolId:** The identifier of the storage pool that the disk is a member of. If the disk is not a member of a storage pool, this field MUST be initialized to GUID\_NULL.

# 2.2.7 REGISTERED\_DSM

The REGISTERED\_DSM packet contains information about a single **Device-Specific Module** (**DSM**).

0	1	2	3	4	5	6	7	8	9	1 0	1	2	3	4	5	6	7	8	9	2 0	1	2	3	4	5	6	7	8	9	3 0	1
														D	sm	Nam	ne														
-																															
															•																
											([	Dsm	nNa	me	cor	t'd f	for	24 r	ow	ıs)											
														Ma	jor\	/ers	ion														
														Mir	۱or\	/ers	ion														
														Pro	odu	ctBu	iild														

[MS-CSVP] — v20140502 Failover Cluster: Setup and Validation Protocol (ClusPrep)

Copyright © 2014 Microsoft Corporation.

QfeNumber

DsmName (128 bytes): The name of the DSM.

MajorVersion (4 bytes): The major version of the driver.

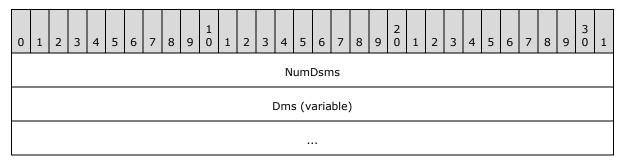
MinorVersion (4 bytes): The minor version of the driver.

**ProductBuild (4 bytes):** The build number of the driver.

QfeNumber (4 bytes): The QFE number of the driver.

# 2.2.8 REGISTERED\_DSMS

The REGISTERED\_DSMS packet contains a list of <u>REGISTERED\_DSM</u> structures and their count.



**NumDsms (4 bytes):** The number of REGISTERED\_DSM structures that directly follow this field.

Dms (variable): An array of valid REGISTERED\_DSM structures.

# 2.2.9 STORAGE\_DEVICE\_ID\_DESCRIPTOR

The STORAGE\_DEVICE\_ID\_DESCRIPTOR structure contains identifiers for a given storage device.

0	1	2	3	4	5	6	7	8	9	1 0	1	2	3	4	5	6	7	8	9	2 0	1	2	3	4	5	6	7	8	9	3 0	1
	Version																														
	Size																														
													Nur	nbe	erOf	Ide	ntifi	ers													
	Identifiers (variable)																														

**Version (4 bytes):** A number that is the version of the structure. The value is not important, but an implementation MUST return the same value for all servers running that implementation.

[MS-CSVP] — v20140502 Failover Cluster: Setup and Validation Protocol (ClusPrep)

Copyright © 2014 Microsoft Corporation.

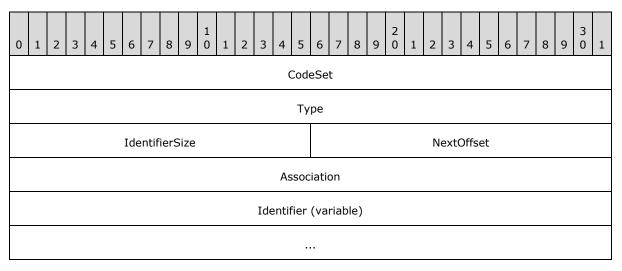
Size (4 bytes): The size, in bytes, of the structure.

**NumberOfIdentifiers (4 bytes):** The number of identifiers in the **Identifiers** area of the structure.

**Identifiers (variable):** A set of <u>STORAGE IDENTIFIER</u> structures. The first structure starts at the start of this field.

#### 2.2.10 STORAGE\_IDENTIFIER

The STORAGE\_IDENTIFIER structure contains an identifier for a storage device.



- **CodeSet (4 bytes):** This field has the same meaning and possible values as the **CODE SET** field described in [SPC-3] section 7.6.3.1.
- **Type (4 bytes):** This field has the same meaning and possible values as the **IDENTIFIER TYPE** field described in [SPC-3] section 7.6.3.1.

IdentifierSize (2 bytes): The length, in bytes, of the Identifier field.

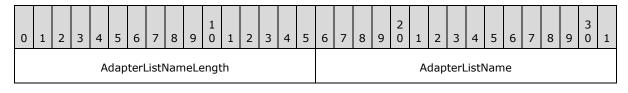
**NextOffset (2 bytes):** The offset, in bytes, from the start of this structure to the next STORAGE\_IDENTIFIER structure.

**Association (4 bytes):** This field has the same meaning and possible values as the **ASSOCIATION** field described in [SPC-3] section 7.6.3.1.

**Identifier (variable):** This field has the same meaning as the **IDENTIFIER** field described in [SPC-3] section 7.6.3.1.

#### 2.2.11 ADAPTERLIST

An ADAPTERLIST contains a list of information about the network adapters on a given system.



[MS-CSVP] — v20140502 Failover Cluster: Setup and Validation Protocol (ClusPrep)

Copyright © 2014 Microsoft Corporation.

Release: Thursday, May 15, 2014

······································	
(AdapterListName	cont'd for 4 rows)
ServerNameLength	ServerName (variable)
NumberOfAdapters	Adapter (variable)
NumberOfGuids	Guid (variable)

AdapterListNameLength (2 bytes): An unsigned short that MUST contain the value 0x002E.

- AdapterListName (46 bytes): MUST be the UNICODE string "class mscs::AdapterList" without a terminating null character.
- ServerNameLength (2 bytes): An unsigned short that MUST contain the size in bytes of the ServerName field.
- **ServerName (variable):** MUST be the fully qualified domain name (FQDN) of the server as a Unicode string without a terminating null character.
- **NumberOfAdapters (2 bytes):** An unsigned short that MUST contain the number of **Adapter** items that follow it.
- **Adapter (variable):** MUST be a valid <u>ADAPTER</u> structure.
- **NumberOfGuids (2 bytes):** An unsigned short that MUST contain the number of **Guid** items that follow it.
- **Guid (variable):** MUST be a valid <u>SERIALIZEDGUID</u> structure. The number of **Guids** MUST be greater than or equal to 2 multiplied by the value of **NumberOfAdapters**.

[MS-CSVP] — v20140502 Failover Cluster: Setup and Validation Protocol (ClusPrep)

Copyright © 2014 Microsoft Corporation.

# 2.2.12 SERIALIZEDGUID

The SERIALIZEDGUID contains a GUID in string format.

0	1	2	3	4	5	6	7	8	9	1 0	1	2	3	4	5	6	7	8	9	2 0	1	2	3	4	5	6	7	8	9	3 0	1
GuidLength													•			Gι	uid														
																•															
												(G	Guid	cor	nt'd	for	10	row	s)												

**GuidLength (2 bytes):** An unsigned short that MUST be 0x0048.

**Guid (72 bytes):** MUST be the Unicode string UUID as defined in [C706].

# 2.2.13 ADAPTER

The ADAPTER structure contains information about a single network adapter on the system.

0	1	2	3	4	5	6	7	8	9	1 0	1	2	3	4	5	6	7	8	9	2 0	1	2	3	4	5	6	7	8	9	3 0	1
					Ada	apte	erNa	ime	Len	gth												Ada	pte	erNa	ime						
																•															
																•															

[MS-CSVP] — v20140502 Failover Cluster: Setup and Validation Protocol (ClusPrep)

Copyright © 2014 Microsoft Corporation.

o
ows)
Description (variable)
FriendlyName (variable)
Name (variable)
Prefix (variable)
PhysicalAddress (variable)
Address
vs)

Copyright © 2014 Microsoft Corporation.

Release: Thursday, May 15, 2014

		NumberOfGate	ewayAddresses												
	Gateway	/Address													
	(GatewayAddress	cont'd for 24 rows)													
	Adapte	erType													
	Tunne	elType													
	Opers	Status													
DhcpEnabled	InternalNetwork	ClusterAdapter													

AdapterNameLength (2 bytes): An unsigned short that MUST be the value 0x0026.

**AdapterName (38 bytes):** MUST be the Unicode string "class mscs::Adapter" without a terminating null character.

- **DescriptionLength (2 bytes):** An unsigned short that MUST contain the size, in bytes, of the **Description** field.
- **Description (variable):** A user-friendly description of the adapter, the value of which is implementation-specific. The string SHOULD be unique for ADAPTERs in an <u>ADAPTERLIST</u>. MUST be a Unicode string without a terminating null character.
- FriendlyNameLength (2 bytes): An unsigned short that MUST contain the size, in bytes, of the FriendlyName field.
- **FriendlyName (variable):** A user-friendly name to identify the adapter, the value of which is implementation-specific. The string MUST be unique for ADAPTERs in an ADAPTERLIST. MUST be a Unicode string without a terminating null character.
- **NameLength (2 bytes):** An unsigned short that MUST contain the size, in bytes, of the **Name** field.

[MS-CSVP] — v20140502 Failover Cluster: Setup and Validation Protocol (ClusPrep)

Copyright © 2014 Microsoft Corporation.

Release: Thursday, May 15, 2014

- **Name (variable):** The name that the adapter identifies itself as, the value of which is implementation-specific. The string MUST be unique for ADAPTERs in an ADAPTERLIST. MUST be a Unicode string without a terminating null character.
- **NumberOfPrefixes (2 bytes):** An unsigned short that MUST be the number of following **Prefix** elements.
- **Prefix (variable):** MUST be a valid <u>IPPREFIX</u> structure. Contains the associated prefix lengths for the addresses of the adapter listed in the **Address** field.
- **PhysicalAddressLength (2 bytes):** An unsigned short that MUST contain the size, in bytes, of the **PhysicalAddress** field.
- **PhysicalAddress (variable):** MUST be a Unicode string without a terminating null character. The value of the string is the string representation in hexadecimal of the Media Access Control (MAC) address of the adapter. If the **AdapterType** field is IF\_TYPE\_ETHERNET\_CSMACD (0x0000006), this string MUST be in the form "AA-BB-CC-DD-EE-FF", where AA is the 2-byte hexadecimal representation of the first byte of the MAC address, BB is the 2-byte representation of the second byte of the MAC address, etc., to FF, the 2-byte representation of the sixth byte of the MAC address. Alphabetic characters (A-F) in the hexadecimal representations MUST be capitalized. If the **AdapterType** field is some value other than IF\_TYPE\_ETHERNET\_CSMACD, then the same form is used. If the MAC address has fewer than 8 bytes, the server SHOULD set characters beyond the length of the MAC address to 0x00.
- **NumberOfAddresses (2 bytes):** An unsigned short that MUST be the number of following **Address** elements.
- **Address (128 bytes):** The addresses of the adapter. MUST be laid out as a sockaddr\_in or sockaddr\_in6 structure as specified in [RFC2553]. The remaining bytes SHOULD be set to 0x00.
- **NumberOfGatewayAddresses (2 bytes):** An unsigned short that MUST be the number of following **GatewayAddress** structures.
- **GatewayAddress (128 bytes):** The addresses of the network gateway. MUST be laid out as a sockaddr\_in or sockaddr\_in6 structure as specified in [RFC2553]. The remaining bytes SHOULD be set to 0x00.
- **AdapterType (4 bytes):** A constant that describes the adapter type. MUST be one of the values specified by the Internet Assigned Numbers Authority (IANA) [IANAifType].
- **TunnelType (4 bytes):** A constant that describes the type of tunnel protocol that the adapter supports. MUST be one of the values defined by the IANA [IANAifType] or 0.

Value	Meaning
1 — 15	A tunnel type defined by the IANA [IANAifType].
TUNNEL_TYPE_NONE 0	A tunnel type was not specified.

**OperStatus (4 bytes):** A number representing the status of the adapter. MUST be one of the values defined in [RFC2863].

**DhcpEnabled (1 byte):** MUST be set to 0x01 if the adapter is enabled for **Dynamic Host Configuration Protocol (DHCP)**; otherwise, the value MUST be 0x00.

[MS-CSVP] — v20140502 Failover Cluster: Setup and Validation Protocol (ClusPrep)

Copyright © 2014 Microsoft Corporation.

Release: Thursday, May 15, 2014

Value	Meaning
0x01	The adapter is enabled for DHCP.
0x00	The adapter is not enabled for DHCP.

**InternalNetwork (1 byte):** MUST be set to 0x01 if the adapter is recommended by the implementation to be suitable as a private network; otherwise, the value MUST be set to 0x00. A private network is specified in [MS-CMRP] section 3.1.1.7. The algorithm to determine private network suitability is implementation-specific.

Value	Meaning
0x01	The adapter is recommended by the implementation to be suitable as a private network.
0x00	The adapter is not recommended by the implementation to be suitable as a private network.

**ClusterAdapter (1 byte):** MUST be set to 0x01 if the adapter is determined to be a cluster adapter; otherwise, the value MUST be set to 0x00. A cluster adapter is a virtual adapter managed by the cluster software, but is not a cluster network interface as specified in [MS-CMRP]. In a given ADAPTERLIST, there SHOULD be exactly one ADAPTER with **ClusterAdapter** set to 1.

Value	Meaning
0x01	The adapter is a cluster adapter.
0x00	The adapter is not a cluster adapter.

# 2.2.14 IPPREFIX

The IPPREFIX structure contains an IP address and the prefix length of its associated network.

C	1	L 2	. 3	3	4	5	6	7	8	9	1 0	1	2	3	4	5	6	7	8	9	2 0	1	2	3	4	5	6	7	8	9	3 0	1
															E	ndp	ooin	t														
																	•															
																	•															
																	•															

[MS-CSVP] — v20140502 Failover Cluster: Setup and Validation Protocol (ClusPrep)

Copyright © 2014 Microsoft Corporation.

(Endpoint cont'd for 24 rows)
PrefixLength

**Endpoint (128 bytes):** MUST be laid out as a sockaddr\_in or sockaddr\_in6 structure as specified in [RFC2553]. The remaining bytes SHOULD be set to 0x00.

**PrefixLength (4 bytes):** The prefix length of the associated network of the IP address in **Endpoint**.

# 2.2.15 CLUSTER\_NETWORK\_PROFILE

The **CLUSTER\_NETWORK\_PROFILE** enumeration defines the valid values for network adapter firewall profiles. When the server firewall enforces policies specified in [MS-FASP], the server SHOULD determine the network adapter firewall profile by querying the server firewall for the network adapter profile and mapping that value as specified below.

```
typedef enum _CLUSTER_NETWORK_PROFILE
{
   ClusterNetworkProfilePublic = 0x00,
   ClusterNetworkProfilePrivate = 0x01,
   ClusterNetworkProfileDomainAuthenticated = 0x02
} CLUSTER_NETWORK_PROFILE,
 *PCLUSTER NETWORK PROFILE;
```

ClusterNetworkProfilePublic: See FW\_PROFILE\_TYPE\_PUBLIC in [MS-FASP] section 2.2.2.

**ClusterNetworkProfilePrivate:** See **FW\_PROFILE\_TYPE\_PRIVATE** in [MS-FASP] section 2.2.2.

**ClusterNetworkProfileDomainAuthenticated:** See **FW\_PROFILE\_TYPE\_DOMAIN** in [MS-FASP] section 2.2.2.

# 2.2.16 ADAPTERLIST2

An ADAPTERLIST2 contains a list of information about the network adapters on a given system.

0	1	2	3	4	5	6	7	8	9	1 0	1	2	3	4	5	6	7	8	9	2 0	1	2	3	4	5	6	7	8	9	3 0	1
AdapterList2IdentifierLength														AdapterList2Identifier																	
	ServerNameLength														ServerName (variable)																
																•															
NumberOfAdapter2s																		Ad	apte	er2	(va	riab	le)								

[MS-CSVP] — v20140502 Failover Cluster: Setup and Validation Protocol (ClusPrep)

Copyright © 2014 Microsoft Corporation.

NumberOfGuids	Guid (variable)

- **AdapterList2IdentifierLength (2 bytes):** An unsigned short that MUST contain the value 0x0002.
- AdapterList2Identifier (2 bytes): An unsigned short that MUST contain the value 0x227A.
- ServerNameLength (2 bytes): An unsigned short that MUST contain the size, in bytes, of the ServerName field.
- **ServerName (variable):** This field MUST be the **fully qualified domain name (FQDN)** of the server represented as a Unicode string without a terminating null character.
- NumberOfAdapter2s (2 bytes): An unsigned short that MUST contain the number of Adapter items that follow it.
- Adapter2 (variable): This field MUST be a valid <u>ADAPTER2</u> structure.
- **NumberOfGuids (2 bytes):** An unsigned short that MUST contain the number of **Guid** items that follow it.
- **Guid (variable):** This field MUST be a valid <u>SERIALIZEDGUID</u> structure. The number of **Guids** MUST be greater than or equal to 2 multiplied by the value of **NumberOfAdapters**.

# 2.2.17 ADAPTER2

The ADAPTER2 structure contains information about a single network adapter on the system.

0	1	2	3	4	5	6	7	8	9	1 0	1	2	3	4	5	6	7	8	9	2 0	1	2	3	4	5	6	7	8	9	3 0	1
	Adapter2IdentifierLength																				Ac	lapt	:er2	Ide	ntifi	er					
	DescriptionLength																				Des	crip	tior	ı (va	aria	ble)	)				
	I 															·															
	FriendlyNameLength															FriendlyName (variable)															
						Na	mel	Leng	gth												Ν	lam	e (\	aria	able	e)					
	NumberOfPrefixes													Prefix (variable)																	

[MS-CSVP] — v20140502 Failover Cluster: Setup and Validation Protocol (ClusPrep)

Copyright © 2014 Microsoft Corporation.

PhysicalAddressLength	PhysicalAddress (variable)
NumberOfAddresses	Address
(Address cont'd for 24 rows)	
	NumberOfGatewayAddresses
GatewayAddress	
(GatewayAddress cont'd for 24 rows)	
InterfaceIndex	

Copyright © 2014 Microsoft Corporation.

AdapterType			
TunnelType			
OperStatus			
DhcpEnabled	InternalNetwork	ClusterAdapter	ConnectedToiSCSI
LinkSpeed			
RdmaCapable	RssCapable		

Adapter2IdentifierLength (2 bytes): An unsigned short that MUST be the value 0x0002.

- Adapter2Identifier (2 bytes): An unsigned short that MUST be the value 0x227B.
- **DescriptionLength (2 bytes):** An unsigned short that MUST contain the size, in bytes, of the **Description** field.
- **Description (variable):** A user-friendly description of the adapter, the value of which is implementation-specific. The string SHOULD be unique within the set of ADAPTER2s in an <u>ADAPTERLIST2</u>. This field MUST be a Unicode string without a terminating null character.
- FriendlyNameLength (2 bytes): An unsigned short that MUST contain the size, in bytes, of the FriendlyName field.
- **FriendlyName (variable):** A user-friendly name to identify the adapter, the value of which is implementation-specific. The string MUST be unique within the set of ADAPTER2s in an ADAPTERLIST2. This field MUST be a Unicode string without a terminating null character.
- **NameLength (2 bytes):** An unsigned short that MUST contain the size, in bytes, of the **Name** field.
- **Name (variable):** The name that the adapter identifies itself as, the value of which is implementation-specific. The string MUST be unique within the set of ADAPTER2s in an ADAPTERLIST2. This field MUST be a Unicode string without a terminating null character.
- NumberOfPrefixes (2 bytes): An unsigned short that MUST be the number of elements in the Prefix field.
- **Prefix (variable):** This field MUST be a valid <u>IPPREFIX</u> structure. Contains the associated prefix lengths for the addresses of the adapter listed in the **Address** field.
- **PhysicalAddressLength (2 bytes):** An unsigned short that MUST contain the size, in bytes, of the **PhysicalAddress** field.
- **PhysicalAddress (variable):** This field MUST be a Unicode string without a terminating null character. The value of the string is the string representation in hexadecimal of the Media Access Control (MAC) address of the adapter. If the **AdapterType** field is IF\_TYPE\_ETHERNET\_CSMACD (0x0000006), this string MUST be in the form "AA-BB-CC-DD-EE-FF", where AA is the 2-byte hexadecimal representation of the first byte of the MAC

[MS-CSVP] — v20140502 Failover Cluster: Setup and Validation Protocol (ClusPrep)

Copyright © 2014 Microsoft Corporation.

address, BB is the 2-byte representation of the second byte of the MAC address, and continuing in like fashion to the end of the string, where FF is the 2-byte representation of the sixth byte of the MAC address. Alphabetic characters (A–F) in the hexadecimal representations MUST be capitalized. If the **AdapterType** field is some value other than IF\_TYPE\_ETHERNET\_CSMACD, then the same form is used. If the MAC address has fewer than 8 bytes, the server SHOULD treat bytes beyond the length of the MAC address as 0x00.

- NumberOfAddresses (2 bytes): An unsigned short that MUST be the number of elements in the Address field.
- Address (128 bytes): The addresses of the adapter. This field MUST be laid out as a sockaddr\_in or sockaddr\_in6 structure as specified in [RFC2553]. The remaining bytes SHOULD be set to 0x00.
- NumberOfGatewayAddresses (2 bytes): An unsigned short that MUST be the number of elements in the GatewayAddress field.
- **GatewayAddress (128 bytes):** The addresses of the network gateway. This field MUST be laid out as a sockaddr\_in or sockaddr\_in6 structure as specified in [RFC2553]. The remaining bytes SHOULD be set to 0x00.
- **InterfaceIndex (4 bytes):** The client MUST ignore this value.
- **AdapterType (4 bytes):** A constant that describes the adapter type. This field MUST be one of the values specified by the Internet Assigned Numbers Authority (IANA) [IANAifType].
- **TunnelType (4 bytes):** A constant that describes the type of tunnel protocol that the adapter supports. This field MUST be one of the values defined by the IANA [IANAifType] or 0.

Value	Meaning
1 - 15	A tunnel type defined by IANA [IANAifType].
TUNNEL_TYPE_NONE 0	A tunnel type was not specified.

- **OperStatus (4 bytes):** A number representing the status of the adapter. MUST be one of the values defined in [RFC2863].
- **DhcpEnabled (1 byte):** This field MUST be set to 0x01 if the adapter is enabled for Dynamic Host Configuration Protocol (DHCP); otherwise, the value MUST be 0x00.

Value	Meaning
0x01	The adapter is enabled for DHCP.
0x00	The adapter is not enabled for DHCP.

**InternalNetwork (1 byte):** This field MUST be set to 0x01 if the adapter is recommended by the implementation to be suitable as a private network; otherwise, the value MUST be set to 0x00. A private network is specified in [MS-CMRP] section 3.1.1.7. The algorithm to determine private network suitability is implementation-specific.

[MS-CSVP] — v20140502 Failover Cluster: Setup and Validation Protocol (ClusPrep)

Copyright © 2014 Microsoft Corporation.

Valu	Meaning
0x01	The adapter is recommended by the implementation to be suitable as a private network.
0x00	The adapter is not recommended by the implementation to be suitable as a private network.

**ClusterAdapter (1 byte):** This field MUST be set to 0x01 if the adapter is determined to be a cluster adapter; otherwise, the value MUST be set to 0x00. A cluster adapter is a virtual adapter managed by the cluster software, but is not a cluster network interface as specified in [MS-CMRP]. In a given ADAPTERLIST2, there SHOULD be exactly one ADAPTER2 with **ClusterAdapter** set to 0x01.

Value	Meaning
0x01	The adapter is a cluster adapter.
0x00	The adapter is not a cluster adapter.

**ConnectedToiSCSI (1 byte):** This field MUST be set to 0x01 if the server is configured to use the adapter to fulfill the Initiator role in the iSCSI protocol.

Value	Meaning
0x01	The server is configured to use the adapter to fulfill the Initiator role in the iSCSI protocol.
0x00	The server is not configured to use the adapter to fulfill the Initiator role in the iSCSI protocol.

- **LinkSpeed (8 bytes):** This field MUST be set to the number of bytes per second the server can transmit and receive using the adapter.
- **RdmaCapable (1 byte):** This field MUST be set to 0x01 if the adapter is recommended by the implementation for efficiency in transfer of large data payloads, such as for Remote Direct Memory Access. The algorithm by which a server implementation determines whether an adapter is recommended for efficiency in transfer of large data payloads is implementation-specific.

Value	Meaning
0x01	The adapter is recommended by the implementation for efficiency in transfer of large data payloads.
0x00	The adapter is not recommended by the implementation for efficiency in transfer of large data payloads.

**RssCapable (1 byte):** This field MUST be set to 0x01 if the adapter is recommended by the implementation for efficiency in processing received data across multiple processors. The algorithm by which a server implementation determines whether an adapter is recommended for efficiency in processing received data across multiple processors is implementation-specific.

[MS-CSVP] — v20140502 Failover Cluster: Setup and Validation Protocol (ClusPrep)

Copyright © 2014 Microsoft Corporation.

Valu	Meaning
0x01	The adapter is recommended by the implementation for efficiency in processing received data across multiple processors.
0x00	The adapter is not recommended by the implementation for efficiency in processing received data across multiple processors.

### 2.2.18 NODE\_ROUTE\_INFO

A client uses a **NODE\_ROUTE\_INFO** structure<<u>>></u> to add routes that share the same remoteVirtualIP IP address field.

The IP addresses in the **remoteVirtualIP** field and the elements of the **localUnicastIPs** array and the **remoteUnicastIPs** array can be either **IPv4** or **IPv6** and are contained in Unicode strings. IPv4 addresses MUST be represented in dotted decimal notation. IPv6 addresses MUST be represented in the form specified by [RFC1924].

```
typedef struct NODE_ROUTE_INFO {
  BSTR remoteVirtualIP;
  SAFEARRAY(BSTR) localUnicastIPs;
  SAFEARRAY(BSTR) remoteUnicastIPs;
  SAFEARRAY(ULONG) indices;
} NODE ROUTE INFO;
```

- remoteVirtualIP: An IP address that is common to all routes designated by the NODE\_ROUTE\_INFO data structure. A client uses a remoteVirtualIP as the common identifier for all communication routes to a remote host.
- **localUnicastIPs:** An array of IP addresses. A client sets the elements of **localUnicastIPs** to the IP addresses from which the server can send network traffic to a remote host.
- **remoteUnicastIPs:** An array of IP addresses. A client sets the elements of **remoteUnicastIPs** to the IP address to which network traffic can be sent on a remote host.
- **indices:** An array of unsigned integers that MUST be unique among all indices specified in all **NODE\_ROUTE\_INFO** structures contained in an **ADD\_ROUTES\_REQUEST** structure.

### 2.2.19 ADD\_ROUTES\_REQUEST

The **ADD\_ROUTES\_REQUEST** structure<<u>10></u> designates a collection of communication routes to monitor for status and packet loss. The manifestation of a communication route is implementation-specific. A communication route includes network **endpoints**, identified by IP addresses, between which packets can be sent and received.

```
typedef struct ADD_ROUTES_REQUEST {
  BSTR localVirtualIP;
  SAFEARRAY(NODE_ROUTE_INFO) nodeRouteInfos;
} ADD_ROUTES_REQUEST;
```

**localVirtualIP:** The IP address that is common to all routes initiated from a server. Typically a client uses an arbitrary **localVirtualIP** as the common identifier for all communication routes

[MS-CSVP] — v20140502 Failover Cluster: Setup and Validation Protocol (ClusPrep)

Copyright © 2014 Microsoft Corporation.

from the server to any remote host. The IP address is represented as a Unicode string and can be either IPv4 or IPv6. IPv4 addresses MUST be represented in dotted decimal notation. IPv6 addresses MUST be represented in the form specified by [RFC1924].

**nodeRouteInfos:** An array of **NODE ROUTE INFO** objects.

#### 2.2.20 ROUTE\_STATUS

The **ROUTE\_STATUS** enumeration <<u>11></u> defines the possible states of a communication route.

```
typedef enum ROUTE_STATUS
{
    DOWN,
    UP,
    UP_DOWN = // route changed status more than once during the timeout
} ROUTE STATUS;
```

**DOWN:** Using implementation-specific mechanisms, the server deemed the route unsuitable for communication to the remote host.

**UP:** Using implementation-specific mechanisms, the server deemed the route suitable for communication to the remote host.

**UP\_DOWN:** Using implementation-specific mechanisms, the server deemed the route neither consistently suitable nor consistently unsuitable for communication to the remote host.

### 2.2.21 ROUTE\_LOSS\_AND\_STATE

The **ROUTE\_LOSS\_AND\_STATE** structure<12> contains information about a route's packet loss and its status.

```
typedef struct ROUTE_LOSS_AND_STATE {
  ULONG packetLoss;
  ROUTE_STATUS status;
} ROUTE LOSS AND STATE;
```

**packetLoss:** A value between 0x00000000 and 0x0000064. Designates the reliability of communication on the route measured by the server using implementation-specific mechanisms. A value of 0x00000000 represents most reliable, and 0x00000064 designates least reliable. A server sends a collection of network packets to the remote host and measures the number of packets that are successfully delivered.

status: The status of the communication route.

#### 2.2.22 ADD\_ROUTES\_REPLY

The **ADD\_ROUTES\_REPLY** structure<<u>13></u> contains information about packet loss and route status for routes previously added by the client.

```
typedef struct ADD_ROUTES_REPLY {
   SAFEARRAY(ULONG) indices;
   SAFEARRAY(ROUTE_LOSS_AND_STATE) replies;
   BOOLEAN routeUnavailable;
```

[MS-CSVP] — v20140502 Failover Cluster: Setup and Validation Protocol (ClusPrep)

Copyright © 2014 Microsoft Corporation.

**indices:** An array of unsigned integers matching the indices previously designated by the client in an <u>ADD\_ROUTES\_REQUEST</u> data structure.

**replies:** An array of **ROUTE LOSS AND STATE (section 2.2.21)** objects representing the communication data collected by the server using implementation-specific mechanisms.

routeUnavailable: A value of TRUE indicates that the server was not in the correct state to set the remaining fields of the ROUTE\_LOSS\_AND\_STATE data structure. In this case, the indices and replies fields MUST be ignored.

[MS-CSVP] — v20140502 Failover Cluster: Setup and Validation Protocol (ClusPrep)

Copyright © 2014 Microsoft Corporation.

# **3** Protocol Details

The client side of this protocol is simply a pass-through. That is, no additional timer or other state is required on the client side of this protocol. Calls made by the higher-layer protocol or application are passed directly to the transport, and the results returned by the transport are passed directly back to the higher-layer protocol or application.

### **3.1 Common Client Details**

The client side of the Failover Cluster: Setup and Validation Protocol (ClusPrep) is implemented by all client interfaces on a per configuration basis.  $\leq 14 >$ 

### 3.1.1 Abstract Data Model

None.

## 3.1.2 Timers

None.

## 3.1.3 Initialization

None.

### 3.1.4 Message Processing Events and Sequencing Rules

None.

### 3.1.5 Timer Events

None.

## 3.1.6 Other Local Events

None.

### 3.2 IClusterStorage2 Server Details

### 3.2.1 Abstract Data Model

This section describes a conceptual model of possible data organization that an implementation maintains to participate in this protocol. The described organization is provided to facilitate the explanation of how the protocol behaves. This document does not mandate that implementations adhere to this model as long as their external behavior is consistent with that described in this document.

The server MUST implement the following elements:

**ClusPrepDisk:** A **ClusPrepDisk** is an object that is associated with a disk that is accessible to the server and implements the target role in the SCSI-3 protocol [SPC-3] with the server fulfilling the role of initiator. A disk associated with a **ClusPrepDisk** is typically a storage device.

[MS-CSVP] — v20140502 Failover Cluster: Setup and Validation Protocol (ClusPrep)

Copyright © 2014 Microsoft Corporation.

Release: Thursday, May 15, 2014

43 / 166

ClusPrepDisk.CPrep\_DiskId: A ClusPrepDisk has identification properties as specified in the CPREP\_DISKID (section 2.2.2) structure.

- ClusPrepDisk.DiskProps: A ClusPrepDisk has configuration properties as specified in the DISK PROPS (section 2.2.5) or the DISK PROPS EX (section 2.2.6) structure.
- **ClusPrepDisk.AttachedState:** A **ClusPrepDisk** has an attach state that is either Attached or Not Attached as specified in <u>CprepDiskAttach (section 3.2.4.14)</u>.
- ClusPrepDisk.OwnedState: A ClusPrepDisk has an owned state that is NotOwned, OwnedButNotByThisServer, or OwnedByThisServer. ClusPrepDisk.OwnedState transitions between NotOwned and OwnedByThisServer as specified in <u>CprepDiskPRArbitrate (section</u> 3.2.4.15) and <u>CprepDiskStopDefense (section 3.2.4.6)</u>.
- ClusPrepDisk.OnlineState: A ClusPrepDisk has an online state that is either Online or Not Online as specified in <u>CprepDiskOnline (section 3.2.4.7)</u> and <u>CprepDiskSetOnline</u> (section 3.2.4.26).

The disk associated with a **ClusPrepDisk** can have one or more **partitions**. Partitions are numbered from zero to the number of partitions on that disk minus one.

Partitions are associated with **volumes** that can have a file system. Partitions and volumes are accessible when **ClusPrepDisk.OnlineState** is equal to Online. How partitions and volumes are manipulated and associated with each other with respect to a disk is implementation-specific.

ClusPrepDiskList: A ClusPrepDiskList is an unordered list of ClusPrepDisks.

See **CprepPrepareNodePhase2 (section 3.2.4.4)** for more information on how the **ClusPrepDiskList** is constructed.

- **Prepare State:** A server maintains its prepare state, which indicates whether it is capable of handling all of the methods in the interface. Possible values can be Initial, Preparing, or Online.
- **Latency Time Source:** A server maintains a **time source** that can be used to measure the latency of an operation in millisecond granularity. For example, a server typically has a local time source that reports the time of day or that reports the elapsed time since the server computer booted.

#### 3.2.2 Timers

No protocol timers are required beyond those used internally by RPC to implement resiliency to network outages, as specified in [MS-RPCE] section 3.2.3.2.1.

#### 3.2.3 Initialization

The Failover Cluster: Setup and Validation IClusterStorage2 Remote Protocol server MUST be initialized by registering the RPC interface and listening on the RPC **well-known endpoint**, as specified in section <u>2.1</u>. The server MUST then wait for Failover Cluster: Setup and Validation IClusterStorage2 Remote Protocol clients to establish connections.

The **Prepare State** is initialized to Initial.

The ClusPrepDiskList is initialized to an empty list.

[MS-CSVP] — v20140502 Failover Cluster: Setup and Validation Protocol (ClusPrep)

Copyright © 2014 Microsoft Corporation.

### 3.2.4 Message Processing Events and Sequencing Rules

This protocol MUST indicate to the RPC runtime that it is to perform a strict **Network Data Representation (NDR)** data consistency check at target level 6.0, as specified in section <u>3</u> of <u>[MS-RPCE]</u>.

This protocol MUST indicate to the RPC runtime that it is to reject a NULL unique or full pointer with nonzero conformant value, as specified in section  $\underline{3}$  of [MS-RPCE].

The server MUST fail a method with error 0x80070548 (ERROR\_INVALID\_SERVER\_STATE) if the server's **Prepare State** (3.2.1) is not correct for that method. The required **Prepare State** is as follows:

- <u>CprepPrepareNode (section 3.2.4.3)</u> requires Prepare State Initial.
- <u>CprepPrepareNodePhase2 (section 3.2.4.4)</u> requires Prepare State Preparing.
- All other methods require **Prepare State** Online.

Once the server's **Prepare State** is Online, it remains Online until the DCOM object exporter removes the application-specific state associated with the <u>IClusterStorage2</u> interface, as defined in <u>[MS-DCOM]</u> section 1.3.6.

A **ClusPrepDisk** object has three state variables, as specified in section <u>3.2.1</u>: **ClusPrepDisk.AttachedState**, **ClusPrepDisk.OwnedState**, and **ClusPrepDisk.OnlineState**. These states are related as follows:

- ClusPrepDisk.AttachedState MUST be Attached in order for ClusPrepDisk.OwnedState to be OwnedByThisServer.
- ClusPrepDisk.OwnedState MUST be OwnedByThisServer in order for ClusPrepDisk.OnlineState to be Online.

Methods in the protocol that take a <u>CPREP\_DISKID (section 2.2.2)</u> as an input parameter have requirements on the values of **ClusPrepDisk.AttachedState**, **ClusPrepDisk.OwnedState**, and **ClusPrepDisk.OnlineState**. The server MUST accept the following methods regardless of the values of **ClusPrepDisk.AttachedState**, **ClusPrepDisk.OwnedState**, and **ClusPrepDisk.OnlineState**:

- <u>CprepDiskGetProps (section 3.2.4.5)</u>
- <u>CprepDiskGetUniqueIds (section 3.2.4.13)</u>
- CprepDiskAttach (section 3.2.4.14)
- <u>CprepDiskGetUniqueIds3 (section 3.4.4.1)</u>

For the following methods, the server MUST require that the value of **ClusPrepDisk.AttachedState** is equal to Attached:

- CprepDiskRawRead (section 3.2.4.1)
- CprepDiskRawWrite (section 3.2.4.2)
- <u>CprepDiskVerifyUnique (section 3.2.4.8)</u>
- <u>CprepDiskPRArbitrate (section 3.2.4.15)</u>

Copyright © 2014 Microsoft Corporation.

- <u>CprepDiskPRRegister (section 3.2.4.16)</u>
- <u>CprepDiskPRUnRegister (section 3.2.4.17)</u>
- <u>CprepDiskPRReserve (section 3.2.4.18)</u>
- <u>CprepDiskPRRelease (section 3.2.4.19)</u>
- <u>CprepDiskGetArbSectors (section 3.2.4.21)</u>
- <u>CprepDiskIsPRPresent (section 3.2.4.22)</u>
- <u>CprepDiskPRPreempt (section 3.2.4.23)</u>
- <u>CprepDiskPRClear (section 3.2.4.24)</u>
- <u>CprepDiskIsOnline (section 3.2.4.25)</u>
- <u>CprepDiskIsReadable (section 3.2.4.28)</u>
- <u>CprepDiskPRRegister3 (section 3.4.4.9)</u>
- <u>CprepDiskFindKey3 (section 3.4.4.10)</u>
- <u>CprepDiskPRPreempt3 (section 3.4.4.11)</u>
- <u>CprepDiskPRReserve3 (section 3.4.4.12)</u>
- <u>CprepDiskIsPRPresent3 (section 3.4.4.13)</u>
- <u>CprepDiskPRRelease3 (section 3.4.4.14)</u>
- <u>CprepDiskPRClear3 (section 3.4.4.15)</u>

For the following methods, the server MUST additionally require that the value of **ClusPrepDisk.OwnedState** is equal to OwnedByThisServer:

- <u>CprepDiskStopDefense (section 3.2.4.6)</u>
- <u>CprepDiskOnline (section 3.2.4.7)</u>
- CprepDiskSetOnline (section 3.2.4.26)

For the following methods, the server MUST additionally require that the value of **ClusPrepDisk.OnlineState** is equal to Online:

- <u>CprepDiskWriteFileData (section 3.2.4.9)</u>
- <u>CprepDiskVerifyFileData (section 3.2.4.10)</u>
- <u>CprepDiskDeleteFile (section 3.2.4.11)</u>
- <u>CprepDiskOffline (section 3.2.4.12)</u>
- <u>CprepDiskDiskPartitionIsNtfs (section 3.2.4.20)</u>
- <u>CprepDiskGetFSName (section 3.2.4.27)</u>

For methods that take a **CPREP\_DISKID** (section 2.2.2) as an input parameter, the server MUST look in the **ClusPrepDiskList** for a **ClusPrepDisk** object that matches the **CPREP\_DISKID** input

[MS-CSVP] — v20140502 Failover Cluster: Setup and Validation Protocol (ClusPrep)

Copyright © 2014 Microsoft Corporation.

Release: Thursday, May 15, 2014

46 / 166

parameter. If no such object is found, the server SHOULD<15> return 0x80070002 (ERROR\_FILE\_NOT\_FOUND). If the **CPREP\_DISKID** provided by the client matches more than one **ClusPrepDisk** in the server's **ClusPrepDiskList**, then the server SHOULD execute the method for one of the matching **ClusPrepDisk** objects. The matching **ClusPrepDisk** that the server chooses is arbitrary and implementation-specific.

For those methods listed previously that take a CPREP\_DISKID as an input parameter and require that **ClusPrepDisk.AttachedState** is equal to Attached (or that **ClusPrepDisk.OwnedState** is equal to OwnedByThisServer or that **ClusPrepDisk.OnlineState** is equal to Online), the server SHOULD $\leq 16>$  fail the method with 0x8007139F (ERROR\_INVALID\_STATE) if the matching **ClusPrepDisk.AttachedState** is not equal to Attached.

For those methods listed previously that take a CPREP\_DISKID as an input parameter and require that **ClusPrepDisk.OwnedState** is equal to OwnedByThisServer (or that **ClusPrepDisk.OnlineState** is equal to Online), the server MUST fail with error 0x8007139F (ERROR\_INVALID\_STATE) if the matching **ClusPrepDisk.OwnedState** is not equal to OwnedByThisServer.

For those methods listed previously that take a CPREP\_DISKID as an input parameter and require that **ClusPrepDisk.OnlineState** is equal to Online, the server MUST fail with error 0x8007139F (ERROR\_INVALID\_STATE) if the matching **ClusPrepDisk.OnlineState** is not equal to Online.

For those methods that take a *ulPartition* as the partition number, the server MUST use an implementation-specific mechanism to map the partition identified by *ulPartition* to a volume. If *ulPartition* cannot be mapped to a volume, then the server MUST return ERROR\_FILE\_NOT\_FOUND.

For those methods that access a volume through a file system, the server MUST use an implementation-specific mechanism to verify that the volume contains a file system. If the volume does not contain a file system, then the server MUST return ERROR\_UNRECOGNIZED\_VOLUME.

All methods MUST NOT throw exceptions.

This DCOM interface inherits the IUnknown interface. Method opnum field values start with 3; opnum values 0 through 2 represent the **IUnknown::QueryInterface**, **IUnknown::AddRef**, and **IUnknown::Release** methods, respectively, as specified in [MS-DCOM] section 3.1.1.5.8.

Method	Description
CprepDiskRawRead	Reads a given <b>sector</b> on a disk. Opnum: 3
CprepDiskRawWrite	Writes to a given sector on a disk. Opnum: 4
CprepPrepareNode	A setup method called before other methods. Opnum: 5
CprepPrepareNodePhase2	Determines the number of disks that are accessible to the server and implement the target role in the SCSI-3 protocol [SPC-3] on the system. Opnum: 6
CprepDiskGetProps	Gets the properties about a given <b>ClusPrepDisk</b> .

Methods in RPC Opnum Order

[MS-CSVP] — v20140502 Failover Cluster: Setup and Validation Protocol (ClusPrep)

Copyright © 2014 Microsoft Corporation.

Method	Description
	Opnum: 7
Opnum8NotUsedOnWire	This method is not called. Opnum: 8
Opnum9NotUsedOnWire	This method is not called. Opnum: 9
Opnum10NotUsedOnWire	This method is not called. Opnum: 10
Opnum11NotUsedOnWire	This method is not called. Opnum: 11
<u>CprepDiskStopDefense</u>	Stops any ownership defense started by <b>CprepDiskPRArbitrate</b> for a disk. Opnum: 12
<u>CprepDiskOnline</u>	Performs the process of transitioning <b>ClusPrepDisk.OnlineState</b> to Online. This method waits for the process of transitioning to be completed and the file systems to be mounted. Opnum: 13
<u>CprepDiskVerifyUnique</u>	Determines whether multiple <b>ClusPrepDisks</b> have the same signature. Opnum: 14
Opnum15NotUsedOnWire	This method is not called. Opnum: 15
Opnum16NotUsedOnWire	This method is not called. Opnum: 16
<u>CprepDiskWriteFileData</u>	Writes to a given file on a given partition on a given disk. Opnum: 17
<u>CprepDiskVerifyFileData</u>	Verifies the contents of a given file on a given partition on a given disk. Opnum: 18
<u>CprepDiskDeleteFile</u>	Deletes a given file on a given partition on a given disk. Opnum: 19
<u>CprepDiskOffline</u>	Performs the process of transitioning a <b>ClusPrepDisk.OnlineState</b> to a value of Not Online. Opnum: 20
Opnum21NotUsedOnWire	This method is not called. Opnum: 21
<u>CprepDiskGetUniqueIds</u>	Retrieves SCSI page 83h data for a given disk. Opnum: 22
<u>CprepDiskAttach</u>	Performs specific setup for the <b>ClusPrepDisk</b> before executing other

[MS-CSVP] — v20140502 Failover Cluster: Setup and Validation Protocol (ClusPrep)

Copyright © 2014 Microsoft Corporation.

Method	Description
	methods. If setup is successful, the <b>ClusPrepDisk.AttachedState</b> transitions to Attached. Opnum: 23
<u>CprepDiskPRArbitrate</u>	Attempts to take ownership of a disk and starts the process to maintain ownership. Opnum: 24
<u>CprepDiskPRRegister</u>	Adds a SCSI-3 persistent reservation registration to a disk. Opnum: 25
CprepDiskPRUnRegister	Removes a SCSI-3 persistent reservation registration from a disk. Opnum: 26
<u>CprepDiskPRReserve</u>	Performs a SCSI-3 persistent reservation reserve to disk. Opnum: 27
<u>CprepDiskPRRelease</u>	Performs a SCSI-3 persistent reservation release to disk. Opnum: 28
CprepDiskDiskPartitionIsNtfs	Determines whether a given partition on a given disk has the NT file system (NTFS) file system. Opnum: 29
CprepDiskGetArbSectors	Gets two free sectors on a given disk for read/write access. Opnum: 30
<u>CprepDiskIsPRPresent</u>	Determines whether a SCSI-3 persistent reservation is present on a disk. Opnum: 31
CprepDiskPRPreempt	Performs a SCSI-3 persistent reservation preempt to a disk. Opnum: 32
<u>CprepDiskPRClear</u>	Performs a SCSI-3 persistent reservation clear on a disk. Opnum: 33
<u>CprepDiskIsOnline</u>	Determines whether a <b>ClusPrepDisk.OnlineState</b> is equal to Online. Opnum: 34
<u>CprepDiskSetOnline</u>	Begins the process of transitioning <b>ClusPrepDisk.OnlineState</b> to Online. This method does not wait for the process of transitioning to be completed and for the file systems to be mounted. Opnum: 35
<u>CprepDiskGetFSName</u>	Returns the name of the file system on a given partition on a given disk. Opnum: 36
CprepDiskIsReadable	Determines whether the disk can be read. Opnum: 37
<u>CprepDiskGetDsms</u>	Gets MPIO device driver information.

[MS-CSVP] — v20140502 Failover Cluster: Setup and Validation Protocol (ClusPrep)

Copyright © 2014 Microsoft Corporation.

Method	Description
	Opnum: 38

## 3.2.4.1 CprepDiskRawRead (Opnum 3)

The **CprepDiskRawRead** method reads information directly from a single 512 byte sector on a given disk.

```
HRESULT CprepDiskRawRead(
   [in] CPREP_DISKID DiskId,
   [in] unsigned long ulSector,
   [in] unsigned long cbData,
   [out, size_is(cbData), length_is(*pcbDataRead)]
    byte* pbData,
   [out] unsigned long* pcbDataRead,
   [out] unsigned long* ulLatency
}
```

);

**DiskId:** The identifier of the **ClusPrepDisk** representing the disk that holds the sector from which to read.

ulSector: The sector number to read from.

**cbData:** The size, in bytes, of the buffer *pbData*.

**pbData:** The data to read from the disk.

**pcbDataRead:** On successful completion, the server MUST set this to *cbData*. Otherwise the client MUST ignore this value.

ulLatency: The time, in milliseconds, that the read took to be performed.

**Return Values:** A signed 32-bit value that indicates return status. If the method returns a negative value, it has failed. Zero or positive values indicate success, with the lower 16 bits in positive nonzero values containing warnings or flags defined in the method implementation. For more information about Win32 error codes and <u>HRESULT</u> values, see [MS-ERREF] sections 2.2 and 2.1.

Return value/code	Description
0x00000000 S_OK	The call was successful.
0x80070002 ERROR_FILE_NOT_FOUND	The disk was not found.
0x8007001E ERROR_READ_FAULT	An attempt to read a buffer size larger than 512 was performed.
0x80070548 ERROR_INVALID_SERVER_STATE	The server's <b>Prepare State</b> is not Online.

[MS-CSVP] — v20140502 Failover Cluster: Setup and Validation Protocol (ClusPrep)

Copyright © 2014 Microsoft Corporation.

Exceptions Thrown: No exceptions are thrown beyond those thrown by the underlying RPC protocol [MS-RPCE].

The **opnum** field value for this method is 3.

When processing this call, the server MUST do the following:

- Obtain the **ClusPrepDisk** identified by the *DiskId* parameter as described in section <u>3.2.4</u>.
- If *cbData* is larger than 512, then return ERROR\_READ\_FAULT.
- Read a 512 byte sector from the disk at the correct sector and place the first *cbData* bytes from this data into the *pbData* buffer.

**Note** While performing the read operation, use the **Latency Time Source** ADM element in an implementation-specific manner to determine the elapsed time. For example, prior to initiating the read operation, observe the current time of day in millisecond granularity. Upon completion of the read, again observe the current time of day. The elapsed time can be calculated by subtracting the first observed value from the second.

- Set *pcbDataRead* to *cbData*.
- Set *ulLatency* to the time, in milliseconds, that the read operation took to complete.

The server returns the following information to the client:

- The data read
- How long the read took to complete

### 3.2.4.2 CprepDiskRawWrite (Opnum 4)

The **CprepDiskRawWrite** method writes information directly to a single 512 byte sector on a given disk.

```
HRESULT CprepDiskRawWrite(
  [in] CPREP_DISKID DiskId,
  [in] unsigned long ulSector,
  [in] unsigned long cbData,
  [in, size_is(cbData)] byte* pbData,
  [out] unsigned long* pcbDataWritten,
  [out] unsigned long* ulLatency
);
```

**DiskId:** The identifier of the **ClusPrepDisk** representing the disk that holds the sector to which to write.

ulSector: The sector number to write to.

**cbData:** The size, in bytes of the buffer *pbData*.

**pbData:** The data to write to the disk.

[MS-CSVP] — v20140502 Failover Cluster: Setup and Validation Protocol (ClusPrep)

Copyright © 2014 Microsoft Corporation.

Release: Thursday, May 15, 2014

51 / 166

**pcbDataWritten:** If the **CprepDiskRawWrite** method is successful, the server MUST set this value to 512. If an error occurs, the server MUST set **pcbDataWritten** to zero.

ulLatency: The time, in milliseconds, that the write took to be performed.

**Return Values:** A signed, 32-bit value that indicates return status. If the method returns a negative value, it has failed. Zero or positive values indicate success, with the lower 16 bits in positive nonzero values containing warnings or flags defined in the method implementation. For more information about Win32 error codes and <u>HRESULT</u> values, see [MS-ERREF] sections 2.2 and 2.1.

Return value/code	Description
0x00000000 S_OK	The call was successful.
0x80070002 ERROR_FILE_NOT_FOUND	The disk was not found.
0x8007001D ERROR_WRITE_FAULT	The size of the passed buffer was larger than 512 bytes.
0x80070548 ERROR_INVALID_SERVER_STATE	The server's <b>Prepare State</b> is not Online.

For any other condition, this method MUST return a value that is not one of the values listed in the preceding table. The client MUST behave in one consistent, identical manner for all values that are not listed in the preceding table.

Exceptions Thrown: No exceptions are thrown beyond those thrown by the underlying RPC protocol [MS-RPCE].

The opnum field value for this method is 4.

When processing this call, the server MUST do the following:

- Obtain the **ClusPrepDisk** identified by the *DiskId* parameter as described in section <u>3.2.4</u>.
- If the passed *cbData* is greater than 512, then return ERROR\_WRITE\_FAULT.
- Write a single sector of 512 bytes from *pbData* to the disk at the correct sector. If the size of *cbData* is less than 512 bytes, then *pbData* is padded to 512 bytes with arbitrary data.

**Note** While performing the write operation, use the **Latency Time Source** ADM element in an implementation-specific manner to determine the elapsed time. For example, prior to initiating the write operation, observe the current time of day in millisecond granularity. Upon completion of the write, again observe the current time of day. The elapsed time can be calculated by subtracting the first observed value from the second.

- Set *pcbDataWritten* to 512.
- Set *ulLatency* to the time, in milliseconds, that the write operation took to complete.

The server returns the following information to the client:

- The amount of data written (512 bytes).
- How long the write took.

Copyright © 2014 Microsoft Corporation.

Release: Thursday, May 15, 2014

52 / 166

## 3.2.4.3 CprepPrepareNode (Opnum 5)

The **CprepPrepareNode** method prepares the server in an implementation-specific way to execute the other methods in the interface. It also informs the client about version information.

This method is called before any other.

HRESULT CprepPrepareNode(
 [out] unsigned long\* pulMajorVersion,
 [out] unsigned long\* pulMinorVersion,
 [out] unsigned long\* pdwCPrepVersion
);

pulMajorVersion: The server MUST set this to the operating system major version.

pulMinorVersion: The server MUST set this to the operating system minor version.

pdwCPrepVersion: The client MUST ignore this value.

**Return Values:** A signed 32-bit value that indicates return status. If the method returns a negative value, it has failed. Zero or positive values indicate success, with the lower 16 bits in positive nonzero values containing warnings or flags defined in the method implementation. For more information about Win32 error codes and <u>HRESULT</u> values, see [MS-ERREF] sections 2.2 and 2.1.

Return value/code	Description
0x0000000 S_OK	The call was successful.

For any other condition, this method MUST return a value that is not one of the values listed in the preceding table. The client MUST behave in one consistent, identical manner for all values that are not listed in the preceding table.

Exceptions Thrown: No exceptions are thrown beyond those thrown by the underlying RPC protocol [MS-RPCE].

The opnum field value for this method is 5.

When processing this call the server MUST do the following:

- Set *pulMajorVersion* as discussed earlier in this section.
- Set *pulMinorVersion* as discussed earlier in this section.
- Set the server **Prepare State** to Preparing.

The server returns the following information to the client:

• The *pulMajorVersion* and *pulMinorVersion* output parameters set to the appropriate values. The *pdwCPrepVersion* value is set arbitrarily by the server and MUST be ignored by the client.

### 3.2.4.4 CprepPrepareNodePhase2 (Opnum 6)

The **CprepPrepareNodePhase2** method determines the number of disks accessible to the system.

[MS-CSVP] — v20140502 Failover Cluster: Setup and Validation Protocol (ClusPrep)

Copyright © 2014 Microsoft Corporation.

```
HRESULT CprepPrepareNodePhase2(
   [in] unsigned long AttachDisksOnSystemBus,
   [out] unsigned long* pulNumDisks
);
```

AttachDisksOnSystemBus: The client MUST pass in the value 0x0000001.

pulNumDisks: The number of disks accessible to the system.

**Return Values:** A signed 32-bit value that indicates return status. If the method returns a negative value, it has failed. Zero or positive values indicate success, with the lower 16 bits in positive nonzero values containing warnings or flags defined in the method implementation. For more information about Win32 error codes and <u>HRESULT</u> values, see [MS-ERREF] sections 2.2 and 2.1.

Return value/code	Description
0x0000000 S_OK	The call was successful.
0x80070548 ERROR_INVALID_SERVER_STATE	The server's <b>Prepare State</b> is not Online.

For any other condition, this method MUST return a value that is not one of the values listed in the preceding table. The client MUST behave in one consistent, identical manner for all values that are not listed in the preceding table.

Exceptions Thrown: No exceptions are thrown beyond those thrown by the underlying RPC protocol [MS-RPCE].

The opnum field value for this method is 6.

When processing this call, the server MUST do the following:

- Determine the number of disks accessible to the system in an implementation-specific way.
- For each disk:
  - Create a **ClusPrepDisk** object.
  - Initialize ClusPrepDisk.AttachedState to Not Attached.
  - Initialize **ClusPrepDisk.OnlineState** to Not Online.
  - Initialize **ClusPrepDisk.OwnedState** to Not Owned.
  - Add the disk to **ClusPrepDiskList**.
- Set *pulNumDisks* to that number.
- Set the server **Prepare State** to Online.

The server returns the following information to the client:

The number of disks attached to the system

Copyright © 2014 Microsoft Corporation.

## 3.2.4.5 CprepDiskGetProps (Opnum 7)

The **CprepDiskGetProps** method retrieves information about the configuration and status of a given disk.

```
HRESULT CprepDiskGetProps(
   [in] CPREP_DISKID DiskId,
   [out] DISK_PROPS* DiskProps
);
```

DiskId: The identifier of the ClusPropDisk for which to get the disk properties.

**DiskProps:** The properties of the selected **ClusPropDisk**.

**Return Values:** A signed 32-bit value that indicates return status. If the method returns a negative value, it has failed. Zero or positive values indicate success, with the lower 16 bits in positive nonzero values containing warnings or flags defined in the method implementation. For more information about Win32 error codes and <u>HRESULT</u> values, see [MS-ERREF] sections 2.2 and 2.1.

Return value/code	Description
0x0000000 S_OK	The call was successful.
0x80070002 ERROR_FILE_NOT_FOUND	The disk was not found.
0x80070548 ERROR_INVALID_SERVER_STATE	The server's <b>Prepare State</b> is not Online.

For any other condition, this method MUST return a value that is not one of the values listed in the preceding table. The client MUST behave in one consistent, identical manner for all values that are not listed in the preceding table.

Exceptions Thrown: No exceptions are thrown beyond those thrown by the underlying RPC protocol [MS-RPCE].

The opnum field value for this method is 7.

When processing this call, the server MUST do the following:

- Obtain the **ClusPrepDisk** identified by the *DiskId* parameter as described in section <u>3.2.4</u>.
- Gather the information about the given disk.
- Populate a valid **DISK\_PROPS** structure with the information.

The server returns the following information to the client:

The properties of the selected disk.

### 3.2.4.6 CprepDiskStopDefense (Opnum 12)

The **CprepDiskStopDefense** method stops any implementation-specific method of maintaining ownership of a disk.

[MS-CSVP] — v20140502 Failover Cluster: Setup and Validation Protocol (ClusPrep)

Copyright © 2014 Microsoft Corporation.

In order to perform a "stop defense", the following conditions MUST be met:

- The Ownership value of the designated disk MUST be OwnedByThisServer, as a result of a previous successful <u>CprepDiskPRArbitrate (section 3.2.4.15)</u> call.
- The affected **ClusPrepDisk.OnlineState** has to be equal to Not Online.
- Both the CprepDiskPRArbitrate and <u>CprepDiskOffline (section 3.2.4.12)</u> methods MUST be called before CprepDiskStopDefense.

```
HRESULT CprepDiskStopDefense(
    [in] CPREP_DISKID DiskId
);
```

DiskId: The identifier of the ClusPrepDisk representing the disk.

**Return Values:** A signed 32-bit value that indicates return status. If the method returns a negative value, it has failed. Zero or positive values indicate success, with the lower 16 bits in positive nonzero values containing warnings or flags defined in the method implementation. For more information about Win32 error codes and <u>HRESULT</u> values, see [MS-ERREF] sections 2.2 and 2.1.

Return value/code	Description
0x00000000 S_OK	The call was successful.
0x80070002 ERROR_FILE_NOT_FOUND	The disk was not found.
0x8007139F ERROR_INVALID_STATE	The value of <b>ClusPrepDisk.OwnedState</b> is not equal to OwnedByThisServer.
0x80070548 ERROR_INVALID_SERVER_STATE	The server's <b>Prepare State</b> is not Online.
0x8007139F ERROR_INVALID_STATE	The value of <b>ClusPrepDisk.AttachedState</b> is not equal to Attached.

For any other condition, this method MUST return a value that is not one of the values listed in the preceding table. The client MUST behave in one consistent, identical manner for all values that are not listed in the preceding table.

Exceptions Thrown: No exceptions are thrown beyond those thrown by the underlying RPC protocol [MS-RPCE].

The opnum field value for this method is 12.

When processing this call, the server MUST do the following:

- Obtain the ClusPrepDisk identified by the DiskId parameter as described in section <u>3.2.4</u>.
- Relinquish ownership of the disk associated with the ClusPrepDisk object, as specified in section <u>3.2.6.2</u>.
- Set the **ClusPrepDisk.OwnedState** value to NotOwned.

Copyright © 2014 Microsoft Corporation.

## 3.2.4.7 CprepDiskOnline (Opnum 13)

The **CprepDiskOnline** method begins the transition of a **ClusPrepDisk.OnlineState** to Online and then waits for the transition to complete.

```
HRESULT CprepDiskOnline(
   [in] CPREP_DISKID DiskId,
   [out] unsigned long* MaxPartitionNumber
);
```

**DiskId:** The identifier of the **ClusPrepDisk** representing the disk whose associated volumes will become online.

MaxPartitionNumber: The number of partitions on the disk.

**Return Values:** A signed 32-bit value that indicates return status. If the method returns a negative value, it has failed. Zero or positive values indicate success, with the lower 16 bits in positive nonzero values containing warnings or flags defined in the method implementation. For more information about Win32 error codes and <u>HRESULT</u> values, see [MS-ERREF] sections 2.2 and 2.1.

Return value/code	Description
0x0000000 S_OK	The call was successful.
0x80070002 ERROR_FILE_NOT_FOUND	The disk was not found.
0x8007139F ERROR_INVALID_STATE	The value of <b>ClusPrepDisk.OwnedState</b> is not equal to OwnedByThisServer.
0x80070548 ERROR_INVALID_SERVER_STATE	The server's <b>Prepare State</b> is not Online.

For any other condition, this method MUST return a value that is not one of the values listed in the preceding table. The client MUST behave in one consistent, identical manner for all values that are not listed in the preceding table.

Exceptions Thrown: No exceptions are thrown beyond those thrown by the underlying RPC protocol [MS-RPCE].

The opnum field value for this method is 13.

When processing this call, the server MUST do the following:

- Obtain the ClusPrepDisk identified by the DiskId parameter as described in section <u>3.2.4</u>.
- Start the online process in the same way that <u>CprepDiskSetOnline</u> does.
- Wait for the implementation-specific process where volumes on the disk become online, to complete.
- If the online process is successful, then count the number of partitions on the disk.
- Set ClusPrepDisk.OnlineState to Online.

Copyright © 2014 Microsoft Corporation.

The server returns the following information to the client:

• The number of partitions on the disk

If the **ClusPrepDisk.OnlineState** was already Online, then the online process is not performed and the method returns S\_OK.

### 3.2.4.8 CprepDiskVerifyUnique (Opnum 14)

The **CprepDiskVerifyUnique** method determines whether the same disk identifier is assigned to more than one **ClusPrepDisk** in the attached state.

```
HRESULT CprepDiskVerifyUnique(
   [in] CPREP_DISKID DiskId
);
```

DiskId: The identifier of the ClusPrepDisk representing the disk.

```
Return Values: A signed 32-bit value that indicates return status. If the method returns a negative value, it has failed. Zero or positive values indicate success, with the lower 16 bits in positive nonzero values containing warnings or flags defined in the method implementation. For more information about Win32 error codes and <u>HRESULT</u> values, see [MS-ERREF] sections 2.2 and 2.1.
```

Return value/code	Description
0x00000000 S_OK	The call was successful and only one <b>ClusPrepDisk</b> has the ID.
0x800707DE ERROR_DUPLICATE_TAG	There is more than one <b>ClusPrepDisk</b> with the given ID.
0x80070002 ERROR_FILE_NOT_FOUND	The disk was not found.
0x80070548 ERROR_INVALID_SERVER_STATE	The server's <b>Prepare State</b> is not Online.

For any other condition, this method MUST return a value that is not one of the values listed in the preceding table. The client MUST behave in one consistent, identical manner for all values that are not listed in the preceding table.

Exceptions Thrown: No exceptions are thrown beyond those thrown by the underlying RPC protocol [MS-RPCE].

The opnum field value for this method is 14.

When processing this call, the server MUST do the following:

- Obtain the ClusPrepDisk identified by the DiskId parameter as described in section <u>3.2.4</u>.
- Determine whether any other ClusPrepDisk objects in ClusPrepDiskList also match the DiskId parameter and have the ClusPrepDisk.AttachedState value set equal to Attached.

[MS-CSVP] — v20140502 Failover Cluster: Setup and Validation Protocol (ClusPrep)

Copyright © 2014 Microsoft Corporation.

## 3.2.4.9 CprepDiskWriteFileData (Opnum 17)

The **CprepDiskWriteFileData** method writes information to a file on a given partition on a given disk.

```
HRESULT CprepDiskWriteFileData(
   [in] CPREP_DISKID DiskId,
   [in] unsigned long ulPartition,
   [in, string] wchar_t* FileName,
   [in] unsigned long cbDataIn,
   [in, size_is(cbDataIn)] byte* DataIn
);
```

DiskId: The identifier of the ClusPrepDisk representing the disk that holds the file to write to.

**ulPartition:** The partition number of the partition associated with the volume on the disk that holds the file to write to.

FileName: The path and name of the file to write to.

**cbDataIn:** The size, in bytes, of the buffer *DataIn*.

DataIn: The data to write to the file.

**Return Values:** A signed 32-bit value that indicates return status. If the method returns a negative value, it has failed. Zero or positive values indicate success, with the lower 16 bits in positive nonzero values containing warnings or flags defined in the method implementation. For more information about Win32 error codes and <u>HRESULT</u> values, see [MS-ERREF] sections 2.2 and 2.1.

Return value/code	Description
0x00000000 S_OK	The call was successful.
0x8007139F ERROR_INVALID_STATE	The <b>ClusPrepDisk.OnlineState</b> is not equal to Online.
0x80070002 ERROR_FILE_NOT_FOUND	The disk was not found or <i>ulPartition</i> cannot be mapped to a volume.
0x800703ED ERROR_UNRECOGNIZED_VOLUME	The volume does not contain a file system.
0x80070548 ERROR_INVALID_SERVER_STATE	The server's <b>Prepare State</b> is not Online.

For any other condition, this method MUST return a value that is not one of the values listed in the preceding table. The client MUST behave in one consistent, identical manner for all values that are not listed in the preceding table.

Exceptions Thrown: No exceptions are thrown beyond those thrown by the underlying RPC protocol [MS-RPCE].

The opnum field value for this method is 17.

[MS-CSVP] — v20140502 Failover Cluster: Setup and Validation Protocol (ClusPrep)

Copyright © 2014 Microsoft Corporation.

When processing this call, the server MUST do the following:

- Obtain the **ClusPrepDisk** identified by the *DiskId* parameter as described in section <u>3.2.4</u>.
- Verify that the ClusPrepDisk.OnlineState is Online as described in section <u>3.2.4</u>.
- Map *ulPartition* to the corresponding volume as described in section <u>3.2.4</u>.
- Verify that the volume contains a file system as described in section <u>3.2.4</u>.
- Create the file if it does not exist.
- Write the contents of buffer *DataIn* to the file, starting at offset 0.
- Truncate the file length to *cbDataIn* bytes if its current length is greater than *cbDataIn* bytes.

## 3.2.4.10 CprepDiskVerifyFileData (Opnum 18)

The **CprepDiskVerifyFileData** method verifies that the data in the file matches the data passed to the method.

```
HRESULT CprepDiskVerifyFileData(
  [in] CPREP_DISKID DiskId,
  [in] unsigned long ulPartition,
  [in, string] wchar_t* FileName,
  [in] unsigned long cbDataIn,
  [in, size_is(cbDataIn)] byte* DataIn
);
```

**DiskId:** The identifier of the **ClusPrepDisk** representing the disk that holds the file to verify.

**ulPartition:** The partition number of the partition associated with the volume on the disk that holds the file to verify from.

**FileName:** The path and name of the file to verify from.

**cbDataIn:** The size, in bytes, of the buffer *DataIn*.

DataIn: The data to verify against the file.

**Return Values:** A signed 32-bit value that indicates return status. If the method returns a negative value, it has failed. Zero or positive values indicate success, with the lower 16 bits in positive nonzero values containing warnings or flags defined in the method implementation. For more information about Win32 error codes and <u>HRESULT</u> values, see [MS-ERREF] sections 2.2 and 2.1.

Return value/code	Description
0x00000000 S_OK	The call was successful.
0x8007139F ERROR_INVALID_STATE	The <b>ClusPrepDisk.OnlineState</b> is not equal to Online.
0x80070002 ERROR_FILE_NOT_FOUND	The disk was not found or <i>ulPartition</i> cannot be mapped to a volume.

[MS-CSVP] — v20140502 Failover Cluster: Setup and Validation Protocol (ClusPrep)

Copyright © 2014 Microsoft Corporation.

Return value/code	Description
	The file does not exist.
0x800703ED ERROR_UNRECOGNIZED_VOLUME	The volume does not contain a file system.
0x80070548 ERROR_INVALID_SERVER_STATE	The server's <b>Prepare State</b> is not Online.

Exceptions Thrown: No exceptions are thrown beyond those thrown by the underlying RPC protocol [MS-RPCE].

The opnum field value for this method is 18.

When processing this call, the server MUST do the following:

- Obtain the **ClusPrepDisk** identified by the *DiskId* parameter as described in Section <u>3.2.4</u>.
- Verify that the **ClusPrepDisk.OnlineState** is Online as described in section <u>3.2.4</u>.
- Map *ulPartition* to the corresponding volume as described in section <u>3.2.4</u>.
- Verify that the volume contains a file system as described in section <u>3.2.4</u>.
- If the file does not exist, return ERROR\_FILE\_NOT\_FOUND.
- Starting at offset 0, verify that the contents of the file match the number of *cbDataIn* bytes and the contents of *DataIn*. Verification is performed by a byte for byte comparison of the two sets of data.

### 3.2.4.11 CprepDiskDeleteFile (Opnum 19)

The **CprepDiskDeleteFile** method deletes a file on a given partition on a given disk.

```
HRESULT CprepDiskDeleteFile(
   [in] CPREP_DISKID DiskId,
   [in] unsigned long ulPartition,
   [in, string] wchar_t* FileName
);
```

**DiskId:** The identifier of the **ClusPrepDisk** representing the disk that holds the file to be deleted.

**ulPartition:** The partition number of the partition associated with the volume on the disk that holds the file to be deleted.

FileName: The path and name of the file to delete.

**Return Values:** A signed 32-bit value that indicates return status. If the method returns a negative value, it has failed. Zero or positive values indicate success, with the lower 16 bits in positive nonzero values containing warnings or flags defined in the method implementation.

[MS-CSVP] — v20140502 Failover Cluster: Setup and Validation Protocol (ClusPrep)

Copyright © 2014 Microsoft Corporation.

For more information about Win32 error codes and <u>**HRESULT**</u> values, see [<u>MS-ERREF</u>] sections <u>2.2</u> and <u>2.1</u>.

Return value/code	Description
0x00000000 S_OK	The call was successful.
0x8007139F ERROR_INVALID_STATE	The <b>ClusPrepDisk.OnlineState</b> is not equal to Online.
0x80070002 ERROR_FILE_NOT_FOUND	The disk was not found or <i>ulPartition</i> cannot be mapped to a volume.
0x800703ED ERROR_UNRECOGNIZED_VOLUME	The volume does not contain a file system.
0x80070548 ERROR_INVALID_SERVER_STATE	The server's <b>Prepare State</b> is not Online.

For any other condition, this method MUST return a value that is not one of the values listed in the preceding table. The client MUST behave in one consistent, identical manner for all values that are not listed in the preceding table.

Exceptions Thrown: No exceptions are thrown beyond those thrown by the underlying RPC protocol [MS-RPCE].

The opnum field value for this method is 19.

When processing this call, the server MUST do the following:

- Obtain the **ClusPrepDisk** identified by the *DiskId* parameter as described in section <u>3.2.4</u>.
- Verify that the **ClusPrepDisk.OnlineState** is Online as described in section <u>3.2.4</u>.
- Map *ulPartition* to the corresponding volume as described in section <u>3.2.4</u>.
- Verify that the volume contains a file system as described in section <u>3.2.4</u>.
- Delete the file specified in an implementation-specific manner.

## 3.2.4.12 CprepDiskOffline (Opnum 20)

The **CprepDiskOffline** method begins the transition of a **ClusPrepDisk.OnlineState** to Not Online and then waits for the transition to complete.

```
HRESULT CprepDiskOffline(
   [in] CPREP_DISKID DiskId
);
```

**DiskId:** The identifier of the **ClusPrepDisk** representing the disk whose associated volumes will become **offline**.

**Return Values:** A signed 32-bit value that indicates return status. If the method returns a negative value, it has failed. Zero or positive values indicate success, with the lower 16 bits in positive nonzero values containing warnings or flags defined in the method implementation.

[MS-CSVP] — v20140502 Failover Cluster: Setup and Validation Protocol (ClusPrep)

Copyright © 2014 Microsoft Corporation.

For more information about Win32 error codes and <u>**HRESULT**</u> values, see [<u>MS-ERREF</u>] sections <u>2.2</u> and <u>2.1</u>.

Return value/code	Description
0x00000000 S_OK	The call was successful.
0x80070002 ERROR_FILE_NOT_FOUND	The disk was not found.
0x8007139F ERROR_INVALID_STATE	The value of <b>ClusPrepDisk.OnlineState</b> is not equal to Online.
0x80070548 ERROR_INVALID_SERVER_STATE	The server's <b>Prepare State</b> is not Online.

For any other condition, this method MUST return a value that is not one of the values listed in the preceding table. The client MUST behave in one consistent, identical manner for all values that are not listed in the preceding table.

Exceptions Thrown: No exceptions are thrown beyond those thrown by the underlying RPC protocol [MS-RPCE].

The opnum field value for this method is 20.

When processing this call, the server MUST do the following:

- Obtain the ClusPrepDisk identified by the DiskId parameter as described in section <u>3.2.4</u>.
- Flush all unwritten data to the disk.
- Invalidate all handles to files on the disk.
- Dismount all file systems on the disk.
- Block read/write access to the disk.
- Perform implementation-specific processing to make the volumes associated with the disk offline.
- Set ClusPrepDisk.OnlineState to Not Online.

#### 3.2.4.13 CprepDiskGetUniqueIds (Opnum 22)

The CprepDiskGetUniqueIds method returns device ID data about the ClusPrepDisk.

```
HRESULT CprepDiskGetUniqueIds(
  [in] CPREP_DISKID DiskId,
  [in] unsigned long cbData,
  [out, size_is(cbData), length_is(*pcbDataOut)]
    byte* pbData,
  [out] unsigned long* pcbDataOut,
  [out] unsigned long* pcbNeeded
);
```

**DiskId:** The identifier representing the **ClusPrepDisk** for which to retrieve the device ID data.

[MS-CSVP] — v20140502 Failover Cluster: Setup and Validation Protocol (ClusPrep)

Copyright © 2014 Microsoft Corporation.

**cbData:** The size, in bytes, of the *pbData* buffer passed to the server.

**pbData:** The output buffer for the device ID data.

**pcbDataOut:** The size, in bytes, of the amount of data written to *pbData* on a successful return.

- **pcbNeeded:** If ERROR\_INSUFFICIENT\_BUFFER is returned, then this parameter contains the size, in bytes, of the buffer required for a successful call.
- **Return Values:** A signed 32-bit value that indicates return status. If the method returns a negative value, it has failed. Zero or positive values indicate success, with the lower 16 bits in positive nonzero values containing warnings or flags defined in the method implementation. For more information about Win32 error codes and <u>HRESULT</u> values, see [MS-ERREF] sections 2.2 and 2.1.

Return value/code	Description
0x00000000 S_OK	The call was successful.
0x8007007A ERROR_INSUFFICIENT_BUFFER	<i>pbData</i> is not large enough.
0x80070032 ERROR_NOT_SUPPORTED	The disk does not support device ID data.
0x80070548 ERROR_INVALID_SERVER_STATE	The server's <b>Prepare State</b> is not Online.

For any other condition, this method MUST return a value that is not one of the values listed in the preceding table. The client MUST behave in one consistent, identical manner for all values that are not listed in the preceding table.

Exceptions Thrown: No exceptions are thrown beyond those thrown by the underlying RPC protocol [MS-RPCE].

The opnum field value for this method is 22.

When processing this call, the server MUST do the following:

- Obtain the **ClusPrepDisk** identified by the *DiskId* parameter as described in section <u>3.2.4</u>.
- Retrieve the page 83h SCSI data described in [SPC-3] section 7.6.3.1 in an implementationspecific way for the given disk.
- If the retrieved 83h SCSI data does not contain at least one identifier of the types SCSI name string, EUI-64 based or NAA as described in [SPC-3] section 7.6.3.1, then return ERROR\_NOT\_SUPPORTED.
- If the data buffer *pbData* with size *cbData* is not large enough to store the SCSI page 83 data formatted as a <u>STORAGE DEVICE ID DESCRIPTOR</u> structure, then return ERROR\_INSUFFICIENT\_BUFFER.
- Pack the data *pbData* formatted as a STORAGE\_DEVICE\_ID\_DESCRIPTOR structure.

The server returns the following data to the client:

• A STORAGE\_DEVICE\_ID\_DESCRIPTOR with SCSI page 83h data for the disk

Copyright © 2014 Microsoft Corporation.

## 3.2.4.14 CprepDiskAttach (Opnum 23)

The **CprepDiskAttach** method offers implementations an opportunity to do disk-specific setup before processing is done on a disk.

```
HRESULT CprepDiskAttach(
   [in] CPREP_DISKID DiskId
);
```

DiskId: The identifier of the ClusPrepDisk representing the disk.

**Return Values:** A signed 32-bit value that indicates return status. If the method returns a negative value, it has failed. Zero or positive values indicate success, with the lower 16 bits in positive nonzero values containing warnings or flags defined in the method implementation. For more information about Win32 error codes and <u>HRESULT</u> values, see [MS-ERREF] sections 2.2 and 2.1.

Return value/code	Description
0x00000000 S_OK	The call was successful.
0x80070490 ERROR_NOT_FOUND	The disk was not found.
0x80070548 ERROR_INVALID_SERVER_STATE	The server's <b>Prepare State</b> is not Online.

For any other condition, this method MUST return a value that is not one of the values listed in the preceding table. The client MUST behave in one consistent, identical manner for all values that are not listed in the preceding table.

Exceptions Thrown: No exceptions are thrown beyond those thrown by the underlying RPC protocol [MS-RPCE].

The opnum field value for this method is 23.

When processing this call, the server MUST:

- Obtain the ClusPrepDisk identified by the DiskId parameter as described in section <u>3.2.4</u>.
- Perform any implementation-specific processing needed to support the successful operation of the other methods that require a ClusPrepDisk.AttachedState to be Attached.
- Set the attach state of the designated **ClusPrepDisk.AttachedState** to Attached.

If the **ClusPrepDisk.AttachedState** was already equal to Attached, then the attach process is not performed and the method returns S\_OK.

### 3.2.4.15 CprepDiskPRArbitrate (Opnum 24)

The CprepDiskPRArbitrate method establishes ownership of a ClusPrepDisk.

```
HRESULT CprepDiskPRArbitrate(
   [in] CPREP DISKID DiskId
```

[MS-CSVP] — v20140502 Failover Cluster: Setup and Validation Protocol (ClusPrep)

Copyright © 2014 Microsoft Corporation.

DiskId: The identifier of the ClusPrepDisk representing the disk.

**Return Values:** A signed 32-bit value that indicates return status. If the method returns a negative value, it has failed. Zero or positive values indicate success, with the lower 16 bits in positive nonzero values containing warnings or flags defined in the method implementation. For more information about Win32 error codes and <u>HRESULT</u> values, see [MS-ERREF] sections 2.2 and 2.1.

Return value/code	Description
0x00000000 S_OK	The call was successful.
0x80070002 ERROR_FILE_NOT_FOUND	The disk was not found.
0x80070548 ERROR_INVALID_SERVER_STATE	The server's <b>Prepare State</b> is not Online.

For any other condition, this method MUST return a value that is not one of the values listed in the preceding table. The client MUST behave in one consistent, identical manner for all values that are not listed in the preceding table.

Exceptions Thrown: No exceptions are thrown beyond those thrown by the underlying RPC protocol [MS-RPCE].

The opnum field value for this method is 24.

When processing this call, the server MUST do the following:

- Obtain the **ClusPrepDisk** identified by the *DiskId* parameter as described in section <u>3.2.4</u>.
- Establish ownership of the disk associated with the ClusPrepDisk object, as specified in section 3.2.6.1.
- If the result of establishing ownership indicates that the disk is owned by a different server, set **ClusPrepDisk.OwnedState** to OwnedButNotByThisServer and return a nonzero error code.
- Otherwise, set the **ClusPrepDisk.OwnedState** value to OwnedByThisServer.

### 3.2.4.16 CprepDiskPRRegister (Opnum 25)

The **CprepDiskPRRegister** method performs a SCSI PERSISTENT RESERVE OUT command with a REGISTER AND IGNORE EXISTING KEY action.

```
HRESULT CprepDiskPRRegister(
   [in] CPREP_DISKID DiskId
);
```

DiskId: The identifier of the ClusPrepDisk representing the disk.

**Return Values:** A signed 32-bit value that indicates return status. If the method returns a negative value, it has failed. Zero or positive values indicate success, with the lower 16 bits in

[MS-CSVP] — v20140502 Failover Cluster: Setup and Validation Protocol (ClusPrep)

Copyright © 2014 Microsoft Corporation.

positive nonzero values containing warnings or flags defined in the method implementation. For more information about Win32 error codes and <u>HRESULT</u> values, see [MS-ERREF] sections 2.2 and 2.1.

Return value/code	Description
0x00000000 S_OK	The call was successful.
0x80070002 ERROR_FILE_NOT_FOUND	The disk was not found.
0x80070548 ERROR_INVALID_SERVER_STATE	The server's <b>Prepare State</b> is not Online.
0x8007139F ERROR_INVALID_STATE	The value of <b>ClusPrepDisk.AttachedState</b> is not equal to Attached.

For any other condition, this method MUST return a value that is not one of the values listed in the preceding table. The client MUST behave in one consistent, identical manner for all values that are not listed in the preceding table.

Exceptions Thrown: No exceptions are thrown beyond those thrown by the underlying RPC protocol [MS-RPCE].

The opnum field value for this method is 25.

When processing this call, the server MUST do the following:

- Obtain the ClusPrepDisk identified by the DiskId parameter as described in section <u>3.2.4</u>.
- Generate an arbitrary non-zero key using an implementation-specific method suitable for the PERSISTENT RESERVE OUT command with a REGISTER AND IGNORE EXISTING KEY action as specified in [SPC-3] section 6.12.
- Issue a PERSISTENT RESERVE OUT command with a REGISTER AND IGNORE EXISTING KEY action as specified in [SPC-3] section 6.12, using the key generated in the previous step.

### 3.2.4.17 CprepDiskPRUnRegister (Opnum 26)

The **CprepDiskPRUnRegister** method performs a SCSI PERSISTENT RESERVE OUT command with a REGISTER AND IGNORE EXISTING KEY action with a key of 0.

```
HRESULT CprepDiskPRUnRegister(
   [in] CPREP_DISKID DiskId
);
```

DiskId: The identifier of the ClusPrepDisk representing the disk.

**Return Values:** A signed 32-bit value that indicates return status. If the method returns a negative value, it has failed. Zero or positive values indicate success, with the lower 16 bits in positive nonzero values containing warnings or flags defined in the method implementation. For more information about Win32 error codes and <u>HRESULT</u> values, see [MS-ERREF] sections 2.2 and 2.1.

[MS-CSVP] — v20140502 Failover Cluster: Setup and Validation Protocol (ClusPrep)

Copyright © 2014 Microsoft Corporation.

Release: Thursday, May 15, 2014

67/166

Return value/code	Description
0x00000000 S_OK	The call was successful.
0x80070002 ERROR_FILE_NOT_FOUND	The disk was not found.
0x80070548 ERROR_INVALID_SERVER_STATE	The server's <b>Prepare State</b> is not Online.
0x8007139F ERROR_INVALID_STATE	The value of <b>ClusPrepDisk.AttachedState</b> is not equal to Attached.

Exceptions Thrown: No exceptions are thrown beyond those thrown by the underlying RPC protocol [MS-RPCE].

The opnum field value for this method is 26.

When processing this call, the server MUST do the following:

- Obtain the ClusPrepDisk identified by the DiskId parameter as described in section <u>3.2.4</u>.
- Issue a PERSISTENT RESERVE OUT command with a REGISTER AND IGNORE EXISTING KEY action as specified in [SPC-3] section 6.12. The key value MUST be zero.

#### 3.2.4.18 CprepDiskPRReserve (Opnum 27)

The **CprepDiskPRReserve** method performs a SCSI PERSISTENT RESERVE OUT command with a RESERVE action.

```
HRESULT CprepDiskPRReserve(
    [in] CPREP_DISKID DiskId
);
```

DiskId: The identifier of the ClusPrepDisk representing the disk.

**Return Values:** A signed 32-bit value that indicates return status. If the method returns a negative value, it has failed. Zero or positive values indicate success, with the lower 16 bits in positive nonzero values containing warnings or flags defined in the method implementation. For more information about Win32 error codes and <u>HRESULT</u> values, see [MS-ERREF] sections 2.2 and 2.1.

Return value/code	Description
0x00000000 S_OK	The call was successful.
0x80070002 ERROR_FILE_NOT_FOUND	The disk was not found.

[MS-CSVP] — v20140502 Failover Cluster: Setup and Validation Protocol (ClusPrep)

Copyright © 2014 Microsoft Corporation.

Return value/code	Description
0x80070548 ERROR_INVALID_SERVER_STATE	The server's <b>Prepare State</b> is not Online.
0x8007139F ERROR_INVALID_STATE	The value of <b>ClusPrepDisk.AttachedState</b> is not equal to Attached.

Exceptions Thrown: No exceptions are thrown beyond those thrown by the underlying RPC protocol [MS-RPCE].

The opnum field value for this method is 27.

When processing this call, the server MUST do the following:

- Obtain the **ClusPrepDisk** identified by the *DiskId* parameter as described in section <u>3.2.4</u>.
- Issue a PERSISTENT RESERVE OUT command with a RESERVE action as specified in [SPC-3] section 6.12.

## 3.2.4.19 CprepDiskPRRelease (Opnum 28)

The **CprepDiskPRRelease** method performs a SCSI PERSISTENT RESERVE OUT command with a RELEASE action.

```
HRESULT CprepDiskPRRelease(
    [in] CPREP_DISKID DiskId
);
```

DiskId: The identifier of the ClusPrepDisk representing the disk.

**Return Values:** A signed 32-bit value that indicates return status. If the method returns a negative value, it has failed. Zero or positive values indicate success, with the lower 16 bits in positive nonzero values containing warnings or flags defined in the method implementation. For more information about Win32 error codes and <u>HRESULT</u> values, see [MS-ERREF] sections 2.2 and 2.1.

Return value/code	Description
0x00000000 S_OK	The call was successful.
0x80070002 ERROR_FILE_NOT_FOUND	The disk was not found.
0x80070548 ERROR_INVALID_SERVER_STATE	The server's <b>Prepare State</b> is not Online.
0x8007139F ERROR_INVALID_STATE	The value of <b>ClusPrepDisk.AttachedState</b> is not equal to Attached.

[MS-CSVP] — v20140502 Failover Cluster: Setup and Validation Protocol (ClusPrep)

Copyright © 2014 Microsoft Corporation.

Exceptions Thrown: No exceptions are thrown beyond those thrown by the underlying RPC protocol [MS-RPCE].

The opnum field value for this method is 28.

When processing this call, the server MUST do the following:

- Obtain the ClusPrepDisk identified by the DiskId parameter as described in section <u>3.2.4</u>.
- Issue a PERSISTENT RESERVE OUT command with a RELEASE action as specified in [SPC-3] section 6.12.

#### 3.2.4.20 CprepDiskDiskPartitionIsNtfs (Opnum 29)

The **CprepDiskDiskPartitionIsNtfs** method determines whether the file system on a given partition on a given disk is NTFS.

```
HRESULT CprepDiskDiskPartitionIsNtfs(
   [in] CPREP_DISKID DiskId,
   [in] unsigned long ulPartition
);
```

DiskId: The identifier of the ClusPrepDisk representing the disk.

- **ulPartition:** The partition number of the partition associated with the volume to query for file system information.
- **Return Values:** A signed 32-bit value that indicates return status. If the method returns a negative value, it has failed. Zero or positive values indicate success, with the lower 16 bits in positive nonzero values containing warnings or flags defined in the method implementation. For more information about Win32 error codes and <u>HRESULT</u> values, see [MS-ERREF] sections 2.2 and 2.1.

Return value/code	Description
0x00000000 S_OK	The call was successful.
0x80070022 ERROR_WRONG_DISK	The partition on the disk has a file system other than NTFS.
0x8007139F ERROR_INVALID_STATE	The <b>ClusPrepDisk.OnlineState</b> value is not equal to Online.
0x80070002 ERROR_FILE_NOT_FOUND	The disk was not found or <i>ulPartition</i> cannot be mapped to a volume.
0x80070548 ERROR_INVALID_SERVER_STATE	The server's <b>Prepare State</b> is not Online.

[MS-CSVP] — v20140502 Failover Cluster: Setup and Validation Protocol (ClusPrep)

Copyright © 2014 Microsoft Corporation.

Exceptions Thrown: No exceptions are thrown beyond those thrown by the underlying RPC protocol [MS-RPCE].

The opnum field value for this method is 29.

When processing this call, the server MUST do the following:

- Obtain the ClusPrepDisk identified by the DiskId parameter as described in section <u>3.2.4</u>.
- Verify that the ClusPrepDisk.OnlineState is Online as described in section <u>3.2.4;</u>
- Map *ulPartition* to the corresponding volume as described in section <u>3.2.4</u>.
- Return ERROR\_WRONG\_DISK if <u>CprepDiskGetFSName</u> would return any file system name other than "NTFS".
- Return S\_OK if CprepDiskGetFSName would return "NTFS".

#### 3.2.4.21 CprepDiskGetArbSectors (Opnum 30)

The **CprepDiskGetArbSectors** method returns two sectors on the disk that can be used as a "scratch pad" for raw reads/writes.

```
HRESULT CprepDiskGetArbSectors(
   [in] CPREP_DISKID DiskId,
   [out] unsigned long* SectorX,
   [out] unsigned long* SectorY
);
```

DiskId: The identifier of the ClusPrepDisk representing the disk.

**SectorX:** The first sector number that is available.

**SectorY:** The second sector number that is available.

**Return Values:** A signed 32-bit value that indicates return status. If the method returns a negative value, it has failed. Zero or positive values indicate success, with the lower 16 bits in positive nonzero values containing warnings or flags defined in the method implementation. For more information about Win32 error codes and <u>HRESULT</u> values, see [MS-ERREF] sections 2.2 and 2.1.

Return value/code	Description
0x00000000 S_OK	The call was successful.
0x80070002 ERROR_FILE_NOT_FOUND	The disk was not found.
0x80070548 ERROR_INVALID_SERVER_STATE	The server's <b>Prepare State</b> is not Online.

[MS-CSVP] — v20140502 Failover Cluster: Setup and Validation Protocol (ClusPrep)

Copyright © 2014 Microsoft Corporation.

Exceptions Thrown: No exceptions are thrown beyond those thrown by the underlying RPC protocol [MS-RPCE].

The opnum field value for this method is 30.

When processing this call, the server MUST do the following:

- Obtain the **ClusPrepDisk** identified by the *DiskId* parameter as described in section <u>3.2.4</u>.
- In an implementation-specific way, find two sectors on the disk that are available for raw read/write without disturbing any data that resides on the disk.

The server returns the following information to the client:

The numbers of the two available sectors

#### 3.2.4.22 CprepDiskIsPRPresent (Opnum 31)

The **CprepDiskIsPRPresent** method determines whether there are any PERSISTENT RESERVE reservations on the disk.

```
HRESULT CprepDiskIsPRPresent(
  [in] CPREP_DISKID DiskId,
  [out] unsigned long* Present
);
```

DiskId: The identifier of the ClusPrepDisk representing the disk.

**Present:** MUST be 0x00000000 if no reserves are present. MUST be 0x00000001 or 0x00000002 if reserves are present.

Value	Meaning
0x00000000	No reserves are present.
0x00000001	Reserves are present.
0x00000002	A persistent reservation is present and is held by the local server. $\leq 17 \geq$

**Return Values:** A signed 32-bit value that indicates return status. If the method returns a negative value, it has failed. Zero or positive values indicate success, with the lower 16 bits in positive nonzero values containing warnings or flags defined in the method implementation. For more information about Win32 error codes and <u>HRESULT</u> values, see [MS-ERREF] sections 2.2 and 2.1.

Return value/code	Description
0x00000000 S_OK	The call was successful.
0x80070002	The disk was not found.

[MS-CSVP] — v20140502 Failover Cluster: Setup and Validation Protocol (ClusPrep)

Copyright © 2014 Microsoft Corporation.

Return value/code	Description
ERROR_FILE_NOT_FOUND	
0x80070548 ERROR_INVALID_SERVER_STATE	The server's <b>Prepare State</b> is not Online.

For any other condition, this method MUST return a value that is not one of the values listed in the preceding table. The client MUST behave in one consistent, identical manner for all values that are not listed in the preceding table.

Exceptions Thrown: No exceptions are thrown beyond those thrown by the underlying RPC protocol [MS-RPCE].

The opnum field value for this method is 31.

When processing this call, the server MUST do the following:

- Obtain the **ClusPrepDisk** identified by the *DiskId* parameter as described in section <u>3.2.4</u>.
- Issue a PERSISTENT RESERVE IN command with a READ RESERVATION action, as specified in [SPC-3] section 6.11.
- Set the *Present* parameter correctly, depending on the results.

Upon successful completion, the server returns the following data to the client:

A value indicating whether persistent reserves are present on the disk

## 3.2.4.23 CprepDiskPRPreempt (Opnum 32)

The **CprepDiskPRPreempt** method performs a SCSI PERSISTENT RESERVE OUT command with a PREEMPT action.

```
HRESULT CprepDiskPRPreempt(
   [in] CPREP_DISKID DiskId
);
```

DiskId: The identifier of the ClusPrepDisk representing the disk.

**Return Values:** A signed 32-bit value that indicates return status. If the method returns a negative value, it has failed. Zero or positive values indicate success, with the lower 16 bits in positive nonzero values containing warnings or flags defined in the method implementation. For more information about Win32 error codes and <u>HRESULT</u> values, see [MS-ERREF] sections 2.2 and 2.1.

Return value/code	Description
0x00000000 S_OK	The call was successful.
0x80070002 ERROR_FILE_NOT_FOUND	The disk was not found.
0x80070548 ERROR_INVALID_SERVER_STATE	The server's <b>Prepare State</b> is not Online.

[MS-CSVP] — v20140502 Failover Cluster: Setup and Validation Protocol (ClusPrep)

Copyright © 2014 Microsoft Corporation.

For any other condition, this method MUST return a value that is not one of the values listed in the preceding table. The client MUST behave in one consistent, identical manner for all values that are not listed in the preceding table.

Exceptions Thrown: No exceptions are thrown beyond those thrown by the underlying RPC protocol [MS-RPCE].

The opnum field value for this method is 32.

When processing this call, the server MUST do the following:

- Obtain the ClusPrepDisk identified by the DiskId parameter as described in section <u>3.2.4</u>.
- Issue a PERSISTENT RESERVE OUT command with a PREEMPT action as specified in [SPC-3] section 6.12.

## 3.2.4.24 CprepDiskPRClear (Opnum 33)

The **CprepDiskPRClear** method performs a SCSI PERSISTENT RESERVE OUT command with a CLEAR action.

```
HRESULT CprepDiskPRClear(
   [in] CPREP_DISKID DiskId
);
```

DiskId: The identifier of the ClusPrepDisk representing the disk.

**Return Values:** A signed 32-bit value that indicates return status. If the method returns a negative value, it has failed. Zero or positive values indicate success, with the lower 16 bits in positive nonzero values containing warnings or flags defined in the method implementation. For more information about Win32 error codes and <u>HRESULT</u> values, see [MS-ERREF] sections 2.2 and 2.1.

Return value/code	Description
0x00000000 S_OK	The call was successful.
0x80070002 ERROR_FILE_NOT_FOUND	The disk was not found.
0x80070548 ERROR_INVALID_SERVER_STATE	The server's <b>Prepare State</b> is not Online.

For any other condition, this method MUST return a value that is not one of the values listed in the preceding table. The client MUST behave in one consistent, identical manner for all values that are not listed in the preceding table.

Exceptions Thrown: No exceptions are thrown beyond those thrown by the underlying RPC protocol [MS-RPCE].

The opnum field value for this method is 33.

When processing this call, the server MUST do the following:

• Obtain the **ClusPrepDisk** identified by the *DiskId* parameter as described in section <u>3.2.4</u>.

[MS-CSVP] — v20140502 Failover Cluster: Setup and Validation Protocol (ClusPrep)

Copyright © 2014 Microsoft Corporation.

 Issue a PERSISTENT RESERVE OUT command with a CLEAR action as specified in [SPC-3] section 6.12.

## 3.2.4.25 CprepDiskIsOnline (Opnum 34)

The **CprepDiskIsOnline** method reports whether the **ClusPrepDisk**, identified by the *DiskId* parameter, has **ClusPrepDisk.OnlineState** equal to Online.

```
HRESULT CprepDiskIsOnline(
   [in] CPREP_DISKID DiskId
);
```

DiskId: The identifier representing the ClusPrepDisk.

**Return Values:** A signed 32-bit value that indicates return status. If the method returns a negative value, it has failed. Zero or positive values indicate success, with the lower 16 bits in positive nonzero values containing warnings or flags defined in the method implementation. For more information about Win32 error codes and <u>HRESULT</u> values, see [MS-ERREF] sections 2.2 and 2.1.

Return value/code	Description
0x00000000 S_OK	The call was successful and <b>ClusPrepDisk.OnlineState</b> is equal to Online.
0x80070015 ERROR_NOT_READY	ClusPrepDisk.OnlineState is not equal to Online.
0x80070548 ERROR_INVALID_SERVER_STATE	The server's <b>Prepare State</b> is not Online.

For any other condition, this method MUST return a value that is not one of the values listed in the preceding table. The client MUST behave in one consistent, identical manner for all values that are not listed in the preceding table.

Exceptions Thrown: No exceptions are thrown beyond those thrown by the underlying RPC protocol [MS-RPCE].

The opnum field value for this method is 34.

When processing this call, the server MUST do the following:

- Obtain the ClusPrepDisk identified by the DiskId parameter as described in section <u>3.2.4</u>.
- Return S\_OK if the ClusPrepDisk.OnlineState is Online or ERROR\_NOT\_READY if the ClusPrepDisk.OnlineState is Not Online state.

## 3.2.4.26 CprepDiskSetOnline (Opnum 35)

The **CprepDiskSetOnline** method starts the process of transitioning **ClusPrepDisk.OnlineState** to Online.

```
HRESULT CprepDiskSetOnline(
[in] CPREP DISKID DiskId
```

[MS-CSVP] — v20140502 Failover Cluster: Setup and Validation Protocol (ClusPrep)

Copyright © 2014 Microsoft Corporation.

#### **DiskId:** The identifier representing the **ClusPrepDisk**.

**Return Values:** A signed 32-bit value that indicates return status. If the method returns a negative value, it has failed. Zero or positive values indicate success, with the lower 16 bits in positive nonzero values containing warnings or flags defined in the method implementation. For more information about Win32 error codes and <u>HRESULT</u> values, see [MS-ERREF] sections 2.2 and 2.1.

Return value/code	Description
0x00000000 S_OK	The call was successful.
0x8007139F ERROR_INVALID_STATE	The value of <b>ClusPrepDisk.OwnedState</b> is not equal to OwnedByThisServer.
0x80070548 ERROR_INVALID_SERVER_STATE	The server's <b>Prepare State</b> is not Online.

For any other condition, this method MUST return a value that is not one of the values listed in the preceding table. The client MUST behave in one consistent, identical manner for all values that are not listed in the preceding table.

Exceptions Thrown: No exceptions are thrown beyond those thrown by the underlying RPC protocol [MS-RPCE].

The opnum field value for this method is 35.

When processing this call, the server MUST do the following:

- Obtain the **ClusPrepDisk** identified by the *DiskId* parameter as described in section <u>3.2.4</u>.
- Start the process for transitioning the ClusPrepDisk.OnlineState to Online. This process is done via an implementation-specific mechanism that causes the volumes on the disk to become online.

If the **ClusPrepDisk.OnlineState** is already in the Online state, then the online process is repeated.

#### 3.2.4.27 CprepDiskGetFSName (Opnum 36)

The **CprepDiskGetFSName** method returns the name of the file system on a given partition on a given disk.

```
HRESULT CprepDiskGetFSName(
  [in] CPREP_DISKID DiskId,
  [in] unsigned long Partition,
  [out] wchar_t FsName[100]
);
```

DiskId: The identifier of the ClusPrepDisk representing the disk.

[MS-CSVP] — v20140502 Failover Cluster: Setup and Validation Protocol (ClusPrep)

Copyright © 2014 Microsoft Corporation.

- **Partition:** The partition number of the partition associated with the volume to query for file system information.
- **FsName:** A null-terminated output string that contains the name of the file system. The value MUST be "NTFS" if the partition has the NTFS file system. The value MUST be "FAT" for the file allocation table (FAT) file system. No file system and unrecognized file systems MUST be "RAW". Other values can be used for file systems not specified here.

Value	Meaning	
"NTFS"	The partition file system is NTFS.	
"FAT"	The partition file system is FAT.	
"RAW"	There is no partition file system, or it is unrecognized.	

**Return Values:** A signed 32-bit value that indicates return status. If the method returns a negative value, it has failed. Zero or positive values indicate success, with the lower 16 bits in positive nonzero values containing warnings or flags defined in the method implementation. For more information about Win32 error codes and <u>HRESULT</u> values, see [MS-ERREF] sections 2.2 and 2.1.

Return value/code	Description
0x0000000 S_OK	The call was successful.
0x80070002 ERROR_FILE_NOT_FOUND	The disk was not found or <i>ulPartition</i> cannot be mapped to a volume.
0x8007139F ERROR_INVALID_STATE	The <b>ClusPrepDisk.OnlineState</b> is not equal to Online.
0x80070548 ERROR_INVALID_SERVER_STATE	The server's <b>Prepare State</b> is not Online.

For any other condition, this method MUST return a value that is not one of the values listed in the preceding table. The client MUST behave in one consistent, identical manner for all values that are not listed in the preceding table.

Exceptions Thrown: No exceptions are thrown beyond those thrown by the underlying RPC protocol [MS-RPCE].

The opnum field value for this method is 36.

When processing this call, the server MUST do the following:

- Obtain the **ClusPrepDisk** identified by the *DiskId* parameter as described in section <u>3.2.4</u>.
- Verify that the ClusPrepDisk.OnlineState is Online as described in section <u>3.2.4;</u>
- Map *ulPartition* to the corresponding volume as described in section <u>3.2.4</u>.
- Determine the file system on the given partition on the given disk.
- Place the name of the file system in the *FsName* buffer.

The server returns the following information to the client:

• The name of the file system.

## 3.2.4.28 CprepDiskIsReadable (Opnum 37)

The **CprepDiskIsReadable** method determines whether the disk data on the disk can be successfully read.

```
HRESULT CprepDiskIsReadable(
    [in] CPREP_DISKID DiskId
);
```

DiskId: The identifier of the ClusPrepDisk representing the disk.

**Return Values:** A signed 32-bit value that indicates return status. If the method returns a negative value, it has failed. Zero or positive values indicate success, with the lower 16 bits in positive nonzero values containing warnings or flags defined in the method implementation. For more information about Win32 error codes and <u>HRESULT</u> values, see [MS-ERREF] sections 2.2 and 2.1.

Return value/code	Description
0x00000000 S_OK	The call was successful.
0x80070002 ERROR_FILE_NOT_FOUND	The disk was not found.
0x80070548 ERROR_INVALID_SERVER_STATE	The server's <b>Prepare State</b> is not Online.

For any other condition, this method MUST return a value that is not one of the values listed in the preceding table. The client MUST behave in one consistent, identical manner for all values that are not listed in the preceding table.

Exceptions Thrown: No exceptions are thrown beyond those thrown by the underlying RPC protocol [MS-RPCE].

The opnum field value for this method is 37.

When processing this call, the server MUST do the following:

- Obtain the **ClusPrepDisk** identified by the *DiskId* parameter as described in section <u>3.2.4</u>.
- Via an implementation-specific means, attempt to read from the disk and if successful, then conclude that the disk supports being read from. If unsuccessful, then conclude that the disk does not support being read from.

# 3.2.4.29 CprepDiskGetDsms (Opnum 38)

The **CprepDiskGetDsms** method returns the DSMs installed on the system.

```
HRESULT CprepDiskGetDsms(
   [in] unsigned long Size,
```

```
[MS-CSVP] — v20140502
Failover Cluster: Setup and Validation Protocol (ClusPrep)
```

Copyright © 2014 Microsoft Corporation.

```
[out] unsigned long* pReserved,
[out, size_is(Size), length_is(*pReserved)]
    byte* RegisteredDsms
);
```

**Size:** The size, in bytes, of the *RegisteredDsms* parameter.

**pReserved:** After completion of the method, the client MUST ignore this value.

**RegisteredDsms:** The buffer that holds the DSM data. The format of the buffer is a <u>REGISTERED\_DSMS</u> structure.

**Return Values:** A signed 32-bit value that indicates return status. If the method returns a negative value, it has failed. Zero or positive values indicate success, with the lower 16 bits in positive nonzero values containing warnings or flags defined in the method implementation. For more information about Win32 error codes and <u>HRESULT</u> values, see [MS-ERREF] sections 2.2 and 2.1.

Return value/code	Description
0x00000000 S_OK	The call was successful.
0x800700EA ERROR_MORE_DATA	<i>RegisteredDsms</i> was not large enough to hold all the data.

For any other condition, this method MUST return a value that is not one of the values listed in the preceding table. The client MUST behave in one consistent, identical manner for all values that are not listed in the preceding table.

Exceptions Thrown: No exceptions are thrown beyond those thrown by the underlying RPC protocol [MS-RPCE].

The opnum field value for this method is 38.

When processing this call, the server MUST do the following:

- Using an implementation-specific process, determine the set of DSMs on the system.
- Populate the *RegisteredDsms* parameter with DSM data in the format of a REGISTERED\_DSMS structure.

The server returns the following information to the client:

- If the number of bytes required to return all DSMs in the *RegisteredDsms* parameter is larger than the size of *RegisteredDsms*, then return ERROR\_MORE\_DATA.
- The DSMs used by the system.

## 3.2.5 Timer Events

No protocol timer events are required on the client beyond the timers required in the underlying RPC protocol.

[MS-CSVP] — v20140502 Failover Cluster: Setup and Validation Protocol (ClusPrep)

Copyright © 2014 Microsoft Corporation.

Release: Thursday, May 15, 2014

79 / 166

## 3.2.6 Other Local Events

Except as specified in the following subsections, no additional local events are used on the server beyond the events maintained in the underlying RPC protocol.

#### 3.2.6.1 Establish Ownership of a Disk

The server has a mechanism to establish ownership of the disk associated with a **ClusPrepDisk** object. This event is invoked within the IClusterStorage2 server and is not exposed externally.

The caller provides the following:

• CPREP\_DISKID: Identifies the disk of which ownership should be established

The server SHOULD first determine whether the designated disk is owned by a different server. If so, the server SHOULD return a result to the caller indicating that the disk is owned by a different server.

If the disk is not owned by a different server, the server SHOULD establish itself as the owner of the disk. The server SHOULD maintain ownership of the disk until a subsequent call to relinquish ownership of the disk, as specified in section 3.2.6.2. The server SHOULD return a result to the caller indicating that ownership of the disk was established successfully.

How the server determines whether the designated disk is owned by a different server, how the server establishes itself as owner of the disk, and how the server maintains ownership of the disk are all implementation-specific.

## 3.2.6.2 Relinquish Ownership of a Disk

The server has a mechanism to relinquish ownership of the disk associated with a **ClusPrepDisk** object. This event is invoked within the IClusterStorage2 server and is not exposed externally.

The caller provides the following:

• CPREP\_DISKID: Identifies the disk of which ownership should be relinquished.

The server SHOULD stop maintaining ownership of the disk and remove itself as the owner of the disk, such that the disk has no owner.

No information is returned to the caller from this event.

How the server stops maintaining ownership of the disk and how the server removes itself as owner of the disk are implementation-specific.

#### 3.3 IClusterStorage2 Client Details

#### 3.3.1 Abstract Data Model

None.

## 3.3.2 Timers

No protocol timers are required beyond those used internally by RPC to implement resiliency to network outages, as specified in [MS-RPCE] section 3.2.3.2.1.

[MS-CSVP] — v20140502 Failover Cluster: Setup and Validation Protocol (ClusPrep)

Copyright © 2014 Microsoft Corporation.

# 3.3.3 Initialization

The client application initiates the conversation with the server by performing DCOM activation ([MS-DCOM] section 3.2.4.1.1) of the CLSID ([MS-DCOM] section 2.2.7) specified in section 1.9. After delivering the interface pointer to the DCOM object as a result of the activation, the client application works with the object by making calls on the DCOM interface that it supports. After the conversation with the server completes, the client application performs a release on the interface pointer.

## 3.3.4 Message Processing Events and Sequencing Rules

This protocol MUST indicate to the RPC runtime that it is to perform a **strict NDR/NDR64 data consistency check** at target level 6.0, as specified in section 3 of [MS-RPCE].

This protocol MUST indicate to the RPC runtime that it is to reject a NULL unique or full pointer with nonzero conformant value, as specified in section 3 of [MS-RPCE].

Clients MAY invoke protocol methods in any order, unless otherwise noted in the following subsections, and except where ordering is determined by server **Prepare State** requirements, server **ClusPrepDisk.AttachedState** requirements, or server **ClusPrepDisk.OnlineState** requirements (as specified in section <u>3.2</u>).

## 3.3.4.1 Preparing a Server

Because the server's initial **Prepare State** (3.2.1) restricts the methods that can be called, the client MUST call **<u>CprepPrepareNode</u>** before any other methods in the interface. Then, before calling any further methods in the interface, the client MUST call **<u>CprepPrepareNodePhase2</u>**.

# 3.3.4.2 Attaching CPrepDisks

Because the **ClusPrepDisk.AttachedState** (section 3.2.1) restricts the methods that can be called for a **ClusPrepDisk**, the client MUST call <u>CprepDiskAttach (section 3.2.4.14)</u> before calling any other method with a <u>CPREP\_DISKID</u> input parameter, except for <u>CprepDiskGetProps (section</u> 3.2.4.5), <u>CprepDiskGetProps3 (section 3.4.4.7)</u>, <u>CprepDiskGetUniqueIds (section</u> 3.2.4.13), and <u>CprepDiskGetUniqueIds3 (section 3.4.4.1)</u>.

# 3.3.4.3 Querying Disk Sectors

Prior to calling any method that designates a sector for reading or writing (<u>CprepDiskRawRead</u> and <u>CprepDiskRawWrite</u>), a client SHOULD call <u>CprepDiskGetArbSectors</u> to determine the sector numbers to use.

## 3.3.4.4 Querying Disk Partitions

Prior to any method that references a partition (<u>CprepDiskWriteFileData</u>, <u>CprepDiskVerifyFileData</u>, <u>CprepDiskDeleteFile</u>, <u>CprepDiskDiskPartitionIsNtfs</u>, and <u>CprepDiskGetFSName</u>), a client MUST call <u>CprepDiskOnline</u> to transition the **ClusPrepDisk.OnlineState** to Online. In subsequent methods that reference a partition, the client SHOULD NOT designate a partition number outside of the integer range of 1 to the number of partitions returned by **CprepDiskOnline**.

[MS-CSVP] — v20140502 Failover Cluster: Setup and Validation Protocol (ClusPrep)

Copyright © 2014 Microsoft Corporation.

# 3.3.4.5 Accessing a Partition File System

A client SHOULD NOT call methods that access a disk file system (<u>CprepDiskWriteFileData</u>, <u>CprepDiskVerifyFileData</u>, and <u>CprepDiskDeleteFile</u>) unless the client first identifies the partition as an NTFS partition, either by calling <u>CprepDiskDiskPartitionIsNtfs</u> or <u>CprepDiskGetFSName</u>.

## 3.3.4.6 SCSI-3 Persistent Reservations

Certain methods in the interface require the server and a disk to fulfill the SCSI-3 protocol [SPC-3], particularly with respect to persistent reservations. As such, for a successful outcome to these methods, it is necessary that method ordering requirements of the SCSI-3 protocol [SPC-3] be followed.

For a particular disk, assuming that the server behaves correctly as an initiator and the disk behaves correctly as a target, a client SHOULD adhere to the following sequencing for successful execution of methods:

- <u>CprepDiskPRRegister</u> SHOULD be called before <u>CprepDiskPRUnRegister</u>.
- CprepDiskPRRegister SHOULD be called before <u>CprepDiskPRReserve</u>.
- CprepDiskPRReserve SHOULD be called before <u>CprepDiskPRPreempt</u>.
- <u>CprepDiskPRArbitrate</u> and <u>CprepDiskOffline</u> MUST be called before <u>CprepDiskStopDefense</u>.
- <u>CprepDiskPRClear</u> SHOULD be called before CprepDiskPRRegister, when used as part of a
  persistent reservation sequence as follows:
  - CprepDiskPRClear
  - CprepDiskPRRegister
  - CprepDiskPRReserve
- **CprepDiskPRReserve** SHOULD be called before <u>CprepDiskPRRelease</u>.

## 3.3.5 Timer Events

No protocol timer events are required on the client beyond the timers required in the underlying RPC protocol.

## **3.3.6 Other Local Events**

A client's invocation of each method is typically the result of local application activity. The local application on the client computer specifies values for all input parameters. No other higher-layer triggered events are processed. The values specified for input parameters are described in section  $\underline{2}$ .

No additional local events are used on the client beyond the events maintained in the underlying RPC protocol.

# 3.4 IClusterStorage3 Server Details

## 3.4.1 Abstract Data Model

This section describes a conceptual model of possible data organization that an implementation maintains to participate in this protocol. The described organization is provided to facilitate the explanation of how the protocol behaves. This document does not mandate that implementations adhere to this model as long as their external behavior is consistent with that described in this document.

The server MUST implement the following elements:

- **ClusPrepDisk:** A **ClusPrepDisk** is an object that is associated with a disk that is accessible to the server and implements the target role in the SCSI-3 protocol [SPC-3] with the server fulfilling the role of initiator. A disk associated with a **ClusPrepDisk** is typically a storage device.
- ClusPrepDisk.CPrep\_DiskId: A ClusPrepDisk has identification properties as specified in the CPREP\_DISKID (section 2.2.2) structure.
- ClusPrepDisk.DiskProps: A ClusPrepDisk has configuration properties as specified in the <u>DISK PROPS (section 2.2.5)<18></u> or the <u>DISK PROPS EX (section 2.2.6)<19></u> structure.
- **ClusPrepDisk.AttachedState:** A **ClusPrepDisk** has an attach state that is either Attached or Not Attached as specified in <u>CprepDiskAttach (section 3.2.4.14)</u>.
- ClusPrepDisk.OwnedState: A ClusPrepDisk has an owned state that is NotOwned, OwnedButNotByThisServer, or OwnedByThisServer. ClusPrepDisk.OwnedState transitions between NotOwned and OwnedByThisServer as specified in <u>CprepDiskPRArbitrate (section</u> <u>3.2.4.15)</u> and <u>CprepDiskStopDefense (section 3.2.4.6)</u>.
- ClusPrepDisk.OnlineState: A ClusPrepDisk has an online state that is either Online or Not Online as specified in <u>CprepDiskOnline (section 3.2.4.7)</u> and <u>CprepDiskSetOnline</u> (section 3.2.4.26).

The disk associated with a **ClusPrepDisk** can have one or more partitions. Partitions are numbered from zero to the number of partitions on that disk minus one.

Partitions are associated with volumes that can have a file system. Partitions and volumes are accessible when **ClusPrepDisk.OnlineState** is equal to Online. How partitions and volumes are manipulated and associated with each other with respect to a disk is implementation-specific.

ClusPrepDiskList: A ClusPrepDiskList is an unordered list of ClusPrepDisks.

See <u>CprepPrepareNodePhase2 (section 3.2.4.4)</u> for more information on how the **ClusPrepDiskList** is constructed.

- **Prepare State:** A server maintains its prepare state, which indicates whether it is capable of handling all of the methods in the interface. Possible values can be Initial, Preparing, or Online.
- **Latency Time Source:** A server maintains a time source that can be used to measure the latency of an operation in millisecond granularity. For example, a server typically has a local time source that reports the time of day or that reports the elapsed time since the server computer booted.

[MS-CSVP] — v20140502 Failover Cluster: Setup and Validation Protocol (ClusPrep)

Copyright © 2014 Microsoft Corporation.

ClusterFileShareTestSetupState: A server maintains a state that indicates whether the cluster file share tests are set up. The ClusterFileShareTestSetupState may be ClusterFileShareTestSetup if the tests are set up, or ClusterFileShareTestNotSetup if the tests are not set up.

**ClusPrepShare:** A share that is available on one server in the set of servers being validated to be connected to by another server in the set.

ClusPrepShareList: A list of ClusPrepShare on a specific node.

## 3.4.2 Timers

No protocol timers are required beyond those used internally by RPC to implement resiliency to network outages, as specified in [MS-RPCE] section 3.2.3.2.1.

## 3.4.3 Initialization

The Failover Cluster: Setup and Validation IClusterStorage3 Remote Protocol server MUST be initialized by registering the RPC interface and listening on the RPC well-known endpoint, as specified in section 2.1. The server MUST then wait for Failover Cluster: Setup and Validation IClusterStorage3 Remote Protocol clients to establish connections.

- The **Prepare State** is initialized to Initial.
- The **ClusPrepDiskList** is initialized to an empty list.
- **ClusterFileShareTestSetupState** is initialized to **ClusterFileShareTestNotSetup**.
- **ClusPrepShareList** is initialized to an empty list.

## 3.4.4 Message Processing Events and Sequencing Rules

This protocol MUST indicate to the RPC runtime that it is to perform a strict Network Data Representation (NDR) data consistency check at target level 6.0, as specified in [MS-RPCE] section 3.

This protocol MUST indicate to the RPC runtime that it is to reject a NULL unique or full pointer with nonzero conformant value, as specified in [MS-RPCE] section 3.

This interface SHOULD  $\leq 20 >$  be supported.

The server MUST fail a method with error 0x80070548 (ERROR\_INVALID\_SERVER\_STATE) if the server's **Prepare State** (3.2.1) is not correct for that method. The required **Prepare State** is as follows:

- **<u>CprepPrepareNode (section 3.2.4.3)</u>** requires **Prepare State** Initial.
- <u>CprepPrepareNodePhase2 (section 3.2.4.4)</u> requires Prepare State Preparing.
- All other methods require **Prepare State** Online.

Once the server's **Prepare State** is Online, it remains Online until the DCOM object exporter removes the application-specific state associated with the <u>IClusterStorage2</u> interface, as defined in <u>[MS-DCOM]</u> section 1.3.6.

[MS-CSVP] — v20140502 Failover Cluster: Setup and Validation Protocol (ClusPrep)

Copyright © 2014 Microsoft Corporation.

A **ClusPrepDisk** object has three state variables, as specified in section <u>3.2.1</u>: **ClusPrepDisk.AttachedState**, **ClusPrepDisk.OwnedState**, and **ClusPrepDisk.OnlineState**. These states are related as follows:

- ClusPrepDisk.AttachedState MUST be Attached for ClusPrepDisk.OwnedState to be OwnedByThisServer.
- ClusPrepDisk.OwnedState MUST be OwnedByThisServer for ClusPrepDisk.OnlineState to be Online.

Methods in the protocol that take a <u>CPREP\_DISKID (section 2.2.2)</u> as an input parameter have requirements on the values of **ClusPrepDisk.AttachedState**, **ClusPrepDisk.OwnedState**, and **ClusPrepDisk.OnlineState**. The server MUST accept the following methods regardless of the values of **ClusPrepDisk.AttachedState**, **ClusPrepDisk.OwnedState**, and **ClusPrepDisk.OnlineState**:

- CprepDiskGetProps (section 3.2.4.5)
- <u>CprepDiskGetProps3 (section 3.4.4.7)</u>
- <u>CprepDiskGetUniqueIds (section 3.2.4.13)</u>
- <u>CprepDiskGetUniqueIds3 (section 3.4.4.1)</u>
- <u>CprepDiskAttach (section 3.2.4.14)</u>

For the following methods, the server MUST require the value of **ClusPrepDisk.AttachedState** to be equal to Attached:

- CprepDiskRawRead (section 3.2.4.1)
- <u>CprepDiskRawWrite (section 3.2.4.2)</u>
- <u>CprepDiskVerifyUnique (section 3.2.4.8)</u>
- <u>CprepDiskPRArbitrate (section 3.2.4.15)</u>
- <u>CprepDiskPRRegister (section 3.2.4.16)</u>
- <u>CprepDiskPRUnRegister (section 3.2.4.17)</u>
- <u>CprepDiskPRReserve (section 3.2.4.18)</u>
- <u>CprepDiskPRRelease (section 3.2.4.19)</u>
- <u>CprepDiskGetArbSectors (section 3.2.4.21)</u>
- <u>CprepDiskIsPRPresent (section 3.2.4.22)</u>
- <u>CprepDiskPRPreempt (section 3.2.4.23)</u>
- <u>CprepDiskPRClear (section 3.2.4.24)</u>
- <u>CprepDiskIsOnline (section 3.2.4.25)</u>
- <u>CprepDiskIsReadable (section 3.2.4.28)</u>
- <u>CprepDiskIsReadOnly3 (section 3.4.4.8)</u>

Copyright © 2014 Microsoft Corporation.

For the following methods, the server MUST additionally require the value of **ClusPrepDisk.OwnedState** to be equal to OwnedByThisServer:

- <u>CprepDiskStopDefense (section 3.2.4.6)</u>
- CprepDiskOnline (section 3.2.4.7)
- <u>CprepDiskSetOnline (section 3.2.4.26)</u>
- <u>CprepConnectToNewSmbShares3 (section 3.4.4.6)</u>
- <u>CprepCsvTestSetup3 (section 3.4.4.3)</u>

For the following methods, the server MUST additionally require the value of **ClusPrepDisk.OnlineState** to be equal to Online:

- <u>CprepDiskWriteFileData (section 3.2.4.9)</u>
- <u>CprepDiskVerifyFileData (section 3.2.4.10)</u>
- <u>CprepDiskDeleteFile (section 3.2.4.11)</u>
- <u>CprepDiskOffline (section 3.2.4.12)</u>
- <u>CprepDiskDiskPartitionIsNtfs (section 3.2.4.20)</u>
- <u>CprepDiskGetFSName (section 3.2.4.27)</u>
- CprepConnectToNewSmbShares3
- CprepCsvTestSetup3

For methods that take a **CPREP\_DISKID** (section 2.2.2) as an input parameter, the server MUST look in the **ClusPrepDiskList** for a **ClusPrepDisk** object that matches the **CPREP\_DISKID** input parameter. If no such object is found, the server SHOULD<21> return 0x80070002 (ERROR\_FILE\_NOT\_FOUND). If the **CPREP\_DISKID** provided by the client matches more than one **ClusPrepDisk** in the server's **ClusPrepDiskList**, the server SHOULD execute the method for one of the matching **ClusPrepDisk** objects. The matching **ClusPrepDisk** that the server chooses is arbitrary and implementation-specific.

For those methods listed previously that take a CPREP\_DISKID as an input parameter and require **ClusPrepDisk.AttachedState** to be equal to Attached (or **ClusPrepDisk.OwnedState** to be equal to OwnedByThisServer or **ClusPrepDisk.OnlineState** to be equal to Online), the server SHOULD<22> fail the method with 0x80070002 (ERROR\_FILE\_NOT\_FOUND) if the matching **ClusPrepDisk.AttachedState** is not equal to Attached.

For those methods listed previously that take a *CPREP\_DISKID* as an input parameter and require **ClusPrepDisk.OwnedState** to be equal to OwnedByThisServer (or **ClusPrepDisk.OnlineState** to be equal to Online), the server MUST fail with error 0x8007139F (ERROR\_INVALID\_STATE) if the matching **ClusPrepDisk.OwnedState** is not equal to OwnedByThisServer.

For those methods listed previously that take a *CPREP\_DISKID* as an input parameter and require **ClusPrepDisk.OnlineState** to be equal to Online, the server MUST fail with error 0x8007139F (ERROR\_INVALID\_STATE) if the matching **ClusPrepDisk.OnlineState** is not equal to Online.

For those methods that take a *ulPartition* as the partition number, the server MUST use an implementation-specific mechanism to map the partition identified by *ulPartition* to a volume. If *ulPartition* cannot be mapped to a volume, the server MUST return ERROR\_FILE\_NOT\_FOUND.

[MS-CSVP] — v20140502 Failover Cluster: Setup and Validation Protocol (ClusPrep)

Copyright © 2014 Microsoft Corporation.

Release: Thursday, May 15, 2014

86 / 166

For those methods that access a volume through a file system, the server MUST use an implementation-specific mechanism to verify that the volume contains a file system. If the volume does not contain a file system, the server MUST return ERROR\_UNRECOGNIZED\_VOLUME.

All methods MUST NOT throw exceptions.

This **DCOM** interface inherits the **IUnknown** interface. Method opnum field values start with 3; opnum values 0 through 2 represent the **IUnknown::QueryInterface**, **IUnknown::AddRef**, and **IUnknown::Release** methods, respectively, as specified in <u>[MS-DCOM]</u> section 3.1.1.5.8.

Method	Description
CprepDiskGetUniqueIds3	Retrieves SCSI page $80h$ and $83h$ data for a given disk. Opnum: 3
CprepCheckNetFtBindings3	Verifies that an implementation-specific file and print sharing mechanism is enabled. Opnum: 4
CprepCsvTestSetup3	A test setup method called before other methods. Changes the server <b>ClusterFileShareTestSetupState</b> to <b>ClusterFileShareTestSetup</b> . Opnum: 5
CprepIsNodeClustered3	Returns values indicating whether the server is part of a cluster. Opnum: 6
CprepCreateNewSmbShares3	A server returns a list of shares available via an implementation- specific mechanism Opnum: 7
CprepConnectToNewSmbShares3	A target server attempts to connect to a list of shares via an implementation-specific mechanism. Opnum: 8
CprepDiskGetProps3	Gets the properties about a given <b>ClusPrepDisk</b> . Opnum: 9
<u>CprepDiskIsReadOnly3</u>	Returns the state of the LUN underlying the disk, if the disk is backed by a LUN. Opnum: 10

Methods in RPC Opnum Order

# 3.4.4.1 CprepDiskGetUniqueIds3 (Opnum 3)

The CprepDiskGetUniqueIds3 method returns device ID data about the ClusPrepDisk.

```
HRESULT CprepDiskGetUniqueIds3(
  [in] CPREP_DISKID DiskId,
  [out, size_is(,*pcbDihSize)] BYTE** ppbDeviceIdHeader,
  [out] ULONG* pcbDihSize,
  [out, size_is(,* pcbDdSize)] BYTE** ppDeviceDescriptor,
  [out] ULONG* pcbDdSize
```

[MS-CSVP] — v20140502 Failover Cluster: Setup and Validation Protocol (ClusPrep)

Copyright © 2014 Microsoft Corporation.

**DiskId:** The identifier representing the **ClusPrepDisk** for which to retrieve the device ID data.

- **ppbDeviceIdHeader:** On successful return, the address of a pointer to a \**pcbDihSize*-sized block of **BYTES**. The server allocates and initializes the returned buffer. Callers MUST free this memory when they are finished with it. On unsuccessful return, the client MUST ignore this value.
- **pcbDihSize:** On successful return, the number of **BYTEs** returned in *ppbDeviceIdHeader*. On unsuccessful return, the client MUST ignore this value.
- **ppDeviceDescriptor:** On successful return, the address of a pointer to a \**pcbDdSize*-sized block of **BYTEs**. The server allocates and initializes the returned buffer. Callers MUST free this memory when they are finished with it. On unsuccessful return, the client MUST ignore this value.
- **pcbDdSize:** On successful return, the number of **BYTEs** returned in *ppDeviceDescriptor*. On unsuccessful return, the client MUST ignore this value.
- **Return Values:** A signed 32-bit value that indicates return status. If the method returns a negative value, it has failed. Zero or positive values indicate success, with the lower 16 bits in positive nonzero values containing warnings or flags defined in the method implementation. For more information about Win32 error codes and <u>HRESULT</u> values, see [MS-ERREF] sections 2.2 and 2.1.

Return value/code	Description
0x00000000 S_OK	The call was successful.
0x80070057 E_INVALIDARG	One or more arguments are invalid.
0x80070032 ERROR_NOT_SUPPORTED	The disk does not support device ID data.

For any other condition, this method MUST return a value that is not one of the values listed in the preceding table. The client MUST behave in one consistent, identical manner for all values that are not listed in the preceding table.

Exceptions Thrown: No exceptions are thrown beyond those thrown by the underlying RPC protocol [MS-RPCE].

The opnum field value for this method is 3.

When processing this call, the server MUST do the following:

- Obtain the ClusPrepDisk identified by the DiskId parameter as described in section <u>3.2.4</u>.
- Retrieve the page 83h SCSI data described in <u>[SPC-3]</u> section 7.6.3.1 in an implementationspecific way for the given disk.
- If the retrieved 83h SCSI data does not contain at least one identifier of the types SCSI name string, EUI-64 based, or NAA as described in [SPC-3] section 7.6.3.1, with device-specific association, return ERROR\_NOT\_SUPPORTED.

[MS-CSVP] — v20140502 Failover Cluster: Setup and Validation Protocol (ClusPrep)

- Allocate a block of **BYTE**s large enough to store the SCSI page 83h data formatted as a <u>STORAGE DEVICE ID DESCRIPTOR</u> structure.
- Copy the data formatted as a <u>STORAGE DEVICE ID DESCRIPTOR</u> structure into the *ppbDeviceIdHeader* buffer.
- Initialize \**pcbDihSize* to the number of **BYTE**s being returned.

When processing this call, the server MAY do the following:

- Retrieve the SCSI page 80h Unit Serial Number, as described in [SPC-3], in an implementation-specific way for the given disk.
- If the retrieved 80h Unit Serial Number is available, allocate a block of BYTEs large enough to store the SCSI page 80h Unit Serial Number, formatted as a STORAGE\_DEVICE\_DESCRIPTOR structure.
- Copy the data formatted as a STORAGE\_DEVICE\_DESCRIPTOR structure into the ppDeviceDescriptor buffer.
- Initialize \**pcbDdSize* to the number of **BYTE**s being returned.

If no **SCSI page 80h Unit Serial Number** is available, the server MUST initialize \**pcbDdSize* to zero, and \**ppDeviceDescriptor* to **NULL**.

The server returns the following data to the client:

- A STORAGE\_DEVICE\_ID\_DESCRIPTOR with SCSI page 80h serial number for the disk.
- A **STORAGE\_DEVICE\_DESCRIPTOR** with SCSI page 80h serial number for the disk.

The client is responsible for freeing the returned memory allocation.

#### 3.4.4.2 CprepCheckNetFtBindings3 (Opnum 4)

The **CprepCheckNetFtBindings3** method verifies that an implementation-specific mechanism is available for use as a network file sharing protocol.

```
HRESULT CprepCheckNetFtBindings3(
    void
):
```

**Return Values:** A signed 32-bit value that indicates return status. If the method returns a negative value, it has failed. Zero or positive values indicate success, with the lower 16 bits in positive nonzero values containing warnings or flags defined in the method implementation. For more information about Win32 error codes and <u>HRESULT</u> values, see [MS-ERREF] sections 2.2 and 2.1.

Return value/code	Description
0x00000000 S_OK	The call was successful.

For any other condition, this method MUST return a value that is not one of the values listed in the preceding table. The client MUST behave in one consistent, identical manner for all values that are not listed in the preceding table.

[MS-CSVP] — v20140502 Failover Cluster: Setup and Validation Protocol (ClusPrep)

Copyright © 2014 Microsoft Corporation.

Exceptions Thrown: No exceptions are thrown beyond those thrown by the underlying RPC protocol [MS-RPCE].

The opnum field value for this method is 4.

When processing this call, the server MUST do the following:

 Verify that an implementation-specific mechanism that allows shared access to files on networked servers is available.

## 3.4.4.3 CprepCsvTestSetup3 (Opnum 5)

#### ClusterFileShareTestSetupState transitions to ClusterFileShareTestSetup.

The **CprepCsvTestSetup3** method can be used to set up in advance any constructs necessary to support calls to **IClusterStorage3::CprepCreateNewSmbShares3** or **IClusterStorage3::CprepConnectToNewSmbShares3**.

```
HRESULT CprepCsvTestSetup3(
  [in] GUID TestShareGuid,
  [in, string] LPWSTR Reserved
);
```

- **TestShareGuid:** The client generates a GUID and passes it to all nodes. The GUID may be used to form a unique share name and create the **ClusPrepShareList**.
- **Reserved:** A string generated on the client and passed to the server. The string MAY be used to supply a user password.
- **Return Values:** A signed 32-bit value that indicates return status. If the method returns a negative value, it has failed. Zero or positive values indicate success, with the lower 16 bits in positive nonzero values containing warnings or flags defined in the method implementation. For more information about Win32 error codes and <u>HRESULT</u> values, see [MS-ERREF] sections 2.2 and 2.1.

Return value/code	Description
0x0000000 S_OK	The call was successful.

For any other condition, this method MUST return a value that is not one of the values listed in the preceding table. The client MUST behave in one consistent, identical manner for all values that are not listed in the preceding table.

Exceptions Thrown: No exceptions are thrown beyond those thrown by the underlying RPC protocol [MS-RPCE].

The opnum field value for this method is 5.

When processing this call, the server MUST do the following:

Set up any constructs necessary to support proper processing of calls to
 IClusterStorage3::CprepCreateNewSmbShares3. Note that any constructs created in this
 call SHOULD be cleaned up during the final release on the IClusterStorage3 interface.

[MS-CSVP] — v20140502 Failover Cluster: Setup and Validation Protocol (ClusPrep)

Copyright © 2014 Microsoft Corporation.

- Create a set of **ClusPrepShares** and place them in a **ClusPrepShareList** that represents shares accessible via an implementation-specific mechanism from other servers.
- Change the state of ClusterFileShareTestSetupState to ClusterFileShareTestSetup.

## 3.4.4.4 CprepIsNodeClustered3 (Opnum 6)

The **CprepIsNodeClustered3** method determines whether the server is a node within a cluster.

```
HRESULT CprepIsNodeClustered3(
   [out] BOOLEAN* pbIsClusterNode
);
```

- **pbIsClusterNode:** The address of a pointer to a BOOLEAN value. Returns TRUE if the server is a node within a cluster.
- **Return Values:** A signed 32-bit value that indicates return status. If the method returns a negative value, it has failed. Zero or positive values indicate success, with the lower 16 bits in positive nonzero values containing warnings or flags defined in the method implementation. For more information about Win32 error codes and <u>HRESULT</u> values, see [MS-ERREF] sections 2.2 and 2.1.

Return value/code	Description
0x00000000 S_OK	The call was successful.
0x80070057 E_INVALIDARG	One or more arguments are invalid.

For any other condition, this method MUST return a value that is not one of the values listed in the preceding table. The client MUST behave in one consistent, identical manner for all values that are not listed in the preceding table.

Exceptions Thrown: No exceptions are thrown beyond those thrown by the underlying RPC protocol [MS-RPCE].

The opnum field value for this method is 6.

When processing this call, the server MUST do the following:

 Determine whether the server is a node within a cluster. Initialize \*pbIsClusterNode to TRUE if this is the case; otherwise initialize \*pbIsClusterNode to FALSE.

# 3.4.4.5 CprepCreateNewSmbShares3 (Opnum 7)

The **CprepCreateNewSmbShares3** method retrieves the list of IP addresses, with \\ prepended. This method can be used to access a share via an implementation-specific mechanism.

The output strings have the form

\\<IPv4 address>

or

[MS-CSVP] — v20140502 Failover Cluster: Setup and Validation Protocol (ClusPrep)

Copyright © 2014 Microsoft Corporation.

Release: Thursday, May 15, 2014

91 / 166

```
    \\[<IPv6 address>].
```

```
HRESULT CprepCreateNewSmbShares3(
  [out, size_is(,*pdwNumberOfPaths)]
   LPWSTR** ppwszSharePaths,
  [out] DWORD* pdwNumberOfPaths
);
```

**ppwszSharePaths:** On successful return, specifies the address of a pointer to a \**pdwNumberOfPaths*-sized block of <u>LPWSTR</u>s. The server allocates and initializes the returned buffer. Callers MUST free this memory when they are finished with it.

pdwNumberOfPaths: The number of file share path names returned in *ppwszSharePaths*.

**Return Values:** A signed 32-bit value that indicates return status. If the method returns a negative value, it has failed. Zero or positive values indicate success, with the lower 16 bits in positive nonzero values containing warnings or flags defined in the method implementation. For more information about *Win32* error codes and <u>HRESULT</u> values, see [MS-ERREF] sections 2.2 and 2.1.

Return value/code	Description
0x00000000 S_OK	The call was successful.
0x80070057 E_INVALIDARG	One or more arguments are invalid.

For any other condition, this method MUST return a value that is not one of the values listed in the preceding table. The client MUST behave in one consistent, identical manner for all values that are not listed in the preceding table.

Exceptions Thrown: No exceptions are thrown beyond those thrown by the underlying RPC protocol [MS-RPCE].

The opnum field value for this method is 7.

When processing this call, the server MUST do the following:

- Construct or retrieve one or more IP addresses that are prepended with \\, for the server, that allow access to shares on that server represented by ClusPrepShares in the ClusPrepShareList, via an implementation-specific mechanism.
- Allocate a buffer, and copy the list of IP address strings to the buffer. Each IP address string MUST have at least one NULL terminator character appended to the file share path name string.
- Initialize *pdwNumberOfPaths* to the number of **<u>BYTE</u>**s being returned.

The client is responsible for freeing the returned memory allocation.

## 3.4.4.6 CprepConnectToNewSmbShares3 (Opnum 8)

The **CprepConnectToNewSmbShares3** method attempts to connect to shares represented by **ClusPrepShares** in the **ClusprepShareList** at the given list of IP address strings.

[MS-CSVP] — v20140502 Failover Cluster: Setup and Validation Protocol (ClusPrep)

Copyright © 2014 Microsoft Corporation.

```
HRESULT CprepConnectToNewSmbShares3(
   [in, size_is(dwNumberOfPaths,)]
   LPWSTR* ppwszSharePaths,
   [in] DWORD dwNumberOfPaths
);
```

ppwszSharePaths: Specifies the address of a *dwNumberOfPaths*-sized block of LPWSTRs.

**Return Values:** A signed 32-bit value that indicates return status. If the method returns a negative value, it has failed. Zero or positive values indicate success, with the lower 16 bits in positive nonzero values containing warnings or flags defined in the method implementation. For more information about Win32 error codes and HRESULT values, see [MS-ERREF] sections 2.2 and 2.1.

Return value/code	Description
0x00000000 S_OK	The call was successful. The connection used at least one of the file shares specified in <i>ppwszSharePaths</i> .
0x80070057 E_INVALIDARG	One or more arguments are invalid.

For any other condition, this method MUST return a value that is not one of the values listed in the preceding table. The client MUST behave in one consistent, identical manner for all values that are not listed in the preceding table.

Exceptions Thrown: No exceptions are thrown beyond those thrown by the underlying RPC protocol [MS-RPCE].

The opnum field value for this method is 8.

When processing this call, the server MUST do the following:

 Via an implementation-specific mechanism, connect to the shares represented by ClusPrepShares in the ClusprepShareList, using one or more of the IP addresses passed.

#### 3.4.4.7 CprepDiskGetProps3 (Opnum 9)

The **CprepDiskGetProps3** method retrieves information about the configuration and status of a given disk.

```
HRESULT CprepDiskGetProps3(
  [in] CPREP_DISKID DiskId,
  [out] DISK_PROPS_EX* pDiskProps
);
```

DiskId: The identifier of the ClusPrepDisk for which to get the disk properties.

pDiskProps: The properties of the selected ClusPrepDisk.

**Return Values:** A signed 32-bit value that indicates return status. If the method returns a negative value, it has failed. Zero or positive values indicate success, with the lower 16 bits in positive nonzero values containing warnings or flags defined in the method implementation.

[MS-CSVP] — v20140502 Failover Cluster: Setup and Validation Protocol (ClusPrep)

Copyright © 2014 Microsoft Corporation.

For more information about Win32 error codes and <u>**HRESULT**</u> values, see [<u>MS-ERREF</u>] sections <u>2.2</u> and <u>2.1</u>.

Return value/code	Description
0x00000000 S_OK	The call was successful.
0x80070002 ERROR_FILE_NOT_FOUND	The disk was not found.

For any other condition, this method MUST return a value that is not one of the values listed in the preceding table. The client MUST behave in one consistent, identical manner for all values that are not listed in the preceding table.

Exceptions Thrown: No exceptions are thrown beyond those thrown by the underlying RPC protocol [MS-RPCE].

The opnum field value for this method is 9.

When processing this call, the server MUST do the following:

- Obtain the ClusPrepDisk identified by the DiskId parameter as described in section <u>3.2.4</u>.
- Gather the information about the given disk.
- Populate a valid <u>DISK PROPS\_EX</u> structure with the information.

The server returns the following information to the client:

• The properties of the selected disk.

#### 3.4.4.8 CprepDiskIsReadOnly3 (Opnum 10)

The **CprepDiskIsReadOnly3** method returns a Boolean value indicating whether the LUN underlying the operating system disk is writable.

```
HRESULT CprepDiskIsReadOnly3(
   [in] CPREP_DISKID DiskId,
   [out] BOOLEAN* pbReadOnly
);
```

**DiskId:** The identifier of the <u>ClusPrepDisk</u> for which to return the disk writable status.

- **pbReadOnly:** Returns a nonzero value if the LUN underlying the operating system disk identified by ClusPrepDisk is not writable.
- **Return Values:** A signed 32-bit value that indicates return status. If the method returns a negative value, it has failed. Zero or positive values indicate success, with the lower 16 bits in positive nonzero values containing warnings or flags defined in the method implementation. For more information about **Win32** error codes and <u>HRESULT</u> values, see [MS-ERREF] sections 2.2 and 2.1.

[MS-CSVP] — v20140502 Failover Cluster: Setup and Validation Protocol (ClusPrep)

Copyright © 2014 Microsoft Corporation.

Return value/code	Description
0x00000000 S_OK	The call was successful.
0x80070002 ERROR_FILE_NOT_FOUND	The disk was not found.
0x80070548 ERROR_INVALID_SERVER_STATE	The server's <b>Prepare State</b> is not Online.

For any other condition, this method MUST return a value that is not one of the values listed in the preceding table. The client MUST behave in one consistent, identical manner for all values that are not listed in the preceding table.

Exceptions Thrown: No exceptions are thrown beyond those thrown by the underlying RPC protocol [MS-RPCE].

The opnum field value for this method is 10.

When processing this call, the server MUST do the following:

- Obtain the ClusPrepDisk identified by the DiskId parameter, as described in section <u>3.2.4</u>.
- Determine whether the LUN underlying the operating system disk is writable.
- Return a Boolean value indicating whether or not the LUN underlying the operating system disk is writable. If the operating system disk is not backed by a LUN, this method will return FALSE in pbReadOnly.

The server returns the following information to the client:

• A Boolean value set to TRUE if the disk is not writable.

## 3.4.4.9 CprepDiskPRRegister3 (Opnum 11)

The **CprepDiskPRRegister3** method performs a SCSI PERSISTENT RESERVE OUT command with a REGISTER or REGISTER\_IGNORE\_EXISTING action.

```
HRESULT CprepDiskPRRegister3(
  [in] CPREP_DISKID DiskId,
  [in] ULONGULONG OldPrKey,
  [in] ULONGULONG NewPrKey
);
```

**DiskId:** The identifier of the <u>ClusPrepDisk</u> representing the disk.

- **OldPrKey:** The key used in the **Reservation Key** field of the SCSI PERSISTENT RESERVE OUT command. If the value of *OldPrKey* is zero, the REGISTER\_IGNORE\_EXISTING action is used. Otherwise, the REGISTER action is used.
- **NewPrKey:** The key used in the **Service Action Reservation Key** field of the SCSI PERSISTENT RESERVE OUT command.
- **Return Values:** A signed 32-bit value that indicates return status. If the method returns a negative value, it has failed. Non-negative values indicate success, with the lower 16 bits of

[MS-CSVP] — v20140502 Failover Cluster: Setup and Validation Protocol (ClusPrep)

Copyright © 2014 Microsoft Corporation.

the value containing warnings or flags defined in the method implementation. For more information about **Win32** error codes and <u>HRESULT</u> values, see [MS-ERREF] sections 2.2 and 2.1.

Return value/code	Description
0x00000000 S_OK	The call was successful.
0x80070002 ERROR_FILE_NOT_FOUND	The disk was not found.
0x00000057 ERROR_INVALID_PARAMETER	An internal error occurred.
0x80070548 ERROR_INVALID_SERVER_STATE	The server's <b>Prepare State</b> is not Online.
0x8007139F ERROR_INVALID_STATE	The value of <b>ClusPrepDisk.AttachedState</b> is not Attached.

For any other condition, this method MUST return a value that is not one of the values listed in the preceding table. The client MUST behave in one consistent, identical manner for all values that are not listed in the preceding table.

Exceptions Thrown: No exceptions are thrown beyond those thrown by the underlying RPC protocol (see <u>[MS-RPCE]</u>).

The opnum field value for this method is 11.

When processing this call, the server MUST do the following:

- Obtain the ClusPrepDisk identified by the DiskId parameter, as described in section <u>3.2.4</u>.
- Issue a PERSISTENT RESERVE OUT command with a REGISTER or REGISTER\_IGNORE\_EXISTING action as specified in [SPC-3] section 6.12.

#### 3.4.4.10 CprepDiskFindKey3 (Opnum 12)

The **CprepDiskFindKey3** method queries the SCSI Persistent Reserve registration table for the disk and determines if the specified key is listed in the table.

The user supplies a key and this method returns a BOOLEAN indicating whether the key is found in the registration table.

```
HRESULT CprepDiskFindKey3(
   [in] CPREP_DISKID DiskId,
   [in] ULONGULONG Key,
   [out] BOOLEAN* pbFound
);
```

**DiskId:** The identifier of the <u>ClusPrepDisk</u> representing the disk.

**Key:** The registration key to search for in the SCSI Persistent Reserve registration table for the LUN underlying the operating system disk identified by the *DiskId* parameter. A value of zero

[MS-CSVP] — v20140502 Failover Cluster: Setup and Validation Protocol (ClusPrep)

Copyright © 2014 Microsoft Corporation.

for this parameter indicates that the caller is querying to discover whether any keys are registered.

- **pbFound:** Returns a nonzero value if the registration key is found in the SCSI Persistent Reserve registration table for the LUN underlying the operating system disk identified by the *DiskId* parameter.
- **Return Values:** A signed 32-bit value that indicates return status. If the method returns a negative value, it has failed. Non-negative values indicate success, with the lower 16 bits of the value containing warnings or flags defined in the method implementation. For more information about **Win32** error codes and <u>HRESULT</u> values, see [MS-ERREF] sections 2.2 and 2.1.

Return value/code	Description
0x00000000 S_OK	The call was successful.
0x80070002 ERROR_FILE_NOT_FOUND	The disk was not found.
0x00000057 ERROR_INVALID_PARAMETER	An internal error occurred.
0x80070548 ERROR_INVALID_SERVER_STATE	The server's <b>Prepare State</b> is not Online.
0x8007139F ERROR_INVALID_STATE	The value of <b>ClusPrepDisk.AttachedState</b> is not Attached.

For any other condition, this method MUST return a value that is not one of the values listed in the preceding table. The client MUST behave in one consistent, identical manner for all values that are not listed in the preceding table.

Exceptions Thrown: No exceptions are thrown beyond those thrown by the underlying RPC protocol (see [MS-RPCE]).

The opnum field value for this method is 12.

When processing this call, the server MUST do the following:

- Obtain the ClusPrepDisk identified by the DiskId parameter, as described in section <u>3.2.4</u>.
- If the *Key* parameter is not zero, search for that key in the SCSI Persistent Reserve registration table for the LUN underlying the operating system disk identified by the *DiskId* parameter , as specified in [SPC-3] section 6.12, and return True in the *pbFound* parameter if the key is found.
- If the *Key* parameter is zero, return True in the *pbFound* parameter if at least one key is present in the SCSI Persistent Reserve registration table for the LUN underlying the operating system disk identified by the *DiskId* parameter.

## 3.4.4.11 CprepDiskPRPreempt3 (Opnum 13)

The **CprepDiskPRPreempt3** method performs a SCSI PERSISTENT RESERVE OUT command with a PREEMPT action.

[MS-CSVP] — v20140502 Failover Cluster: Setup and Validation Protocol (ClusPrep)

Copyright © 2014 Microsoft Corporation.

```
HRESULT CprepDiskPRPreempt3(
[in] CPREP_DISKID DiskId,
[in] ULONGULONG OwnerKey,
[in] ULONGULONG NewKey
```

);

**DiskId:** The identifier of the <u>ClusPrepDisk</u> representing the disk.

**OwnerKey:** The key used in the **Service Action Reservation Key** field of the SCSI PERSISTENT RESERVE OUT command.

- **NewKey:** The key used in the **Reservation Key** field of the SCSI PERSISTENT RESERVE OUT command.
- **Return Values:** A signed 32-bit value that indicates return status. If the method returns a negative value, it has failed. Non-negative values indicate success, with the lower 16 bits of the value containing warnings or flags defined in the method implementation. For more information about **Win32** error codes and <u>HRESULT</u> values, see [MS-ERREF] sections 2.2 and 2.1.

Return value/code	Description
0x00000000 S_OK	The call was successful.
0x80070002 ERROR_FILE_NOT_FOUND	The disk was not found.
0x00000057 ERROR_INVALID_PARAMETER	An internal error occurred.
0x80070548 ERROR_INVALID_SERVER_STATE	The server's <b>Prepare State</b> is not Online.
0x8007139F ERROR_INVALID_STATE	The value of <b>ClusPrepDisk.AttachedState</b> is not Attached.

For any other condition, this method MUST return a value that is not one of the values listed in the preceding table. The client MUST behave in one consistent, identical manner for all values that are not listed in the preceding table.

Exceptions Thrown: No exceptions are thrown beyond those thrown by the underlying RPC protocol (see <u>[MS-RPCE]</u>).

The opnum field value for this method is 13.

When processing this call, the server MUST do the following:

- Obtain the ClusPrepDisk identified by the DiskId parameter, as described in section 3.2.4.
- Issue a PERSISTENT RESERVE OUT command with a PREEMPT action as specified in [SPC-3] section 6.12.

# 3.4.4.12 CprepDiskPRReserve3 (Opnum 14)

The **CprepDiskPRReserve3** method performs a SCSI PERSISTENT RESERVE OUT command with a RESERVE action.

```
HRESULT CprepDiskPRReserve3(
   [in] CPREP_DISKID DiskId,
   [in] ULONGULONG Key
);
```

**DiskId:** The identifier of the <u>ClusPrepDisk</u> representing the disk.

- **Key:** The key used in the **Reservation Key** field of the SCSI PERSISTENT RESERVE OUT command.
- **Return Values:** A signed 32-bit value that indicates return status. If the method returns a negative value, it has failed. Non-negative values indicate success, with the lower 16 bits of the value containing warnings or flags defined in the method implementation. For more information about **Win32** error codes and <u>HRESULT</u> values, see [MS-ERREF] sections 2.2 and 2.1.

Return value/code	Description
0x00000000 S_OK	The call was successful.
0x80070002 ERROR_FILE_NOT_FOUND	The disk was not found.
0x00000057 ERROR_INVALID_PARAMETER	An internal error occurred.
0x80070548 ERROR_INVALID_SERVER_STATE	The server's <b>Prepare State</b> is not Online.
0x8007139F ERROR_INVALID_STATE	The value of <b>ClusPrepDisk.AttachedState</b> is not Attached.

For any other condition, this method MUST return a value that is not one of the values listed in the preceding table. The client MUST behave in one consistent, identical manner for all values that are not listed in the preceding table.

Exceptions Thrown: No exceptions are thrown beyond those thrown by the underlying RPC protocol (see [MS-RPCE]).

The opnum field value for this method is 14.

When processing this call, the server MUST do the following:

- Obtain the ClusPrepDisk identified by the DiskId parameter, as described in section <u>3.2.4</u>.
- Issue a PERSISTENT RESERVE OUT command with a RESERVE action as specified in [SPC-3] section 6.12.

# 3.4.4.13 CprepDiskIsPRPresent3 (Opnum 15)

The **CprepDiskIsPRPresent3** method queries the SCSI Persistent Reserve reservation table for the disk and determines if the specified key is listed in the table.

```
HRESULT CprepDiskIsPRPresent3(
   [in] CPREP_DISKID DiskId,
   [in] ULONGULONG Key
);
```

**DiskId:** The identifier of the <u>ClusPrepDisk</u> representing the disk.

- **Key:** The reservation key to search for in the SCSI Persistent Reserve reservation table for the LUN underlying the operating system disk identified by the *DiskId* parameter.
- **Return Values:** A signed 32-bit value that indicates return status. If the method returns a negative value, it has failed. Non-negative values indicate success, with the lower 16 bits of the value containing warnings or flags defined in the method implementation. For more information about **Win32** error codes and <u>HRESULT</u> values, see [MS-ERREF] sections 2.2 and 2.1.

Return value/code	Description
0x00000000 S_OK	The call was successful.
0x80070490 ERROR_NOT_FOUND	The key was not found in the reservation table.
0x80070002 ERROR_FILE_NOT_FOUND	The disk was not found.
0x00000057 ERROR_INVALID_PARAMETER	An internal error occurred.
0x80070548 ERROR_INVALID_SERVER_STATE	The server's <b>Prepare State</b> is not Online.
0x8007139F ERROR_INVALID_STATE	The value of <b>ClusPrepDisk.AttachedState</b> is not Attached.

For any other condition, this method MUST return a value that is not one of the values listed in the preceding table. The client MUST behave in one consistent, identical manner for all values that are not listed in the preceding table.

Exceptions Thrown: No exceptions are thrown beyond those thrown by the underlying RPC protocol (see [MS-RPCE]).

The opnum field value for this method is 15.

When processing this call, the server MUST do the following:

- Obtain the ClusPrepDisk identified by the DiskId parameter, as described in section <u>3.2.4</u>.
- Search the SCSI Persistent Reserve reservation table as specified in [SPC-3] section 6.12.

# 3.4.4.14 CprepDiskPRRelease3 (Opnum 16)

The **CprepDiskPRRelease3** method performs a SCSI PERSISTENT RESERVE OUT command with a RELEASE action.

```
HRESULT CprepDiskPRRelease3(
   [in] CPREP_DISKID DiskId,
   [in] ULONGULONG Key
);
```

**DiskId:** The identifier of the <u>ClusPrepDisk</u> representing the disk.

- **Key:** The key used in the **Reservation Key** field of the SCSI PERSISTENT RESERVE OUT command.
- **Return Values:** A signed 32-bit value that indicates return status. If the method returns a negative value, it has failed. Non-negative values indicate success, with the lower 16 bits of the value containing warnings or flags defined in the method implementation. For more information about **Win32** error codes and <u>HRESULT</u> values, see [MS-ERREF] sections 2.2 and 2.1.

Return value/code	Description
0x00000000 S_OK	The call was successful.
0x80070002 ERROR_FILE_NOT_FOUND	The disk was not found.
0x00000057 ERROR_INVALID_PARAMETER	An internal error occurred.
0x80070548 ERROR_INVALID_SERVER_STATE	The server's <b>Prepare State</b> is not Online.
0x8007139F ERROR_INVALID_STATE	The value of <b>ClusPrepDisk.AttachedState</b> is not Attached.

For any other condition, this method MUST return a value that is not one of the values listed in the preceding table. The client MUST behave in one consistent, identical manner for all values that are not listed in the preceding table.

Exceptions Thrown: No exceptions are thrown beyond those thrown by the underlying RPC protocol (see [MS-RPCE]).

The opnum field value for this method is 16.

When processing this call, the server MUST do the following:

- Obtain the ClusPrepDisk identified by the DiskId parameter, as described in section <u>3.2.4</u>.
- Issue a PERSISTENT RESERVE OUT command with a RELEASE action as specified in [SPC-3] section 6.12.

Copyright © 2014 Microsoft Corporation.

# 3.4.4.15 CprepDiskPRClear3 (Opnum 17)

The **CprepDiskPRClear3** method performs a SCSI PERSISTENT RESERVE OUT command with a CLEAR action.

```
HRESULT CprepDiskPRClear3(
   [in] CPREP_DISKID DiskId,
   [in] ULONGULONG Key
);
```

**DiskId:** The identifier of the <u>ClusPrepDisk</u> representing the disk.

- **Key:** The key used in the **Reservation Key** field of the SCSI PERSISTENT RESERVE OUT command.
- **Return Values:** A signed 32-bit value that indicates return status. If the method returns a negative value, it has failed. Non-negative values indicate success, with the lower 16 bits of the value containing warnings or flags defined in the method implementation. For more information about **Win32** error codes and <u>HRESULT</u> values, see [MS-ERREF] sections 2.2 and 2.1.

Return value/code	Description
0x00000000 S_OK	The call was successful.
0x80070002 ERROR_FILE_NOT_FOUND	The disk was not found.
0x00000057 ERROR_INVALID_PARAMETER	An internal error occurred.
0x80070548 ERROR_INVALID_SERVER_STATE	The server's <b>Prepare State</b> is not Online.
0x8007139F ERROR_INVALID_STATE	The value of <b>ClusPrepDisk.AttachedState</b> is not Attached.

For any other condition, this method MUST return a value that is not one of the values listed in the preceding table. The client MUST behave in one consistent, identical manner for all values that are not listed in the preceding table.

Exceptions Thrown: No exceptions are thrown beyond those thrown by the underlying RPC protocol (see [MS-RPCE]).

The opnum field value for this method is 17.

When processing this call, the server MUST do the following:

- Obtain the ClusPrepDisk identified by the DiskId parameter, as described in section <u>3.2.4</u>.
- Issue a PERSISTENT RESERVE OUT command with a CLEAR action as specified in [SPC-3] section 6.12.

Copyright © 2014 Microsoft Corporation.

## 3.4.5 Timer Events

No protocol timer events are required on the client beyond the timers required in the underlying RPC protocol.

## **3.4.6 Other Local Events**

Except as specified in the following subsections, no additional local events are used on the server beyond the events maintained in the underlying RPC protocol.

## 3.5 IClusterStorage3 Client Details

This interface SHOULD<23> be supported.

#### 3.5.1 Abstract Data Model

None.

#### 3.5.2 Timers

No protocol timers are required beyond those used internally by RPC to implement resiliency to network outages, as specified in [MS-RPCE] section 3.2.3.2.1.

## 3.5.3 Initialization

The client application initiates the conversation with the server by performing DCOM activation ([MS-DCOM] section 3.2.4.1.1) of the CLSID ([MS-DCOM] section 2.2.7) specified in section 1.9. After delivering the interface pointer to the DCOM object as a result of the activation, the client application works with the object by making calls on the DCOM interface that it supports. After the conversation with the server completes, the client application performs a release on the interface pointer.

## 3.5.4 Message Processing Events and Sequencing Rules

None.

## **3.5.4.1 Preparing a Server**

Because the server's initial **Prepare State** (section <u>3.2.1</u>) restricts the methods that can be called, the client MUST call <u>CprepPrepareNode</u> before any other methods in the interface. Then, before calling any further methods in the interface, the client MUST call <u>CprepPrepareNodePhase2</u>.

## 3.5.4.2 Attaching CPrepDisks

Because **ClusPrepDisk.AttachedState** (section <u>3.2.1</u>) restricts the methods that can be called for a **ClusPrepDisk**, the client MUST call <u>CprepDiskAttach (section 3.2.4.14)</u> before calling any other method with a <u>CPREP\_DISKID</u> input parameter except for <u>CprepDiskGetProps (section 3.2.4.5)</u>, <u>CprepDiskGetProps3 (section 3.4.4.7)</u>, <u>CprepDiskGetUniqueIds (section 3.2.4.13)</u>, and <u>CprepDiskGetUniqueIds3 (section 3.4.4.1)</u>.

[MS-CSVP] — v20140502 Failover Cluster: Setup and Validation Protocol (ClusPrep)

Copyright © 2014 Microsoft Corporation.

Release: Thursday, May 15, 2014

103 / 166

## 3.5.4.3 Querying Disk Sectors

Prior to calling any method that designates a sector for reading or writing (<u>CprepDiskRawRead</u> and <u>CprepDiskRawWrite</u>), a client SHOULD call <u>CprepDiskGetArbSectors</u> to determine the sector numbers to use.

## 3.5.4.4 Querying Disk Partitions

Prior to any method that references a partition (<u>CprepDiskWriteFileData</u>, <u>CprepDiskVerifyFileData</u>, <u>CprepDiskDeleteFile</u>, <u>CprepDiskDiskPartitionIsNtfs</u>, and <u>CprepDiskGetFSName</u>), a client MUST call <u>CprepDiskOnline</u> to transition the **ClusPrepDisk.OnlineState** to Online. In subsequent methods that reference a partition, the client SHOULD NOT designate a partition number outside the integer range of 1 to the number of partitions returned by **CprepDiskOnline**.

## 3.5.4.5 Accessing a Partition File System

A client SHOULD NOT call methods that access a disk file system (<u>CprepDiskWriteFileData</u>, <u>CprepDiskVerifyFileData</u>, and <u>CprepDiskDeleteFile</u>) unless the client first identifies the partition as an NTFS partition by calling either <u>CprepDiskDiskPartitionIsNtfs</u> or <u>CprepDiskGetFSName</u>.

## 3.5.4.6 SCSI-3 Persistent Reservations

Certain methods in the interface require the server and a disk to fulfill the SCSI-3 protocol [SPC-3], particularly with respect to persistent reservations. Therefore, for a successful outcome to these methods, it is necessary that method-ordering requirements of the SCSI-3 protocol [SPC-3] be followed.

For a particular disk, assuming that the server behaves correctly as an initiator and the disk behaves correctly as a target, a client SHOULD adhere to the following sequencing for successful execution of methods:

- 1. <u>CprepDiskPRRegister</u> SHOULD be called before <u>CprepDiskPRUnRegister</u>.
- 2. CprepDiskPRRegister SHOULD be called before CprepDiskPRReserve.
- 3. CprepDiskPRReserve SHOULD be called before CprepDiskPRPreempt.
- <u>CprepDiskPRArbitrate</u> and <u>CprepDiskOffline</u> MUST be called before <u>CprepDiskStopDefense</u>.
- <u>CprepDiskPRClear</u> SHOULD be called before CprepDiskPRRegister when used as part of a persistent reservation sequence as follows:
  - 1. CprepDiskPRClear
  - 2. CprepDiskPRRegister
  - 3. CprepDiskPRReserve
- 6. CprepDiskPRReserve SHOULD be called before CprepDiskPRRelease.
- CprepDiskPRRegister3 SHOULD be called before CprepDiskPRReserve3 and CprepDiskFindKey3.
- CprepDiskPRReserve3 SHOULD be called before <u>CprepDiskIsPRPresent3</u>, <u>CprepDiskPRPreempt3</u>, and <u>CprepDiskPRRelease3</u>.

Copyright © 2014 Microsoft Corporation.

- <u>CprepDiskPRClear3</u> SHOULD be called before CprepDiskPRRegister3 when used as part of a persistent reservation sequence as follows:
  - 1. CprepDiskPRClear3
  - 2. CprepDiskPRRegister3
  - 3. CprepDiskPRReserve3
  - 4. CprepDiskPRPreempt3

## 3.5.4.7 Accessing a Share

The **CprepCreateNewSmbShares3** method connects to one or more shares, one for each IP address that can be used to identify the server on the network. Each of the shares MUST allow access by other servers that are being validated. A client will call this method on one server, for example, to get a list of IP address strings. The client will then pass the list of IP address strings to another server in the set of servers that is being validated using the

<u>CprepConnectToNewSmbShares3</u> method. The second server will use the IP address strings to connect via an implementation-specific mechanism to shares on the first server, in order to verify share access between the two servers.

#### IClusterStorage3::CprepCreateNewSmbShares3 SHOULD be called before IClusterStorage3::CprepConnectToNewSmbShares3.

#### 3.5.5 Timer Events

No protocol timer events are required on the client beyond the timers required in the underlying RPC protocol.

## 3.5.6 Other Local Events

A client's invocation of each method is typically the result of local application activity. The local application on the client computer specifies values for all input parameters. No other higher-layer triggered events are processed. The values specified for input parameters are described in section 2.

No additional local events are used on the client beyond the events maintained in the underlying RPC protocol.

## 3.6 IClusterNetwork2 Server Details

#### 3.6.1 Abstract Data Model

This section describes a conceptual model of possible data organization that an implementation maintains to participate in this protocol. The described organization is provided to facilitate the explanation of how the protocol behaves. This document does not mandate that implementations adhere to this model as long as their external behavior is consistent with that described in this document.

**Firewall State:** The set of **firewall rules** currently configured and enabled on the server. A firewall rule can be associated with a group of firewall rules that is identifiable by name. There can be multiple groups of firewall rules configured in the Firewall State of a server. A firewall rule is also associated with a network adapter such that for each network adapter on the server, it can be determined which firewall rules and/or groups of firewall rules are associated with that adapter. The data type of a firewall rule and the initialization of a firewall rule are

[MS-CSVP] — v20140502 Failover Cluster: Setup and Validation Protocol (ClusPrep)

Copyright © 2014 Microsoft Corporation.

105 / 166

implementation-specific. A server typically defines and initializes a firewall rule as specified for **FW\_RULE** in [MS-FASP].

- **Network Adapter Configuration:** Information about the set of network adapters on the server and their associated settings and configuration. In this protocol, the **Network Adapter Configuration** is defined as the data type <u>ADAPTERLIST2 (section 2.2.16)<24></u>. The initialization and manipulation of **Network Adapter Configuration** is implementationspecific.
- **Initialization State:** Indicates whether the server has been initialized and can fulfill methods in the interface. The value can be set to either True or False and is initially set to False.
- **Route:** A **Route**<25> represents a potential communication path from the server to a different network host. How the communication is manifested in actual network traffic is implementation-specific. A **Route** contains of the following data elements:
  - **LocalVirtualIP:** Corresponds to the **localVirtualIP** field of an **ADD\_ROUTES\_REQUEST** structure as specified in section 2.2.19.
  - **RemoteVirtualIP:** Corresponds to the **remoteVirtualIP** field of a <u>NODE ROUTE INFO</u> (section 2.2.18) structure as specified in section 2.2.18.
  - LocalUnicastIP: Corresponds to a single element of the localUnicastIPs field of a NODE\_ROUTE\_INFO structure.
  - **RemoteUnicastIP:** Corresponds to a single element of the **remoteUnicastIPs** field of a **NODE\_ROUTE\_INFO** structure.
  - **LossAndState:** A **ROUTE\_LOSS\_AND\_STATE** data structure, as specified in section 2.2.21.
  - **Index:** Corresponds to a single element of the **indices** field of a **NODE\_ROUTE\_INFO** structure.
- Route Collection: A collection of Routes. The initial contents of Route Collection is empty.
- **Route Monitoring State:** Indicates whether the server is monitoring Route elements in Route Collection.

## 3.6.2 Timers

No protocol timers are required except those listed in the following subsections and those used internally by RPC to implement resiliency to network outages, as specified in [MS-RPCE] section 3.2.3.2.1.

#### 3.6.2.1 Round-Trip Message Timer

This timer controls the amount of time the server waits for completion of round-trip communication, as specified in section 3.6.4.2.

## 3.6.3 Initialization

The Failover Cluster Setup and Validation IClusterNetwork2 Remote Protocol server MUST be initialized by registering the RPC interface and listening on the RPC well-known endpoint, as specified in section 2.1. The server MUST then wait for Failover Cluster Setup and Validation IClusterNetwork2 Remote Protocol clients to establish connections.

[MS-CSVP] — v20140502 Failover Cluster: Setup and Validation Protocol (ClusPrep)

Copyright © 2014 Microsoft Corporation.

Release: Thursday, May 15, 2014

106 / 166

## 3.6.4 Message Processing Events and Sequencing Rules

This protocol MUST indicate to the RPC runtime that it is to perform a strict NDR/NDR64 data consistency check at target level 6.0, as specified in [MS-RPCE] section 3.

This protocol MUST indicate to the RPC runtime that it is to reject a NULL unique or full pointer with nonzero conformant value, as specified in [MS-RPCE] section 3.

The **InitializeNode (Opnum 4)** method SHOULD be called before other methods described in section <u>3.6.4</u>.

All methods MUST NOT throw exceptions.

This DCOM **interface** inherits the **IUnknown** interface. Method opnum field values start with 3; opnum values 0 through 2 represent the **IUnknown::QueryInterface**, **IUnknown::AddRef**, and **IUnknown::Release** methods, respectively, as specified in [MS-DCOM] section 3.1.1.5.8.

Methods in RPC Opnum Order

Method	Description
<u>SendRTMessage</u>	Sends a message from the server to another server, to which the other server responds. Opnum: 3
<u>InitializeNode</u>	Performs server setup required to successfully implement the other methods. Opnum: 4
<u>GetIpConfigSerialized</u>	Returns information about the network interfaces attached to the system. Opnum: 5
<u>CleanupNode</u>	Restores the server to its pre-InitializeNode state. Opnum: 6
<b>QueryFirewallConfiguration</b>	Determines whether the server's firewall configuration is set appropriately for cluster operation. Opnum: 7
ProcessAddRoutes	Adds routes for monitoring. Opnum: 8
<u>GetAddRoutesStatus</u>	Retrieves data for routes being monitored and stops monitoring. Opnum: 9
Reserved	Reserved. Opnum: 10
CancelAddRoutesRequest	Cancels monitoring of routes without retrieving data. Opnum: 11

[MS-CSVP] — v20140502 Failover Cluster: Setup and Validation Protocol (ClusPrep)

Copyright © 2014 Microsoft Corporation.

# 3.6.4.1 InitializeNode (Opnum 4)

The **InitializeNode** method prepares the server in an implementation-specific way to execute the other methods in the interface. It also informs the client about what port will be used and version information.

HRESULT InitializeNode(			
<pre>[in] unsigned short RequestUDPPort,</pre>			
[out] unsigned short* BoundUDPPort,			
[out] unsigned long* NodeMajorVersion,			
[out] unsigned long* NodeMinorVersion,			
[out] unsigned long* ClusprepVersion			
);			

RequestUDPPort: A value that the client provides that affects the value of BoundUDPPort.

**BoundUDPPort:** This parameter is currently not used by the protocol.

NodeMajorVersion: The server MUST set this to an implementation-specific value. <26>

NodeMinorVersion: The server MUST set this to an implementation-specific value.<27>

**ClusprepVersion:** The server MUST set this to an implementation-specific value.<a></a></a>

**Return Values:** A signed 32-bit value that indicates return status. If the method returns a negative value, it has failed. Zero or positive values indicate success, with the lower 16 bits in positive nonzero values containing warnings or flags defined in the method implementation. For more information about Win32 error codes and <u>HRESULT</u> values, see [MS-ERREF] sections 2.2 and 2.1.

Return value/code	Description
0x00000000 S_OK	The call was successful.

For any other condition, this method MUST return a value that is not one of the values listed in the preceding table. The client MUST behave in one consistent, identical manner for all values that are not listed in the preceding table.

Exceptions Thrown: No exceptions are thrown beyond those thrown by the underlying RPC protocol [MS-RPCE].

The opnum field value for this method is 4.

When processing this call the server MUST do the following:

- Set the server Initialization State to True. The initialized state remains True until either the <u>CleanupNode (section 3.6.4.4)</u> method is called or the DCOM object exporter removes the application-specific state associated with the <u>IClusterNetwork2</u> interface, as defined in <u>[MS-DCOM]</u> section 1.3.6.
- Set NodeMajorVersion to an implementation-specific value.
- Set NodeMinorVersion to an implementation-specific value.<30>
- Set ClusprepVersion to an implementation-specific value.

Copyright © 2014 Microsoft Corporation.

• If *RequestUDPPort* is nonzero, set *BoundUDPPort* to *RequestUDPPort*; else set *BoundUDPPort* to 3343.

The server returns the following information to the client:

The output parameters set to the values specified previously

## 3.6.4.2 SendRTMessage (Opnum 3)

The **SendRTMessage** method determines whether roundtrip communication works between two network addresses.

The server SHOULD fail this method if the server Initialization State is False.

```
HRESULT SendRTMessage(
   [in] BSTR SourceIPAddress,
   [in] BSTR DestIPAddress,
   [in] unsigned short DestPort,
   [in] unsigned short AddressFamily,
   [in] unsigned long MessageSize,
   [in] unsigned long Timeout,
   [out] unsigned long* RTELapsedTime
);
```

- **SourceIPAddress:** The address from which to send the network request. **IPv4** addresses MUST be represented in dotted decimal notation. **IPv6** addresses MUST be represented in the form specified by [RFC1924].<32>
- **DestIPAddress:** The address to which to send the network request. The address is in the same representation as *SourceIPAddress*.

**DestPort:** This server MUST ignore this value.

Value	Meaning
AF_INET 0x0002	The addresses are in IPv4 format.
AF_INET6 0x0017	The addresses are in IPv6 format.

AddressFamily: The address type of the SourceIPAddress and DestIPAddress parameters.

**MessageSize:** The server MUST ignore this value.

- **Timeout:** This is an implementation-specific value.<33> For the **SendRTMessage** method, the maximum value for the **Timeout** member is 1,000 milliseconds.
- **RTElapsedTime:** The elapsed time (in milliseconds) between when the server sends the message from the *SourceIPAddress* to *DestIPAddress* and when it receives a reply from the destination address.
- **Return Values:** A signed 32-bit value that indicates return status. If the method returns a negative value, it has failed. Zero or positive values indicate success, with the lower 16 bits in positive nonzero values containing warnings or flags defined in the method implementation.

[MS-CSVP] — v20140502 Failover Cluster: Setup and Validation Protocol (ClusPrep)

Copyright © 2014 Microsoft Corporation.

For more information about Win32 error codes and <u>**HRESULT**</u> values, see [<u>MS-ERREF</u>] sections 2.2 and 2.1.

Return value/code	Description
0x00000000 S_OK	The call was successful.

For any other condition, this method MUST return a value that is not one of the values listed in the preceding table. The client MUST behave in one consistent, identical manner for all values that are not listed in the preceding table.

Exceptions Thrown: No exceptions are thrown beyond those thrown by the underlying RPC protocol [MS-RPCE].

The opnum field value for this method is 3.

When processing this call, the server MUST do the following:

- Initialize the Round-Trip Message Timer to 1000 milliseconds.
- Use an implementation-specific mechanism to send a network message from SourceIPAddress to DestIPAddress, such that a reply message is sent back from DestIPAddress to the SourceIPAddress.

**Note** While performing the round-trip message operation, use an implementation-specific mechanism to determine the elapsed time. For example, prior to sending the message, observe the current time of day in millisecond granularity. Upon receipt of the reply, again observe the current time of day. The elapsed time can be calculated by subtracting the first observed value from the second.

 If the <u>Round-Trip Message Timer (section 3.6.2.1)</u> expires before receiving the reply, the server MUST return an error code.

Return the following information to the client:

• The elapsed time (in milliseconds) between when the server sends the message from the *SourceIPAddress* to *DestIPAddress* and when it receives a reply from the destination address.

## 3.6.4.3 GetIpConfigSerialized (Opnum 5)

The **GetIpConfigSerialized** method queries the <u>network adapter configuration</u> and returns select information about the adapters.

The server SHOULD support this method even if the server **Initialization State** is False.

```
HRESULT GetIpConfigSerialized(
  [in] small ApplyClusterFilter,
  [out] SAFEARRAY( byte )* Data,
  [out] int* pcbOut
);
```

**ApplyClusterFilter:** A flag that indicates which adapters to return. If FALSE, then all adapters MUST be returned. If TRUE, then all nonfiltered adapters MUST be returned. Adapters that MUST be filtered are cluster adapters (as specified in the **ClusterAdapter** field of the <u>ADAPTER2<34></u> structure), loopback adapters, and tunnel adapters.

[MS-CSVP] — v20140502 Failover Cluster: Setup and Validation Protocol (ClusPrep)

Copyright © 2014 Microsoft Corporation.

Release: Thursday, May 15, 2014

Value	Meaning
TRUE -128 — -1	Return all nonfiltered adapters.
FALSE 0	Return all adapters.
TRUE 1 — 128	Return all nonfiltered adapters.

**Data:** A buffer that, on success, SHOULD<35> contain a valid <u>ADAPTERLIST2</u> structure. The client MUST ignore all **Guid** items in the ADAPTERLIST2 structure except for those **Guid** items ranging from the first item through the count of 2 multiplied by the value of **NumberOfAdapters**.

**pcbOut:** MUST be the size of the *Data* buffer, in bytes.

**Return Values:** A signed 32-bit value that indicates return status. If the method returns a negative value, it has failed. Zero or positive values indicate success, with the lower 16 bits in positive nonzero values containing warnings or flags defined in the method implementation. For more information about Win32 error codes and <u>HRESULT</u> values, see [MS-ERREF] sections 2.2 and 2.1.

Return value/code	Description
0x0000000 S_OK	The call was successful.

For any other condition, this method MUST return a value that is not one of the values listed in the preceding table. The client MUST behave in one consistent, identical manner for all values that are not listed in the preceding table.

Exceptions Thrown: No exceptions are thrown beyond those thrown by the underlying RPC protocol [MS-RPCE].

The opnum field value for this method is 5.

When processing this call, the server MUST do the following:

- Query the network adapter configuration using an implementation-specific method.
- Filter out adapters as required by the *ApplyClusterFilter* parameter.
- Format the data as an ADAPTERLIST2 structure.

Return the following information to the client:

- Return the adapter data via the *Data* parameter.
- Return the size, in bytes, of *Data* via the *pcbOut* parameter.

## 3.6.4.4 CleanupNode (Opnum 6)

The **CleanupNode** method cleans up any state initialized by **InitializeNode**.

[MS-CSVP] — v20140502 Failover Cluster: Setup and Validation Protocol (ClusPrep)

Copyright © 2014 Microsoft Corporation.

The server SHOULD fail this method if the server **Initialization State** is False.

```
HRESULT CleanupNode();
```

This method has no parameters.

**Return Values:** A signed 32-bit value that indicates return status. If the method returns a negative value, it has failed. Zero or positive values indicate success, with the lower 16 bits in positive nonzero values containing warnings or flags defined in the method implementation. For more information about Win32 error codes and <u>HRESULT</u> values, see [MS-ERREF] sections 2.2 and 2.1.

Return value/code	Description
0x0000000 S_OK	The call was successful.

For any other condition, this method MUST return a value that is not one of the values listed in the preceding table. The client MUST behave in one consistent, identical manner for all values that are not listed in the preceding table.

Exceptions Thrown: No exceptions are thrown beyond those thrown by the underlying RPC protocol [MS-RPCE].

The opnum field value for this method is 6.

When processing this call, the server MUST do the following:

- Perform implementation-specific cleanup to reverse any state setup by **InitializeNode**.
- Set the server **Initialization State** ADM element to False.

# 3.6.4.5 QueryFirewallConfiguration (Opnum 7)

The **QueryFirewallConfiguration** method determines whether the <u>firewall state</u> of the server is compatible with use in a failover cluster. The firewall settings that constitute failover cluster compatibility are implementation-specific. When the server firewall enforces policies specified in [MS-FASP], the server SHOULD determine the firewall state according to how the group of rules is enabled, as specified later in this section.

The server SHOULD support this method even if the server **Initialization State** is False.

```
HRESULT QueryFirewallConfiguration(
   [out] small* serverRulesEnabled,
   [out] small* mgmtRulesEnabled
);
```

**serverRulesEnabled:** An output parameter that MUST be set on a successful return. The value MUST be TRUE if firewall settings are compatible with server-to-server communication in a failover cluster. When the server firewall enforces policies specified in [MS-FASP], the server SHOULD set this value to TRUE if the group of rules with the localized name "Failover Clusters" is enabled.

[MS-CSVP] — v20140502 Failover Cluster: Setup and Validation Protocol (ClusPrep)

Copyright © 2014 Microsoft Corporation.

Value	Meaning
TRUE -128 — -1	Firewall settings allow the traffic specified previously.
FALSE 0	Firewall settings do not allow the traffic specified previously.
TRUE 1 — 128	Firewall settings allow the traffic specified previously.

**mgmtRulesEnabled:** An output parameter that MUST be set on a successful return. The value MUST be TRUE if firewall settings are compatible with failover cluster management components. When the server firewall enforces policies specified in [MS-FASP], the server SHOULD set this value to TRUE if the group of rules with the localized name "Failover Cluster Manager"<<u>36></u> is enabled.

Value	Meaning
TRUE -128 — -1	Firewall settings allow the traffic specified previously.
FALSE 0	Firewall settings do not allow the traffic specified previously.
TRUE 1 — 128	Firewall settings allow the traffic specified previously.

**Return Values:** A signed 32-bit value that indicates return status. If the method returns a negative value, it has failed. Zero or positive values indicate success, with the lower 16 bits in positive nonzero values containing warnings or flags defined in the method implementation. For more information about Win32 error codes and <u>HRESULT</u> values, see [MS-ERREF] sections 2.2 and 2.1.

Return value/code	Description
0x00000000 S_OK	The call was successful.

For any other condition, this method MUST return a value that is not one of the values listed in the preceding table. The client MUST behave in one consistent, identical manner for all values that are not listed in the preceding table.

Exceptions Thrown: No exceptions are thrown beyond those thrown by the underlying RPC protocol [MS-RPCE].

The opnum field value for this method is 7.

When processing this call the server MUST do the following:

- Query the firewall state for the server to determine whether the Firewall Rules that meet the *serverRulesEnabled* category are present and enabled.
- Query the firewall state for the server to determine whether the Firewall Rules that meet the *mgmtRulesEnabled* category are present and enabled.

[MS-CSVP] — v20140502 Failover Cluster: Setup and Validation Protocol (ClusPrep)

Copyright © 2014 Microsoft Corporation.

Return the following information to the client:

serverRulesEnabled and mgmtRulesEnabled set as described previously.

# 3.6.4.6 ProcessAddRoutes (Opnum 8)

The **ProcessAddRoutes** method<u><37></u> adds **Route** elements to a **Route Collection** and initiates monitoring of these routes for packet loss and status data.

```
HRESULT ProcessAddRoutes(
   [in] const ADD_ROUTES_REQUEST* request
);
```

#### request: Designates Route elements to be added to Route Collection.

**Return Values:** A signed 32-bit value that indicates return status. If the method returns a negative value, it has failed. Zero or positive values indicate success, with the lower 16 bits in positive nonzero values containing warnings or flags defined in the method implementation. For more information about Win32 error codes and HRESULT values, see [MS-ERREF] sections 2.1 and 2.2.

Return value/code	Description
0x00000000 S_OK	The call was successful.
0x80004005 E_FAIL	Route Monitoring State is TRUE.

For any other condition, this method MUST return a value that is not one of the values listed in the preceding table. The client MUST behave in one consistent, identical manner for all values that are not listed in the preceding table.

Exceptions Thrown: No exceptions are thrown beyond those thrown by the underlying RPC protocol specified in [MS-RPCE].

The opnum field value for this method is 8.

When processing this call the server MUST do the following:

- Fail the request with error 0x80004005 (E\_FAIL) if **Route Monitoring State** is TRUE.
- For each <u>NODE ROUTE INFO</u> element nri in the request.nodeRouteInfos:
  - For unsigned integer k, from 0 to the number of elements in request.nri.indices:
    - Construct a **Route** element newRoute as follows:
      - Set newRoute.LocalVirtualIP to request.localVirtualIP.
      - Set newRoute.RemoteVirtualIP to request.nri.remoteVirtualIP.
      - Set newRoute.LocalUnicastIP to request.nri.localUnicastIPs[k].
      - Set newRoute.RemoteUnicastIP to request.nri.remoteUnicastIPs[k].

Copyright © 2014 Microsoft Corporation.

<sup>[</sup>MS-CSVP] — v20140502 Failover Cluster: Setup and Validation Protocol (ClusPrep)

- Set newRoute.LossAndState.packetLoss to 0x00000000.
- Set newRoute.LossAndState.status to DOWN.
- Set newRoute.Index to request.nri.indices[k].
- Add newRoute to Route Collection.
- In an implementation-specific way, begin monitoring status and packet loss for Route elements added to Route Collection as a result of this method.
- Set Route Monitoring State to TRUE.

## 3.6.4.7 GetAddRoutesStatus (Opnum 9)

The **GetAddRoutesStatus** method<u><38></u> retrieves packet loss information and status for the **Route** elements in the **Route Collection** previously added with the <u>ProcessAddRoutes</u> method.

```
HRESULT GetAddRoutesStatus (
   [out] ADD_ROUTES_REPLY* reply
);
```

reply: Contains packet loss information and status for Route elements.

**Return Values:** A signed 32-bit value that indicates return status. If the method returns a negative value, it has failed. Zero or positive values indicate success, with the lower 16 bits in positive nonzero values containing warnings or flags defined in the method implementation. For more information about Win32 error codes and <u>HRESULT</u> values, see [MS-ERREF] sections 2.1 and 2.2.

Return value/code	Description
0x00000000 S_OK	The call was successful.

For any other condition, this method MUST return a value that is not one of the values listed in the preceding table. The client MUST behave in one consistent, identical manner for all values that are not listed in the preceding table.

Exceptions Thrown: No exceptions are thrown beyond those thrown by the underlying RPC protocol specified in [MS-RPCE].

The opnum field value for this method is 9.

When processing this call the server MUST do the following:

- If Route Monitoring State is FALSE, set the routeUnavailable field of the reply data structure to TRUE and return. Otherwise, set the routeUnavailable field of the reply data structure to FALSE.
- Count the Route elements in Route Collection. Allocate the <u>ADD\_ROUTES\_REPLY</u> reply data structure such that both the reply.indices and reply.replies arrays contain this many elements. For integer k from 0 to the number of these elements:
  - Locate a **Route** element r in **Route Collection**.

Copyright © 2014 Microsoft Corporation.

- In an implementation-specific manner, update r.LossAndState.
- Set reply.indices[k] to r.Index.
- Set reply.replies[k] to r.LossAndState.
- Remove element r from **Route Collection**.
- Set the Route Monitoring State to FALSE.

Return the following information to the client:

• The reply data structure.

# 3.6.4.8 CancelAddRoutesRequest (Opnum 11)

The **CancelAddRoutesRequest** method <<u>39></u> stops packet loss and status monitoring for **Route** elements previously added in a <u>ProcessAddRoutes (section 3.6.4.6)</u> invocation and removes these routes from **Route Collection**.

HRESULT CancelAddRoutesRequest();

This method has no parameters.

**Return Values:** A signed 32-bit value that indicates return status. If the method returns a negative value, it has failed. Zero or positive values indicate success, with the lower 16 bits in positive nonzero values containing warnings or flags defined in the method implementation. For more information about Win32 error codes and <u>HRESULT</u> values, see [MS-ERREF] sections 2.1 and 2.2.

Return value/code	Description
0x00000000 S_OK	The call was successful.
0x80004005 E_FAIL	Route Monitoring State is FALSE.

For any other condition, this method MUST return a value that is not one of the values listed in the preceding table. The client MUST behave in one consistent, identical manner for all values that are not listed in the preceding table.

Exceptions Thrown: No exceptions are thrown beyond those thrown by the underlying RPC protocol specified in [MS-RPCE].

The opnum field value for this method is 11.

When processing this call the server MUST do the following:

- Fail the method with error 0x80004005 (E\_FAIL) if Route Monitoring State is FALSE.
- For each Route element in Route Collection, remove the Route from Route Collection and stop any implementation-specific monitoring of packet loss and status that was initiated with a previous **ProcessAddRoutes** method.
- Set **Route Monitoring State** to FALSE.

Copyright © 2014 Microsoft Corporation.

Release: Thursday, May 15, 2014

## 3.6.5 Timer Events

No protocol timer events are required on the client beyond the timers required in the underlying RPC protocol.

## 3.6.6 Other Local Events

No additional local events are used on the client beyond the events maintained in the underlying RPC protocol.

## 3.7 IClusterNetwork2 Client Details

### 3.7.1 Abstract Data Model

None.

### 3.7.2 Timers

No protocol timers are required beyond those used internally by RPC to implement resiliency to network outages, as specified in [MS-RPCE] section 3.2.3.2.1.

### 3.7.3 Initialization

The client application initiates the conversation with the server by performing DCOM activation (as specified in [MS-DCOM] section 3.2.4.1.1) of the **CLSID**, as specified in section 1.9. After getting the interface pointer to the DCOM object as a result of the activation, the client application works with the object by making calls on the DCOM interface that it supports. After the conversation with the server completes, the client application performs a release on the interface pointer.

## 3.7.4 Message Processing Events and Sequencing Rules

This protocol MUST indicate to the RPC runtime that it is to perform a strict NDR/NDR64 data consistency check at target level 6.0, as specified in section <u>3</u> of [MS-RPCE].

This protocol MUST indicate to the RPC runtime that it is to reject a NULL unique or full pointer with nonzero-conformant value, as specified in section  $\underline{3}$  of [MS-RPCE].

The client MUST successfully call **<u>InitializeNode (section 3.6.4.1)</u>** before calling any other method in the interface.

The client SHOULD call <u>CleanupNode (section 3.6.4.4)</u> after it is finished calling all other methods in the interface.

### 3.7.5 Timer Events

No protocol timer events are required on the client beyond the timers required in the underlying RPC protocol.

## **3.7.6 Other Local Events**

A client's invocation of each method is typically the result of local application activity. The local application on the client computer specifies values for all input parameters. No other higher-layer triggered events are processed. The values for input parameters are specified in section  $\underline{2}$ .

[MS-CSVP] — v20140502 Failover Cluster: Setup and Validation Protocol (ClusPrep)

Copyright © 2014 Microsoft Corporation.

No additional local events are used on the client beyond the events maintained in the underlying RPC protocol.

## 3.8 IClusterCleanup Server Details

The ClusPrep server provides a method to allow a client to restore a server which was formerly a node in a cluster but was evicted from that cluster to its precluster installation state. Evicting a node from a cluster is specified in [MS-CMRP] section 3.1.1.6.

## 3.8.1 Abstract Data Model

This section describes a conceptual model of possible data organization that an implementation maintains to participate in this protocol. The described organization is provided to facilitate the explanation of how the protocol behaves. This document does not mandate that implementations adhere to this model as long as their external behavior is consistent with that described in this document.

A server that implements this protocol was potentially configured as a node in a failover cluster. As such, the configuration operation may have left various executable and data files on the server as well as other persisted data, such as data that can be stored in a **registry**.

Configuration of a server as a node of a cluster is done by using implementation-specific methods between servers.

### 3.8.2 Timers

No protocol timers are required except those listed in the following subsections and those used internally by RPC to implement resiliency to network outages, as specified in [MS-RPCE] section 3.2.3.2.1.

### 3.8.2.1 Delay Cleanup Timer

This timer controls the amount of time the server waits before initiating cleanup, as specified in section 3.8.4.1.

### 3.8.2.2 Cleanup Timer

This timer controls the amount of time the server waits for cleanup to complete, as specified in section 3.8.4.1.

### 3.8.3 Initialization

The Failover Cluster Setup and Validation IClusterCleanup Remote Protocol server MUST be initialized by registering the RPC interface and listening on the RPC well-known endpoint, as specified in section 2.1. The server MUST then wait for Failover Cluster Setup and Validation IClusterCleanup Remote Protocol clients to establish connections.

### 3.8.4 Message Processing Events and Sequencing Rules

This protocol MUST indicate to the RPC runtime that it is to perform a strict NDR/NDR64 data consistency check at target level 6.0, as specified in section <u>3</u> of <u>[MS-RPCE]</u>.

This protocol MUST indicate to the RPC runtime that it is to reject a NULL unique or full pointer with nonzero conformant value, as specified in section  $\underline{3}$  of [MS-RPCE].

[MS-CSVP] — v20140502 Failover Cluster: Setup and Validation Protocol (ClusPrep)

Copyright © 2014 Microsoft Corporation.

Release: Thursday, May 15, 2014

The <u>IClusterCleanup</u> interface methods do not have any dependencies, including:

- <u>CleanUpEvictedNode (Opnum 3)</u>
- <u>ClearPR (Opnum 4)</u>

All methods MUST NOT throw exceptions.

This DCOM interface inherits the **IUnknown** interface. Method opnum field values start with 3; opnum values 0 through 2 represent the **IUnknown::QueryInterface**, **IUnknown::AddRef**, and **IUnknown::Release** methods, respectively, as specified in <u>[MS-DCOM]</u> section 3.1.1.5.8.

Methods in RPC Opnum Order

Method	Description
<u>CleanUpEvictedNode</u>	Restores the server to its precluster installation state. Opnum: 3
<u>ClearPR</u>	Removes SCSI-3 persistent reservations on the disk. Opnum: 4

### 3.8.4.1 CleanUpEvictedNode (Opnum 3)

The **CleanUpEvictedNode** method removes all persistent artifacts that exist on the server after it is evicted from a cluster.

This method is idempotent. After it is invoked, the target server can no longer be a server for the Failover Cluster: Cluster Management Remote Protocol (ClusAPI) ([MS-CMRP]) until the server is reconfigured as a member of a cluster by using implementation-specific methods between servers.

```
HRESULT CleanUpEvictedNode(
   [in] unsigned long DelayBeforeCleanup,
   [in] unsigned long TimeOut,
   [in] unsigned long Flags
);
```

**DelayBeforeCleanup:** The number of milliseconds that the server MUST delay before cleanup is started on the target server. If this value is zero, the server is cleaned up immediately.

**TimeOut:** The number of milliseconds that the server MUST wait for cleanup to complete. This time-out is independent of the preceding delay; therefore, if *DelayBeforeCleanup* is greater than *TimeOut*, this method will time out. However, after cleanup is initiated, cleanup will run to completion regardless of the method waiting.

**Flags:** A set of bit flags specifying the requested actions to be taken during cleanup. This parameter MUST be set to at least one of the following values.

Value	Meaning
CLUSTERCLEANUP_STOP_CLUSTER_SERVICE 0x00000000	Issue a stop command to the cluster service and wait for it to stop.
CLUSTERCLEANUP_DONT_STOP_CLUSTER_SERVICE 0x00000001	Do not issue a stop command to the cluster service.

[MS-CSVP] — v20140502 Failover Cluster: Setup and Validation Protocol (ClusPrep)

Copyright © 2014 Microsoft Corporation.

Value	Meaning
CLUSTERCLEANUP_DONT_WAIT_CLUSTER_SERVICE_STOP 0x00000002	Do not wait for the cluster service to stop.

**Return Values:** A signed 32-bit value that indicates return status. If the method returns a negative value, it has failed. Zero or positive values indicate success, with the lower 16 bits in positive nonzero values containing warnings or flags defined in the method implementation. For more information about Win32 error codes and <u>HRESULT</u> values, see [MS-ERREF] sections 2.2 and 2.1.

Return value/code	Description
0x00000000 S_OK	The call was successful.
0x80070102 WAIT_TIMEOUT	The <u>Cleanup Timer (section 3.8.2.2)</u> expired before cleanup was completed.

For any other condition, this method MUST return a value that is not one of the values listed in the preceding table. The client MUST behave in one consistent, identical manner for all values that are not listed in the preceding table.

Exceptions Thrown: No exceptions are thrown beyond those thrown by the underlying RPC protocol [MS-RPCE].

The opnum field value for this method is 3.

When processing this call the server MUST do the following:

- Initialize the Cleanup Timer to the value specified in the *Timeout* parameter.
- Initialize the <u>Delay Cleanup Timer (section 3.8.2.1)</u> to the value specified in the *DelayBeforeCleanup* parameter.
- Wait for the Delay Cleanup Timer to expire.
- Remove all artifacts on the server that make it part of a cluster.
- At any time during execution of the previous steps, if the Cleanup Timer expires, the server MUST complete the method, even though cleanup operations continue.

## 3.8.4.2 ClearPR (Opnum 4)

The **ClearPR** method performs a SCSI PERSISTENT RESERVE OUT command with a REGISTER AND IGNORE EXISTING KEY action, followed by a CLEAR action.

```
HRESULT ClearPR(
  [in] unsigned long DeviceNumber
);
```

DeviceNumber: The number of the disk to act on.

**Return Values:** A signed 32-bit value that indicates return status. If the method returns a negative value, it has failed. Zero or positive values indicate success, with the lower 16 bits in

[MS-CSVP] — v20140502 Failover Cluster: Setup and Validation Protocol (ClusPrep)

Copyright © 2014 Microsoft Corporation.

Release: Thursday, May 15, 2014

positive nonzero values containing warnings or flags defined in the method implementation. For more information about Win32 error codes and <u>HRESULT</u> values, see [MS-ERREF] sections 2.2 and 2.1.

Return value/code	Description
0x00000000 S_OK	The call was successful.
0x80070002 ERROR_FILE_NOT_FOUND	The disk was not found.

For any other condition, this method MUST return a value that is not one of the values listed in the preceding table. The client MUST behave in one consistent, identical manner for all values that are not listed in the preceding table.

Exceptions Thrown: No exceptions are thrown beyond those thrown by the underlying RPC protocol [MS-RPCE].

The opnum field value for this method is 4.

When processing this call, the server MUST do the following:

- Determine the list of disks accessible to the system and for each disk, create an entry in a list that stores the device number in an implementation-specific way. Device numbers are assigned incrementally starting from zero to the number of disks minus one. The mapping between device number and actual device is implementation-specific and is established prior to the method call.
- Find the disk corresponding to the value passed in the *DeviceNumber* parameter. If the disk is not found, return ERROR\_FILE\_NOT\_FOUND.
- Issue a PERSISTENT RESERVE OUT command REGISTER AND IGNORE EXISTING KEY action as specified in [SPC-3] section 6.12.
- Issue a PERSISTENT RESERVE OUT command CLEAR action as specified in [SPC-3] section 6.12.
- Destroy the list of disks accessible to the system created as part of this method.

### 3.8.5 Timer Events

No protocol timer events are required on the client beyond the timers required in the underlying RPC protocol.

## **3.8.6 Other Local Events**

No additional local events are used on the client beyond the events maintained in the underlying RPC protocol.

### 3.9 IClusterCleanup Client Details

## 3.9.1 Abstract Data Model

None.

Copyright © 2014 Microsoft Corporation.

## 3.9.2 Timers

No protocol timers are required beyond those used internally by RPC to implement resiliency to network outages, as specified in [MS-RPCE] section 3.2.3.2.1.

## 3.9.3 Initialization

The client application initiates the conversation with the server by performing DCOM activation (as specified in [MS-DCOM] section 3.2.4.1.1) of the **CLSID** specified in section 1.9. After getting the interface pointer to the DCOM object as a result of the activation, the client application works with the object by making calls on the DCOM interface that it supports. After the conversation with the server completes, the client application performs a release on the interface pointer.

### 3.9.4 Message Processing Events and Sequencing Rules

This protocol MUST indicate to the RPC runtime that it is to perform a strict NDR/NDR64 data consistency check at target level 6.0, as specified in section  $\underline{3}$  of [MS-RPCE].

This protocol MUST indicate to the RPC runtime that it is to reject a NULL unique or full pointer with nonzero conformant value, as specified in section  $\underline{3}$  of [MS-RPCE].

### 3.9.5 Timer Events

No protocol timer events are required on the client beyond the timers required in the underlying RPC protocol.

## **3.9.6 Other Local Events**

A client's invocation of each method is typically the result of local application activity. The local application on the client computer specifies values for all input parameters. No other higher-layer triggered events are processed. The values for input parameters are specified in section  $\underline{2}$ .

No additional local events are used on the client beyond the events maintained in the underlying RPC protocol.

### 3.10 IClusterSetup Server Details

### 3.10.1 Abstract Data Model

This section describes a conceptual model of possible data organization that an implementation maintains to participate in this protocol. The described organization is provided to facilitate the explanation of how the protocol behaves. This document does not mandate that implementations adhere to this model as long as their external behavior is consistent with that described in this document.

The following information MUST be maintained by the server for use in responding to client queries and commands:

- cluster secret: Of type <u>BSTR (section 2.2.5)</u>, as specified in <u>[MS-DTYP]</u> section 2.2.5. The size of the cluster secret is not bounded by this protocol.
- **Fully qualified domain name (FQDN):** Corresponds to the fully qualified domain name (FQDN) of the server.

[MS-CSVP] — v20140502 Failover Cluster: Setup and Validation Protocol (ClusPrep)

Copyright © 2014 Microsoft Corporation.

## 3.10.2 Timers

No protocol timers are required beyond those used internally by RPC to implement resiliency to network outages, as specified in [MS-RPCE] section 3.2.3.2.1.

## 3.10.3 Initialization

The Failover Cluster Setup and Validation **IClusterSetup** Remote Protocol server MUST be initialized by registering the RPC interface and listening on the RPC well-known endpoint, as specified in section 2.1. The server MUST then wait for Failover Cluster Setup and Validation **IClusterSetup** Remote Protocol clients to establish connections.

The server initializes the **cluster secret** ADM element to the last value that was set by a client using the **ConfigSvcSecret (section 3.10.4.1)** method in a previous activation of the **IClusterSetup** interface. If **ConfigSvcSecret** has not successfully executed on this server in a previous activation of the **IClusterSetup** interface, the server initializes the **cluster secret** to an empty string.

The server initializes the **fully qualified domain name (FQDN)** ADM element with the fully qualified domain name (FQDN) of the server.

## 3.10.4 Message Processing Events and Sequencing Rules

This protocol MUST indicate to the RPC runtime that it is to perform a strict NDR/NDR64 data consistency check at target level 6.0, as specified in section  $\underline{3}$  of [MS-RPCE].

This protocol MUST indicate to the RPC runtime that it is to reject a NULL unique or full pointer with a nonzero conformant value, as specified in section  $\underline{3}$  of [MS-RPCE].

The order in which <u>IClusterSetup</u> interface methods are invoked becomes a precondition for subsequent methods. Preconditions include the following:

- The <u>ConfigSvcSecret (Opnum 3)</u> method MUST be called before the <u>RetrieveSvcSecret</u> (<u>Opnum 4</u>) method is called; however, the **ConfigSvcSecret** call MAY be from a previous activation of the IClusterSetup interface.
- The <u>RetrieveHostLabel (Opnum 5)</u> method has no dependencies.

All methods MUST NOT throw exceptions.

This DCOM interface inherits the IUnknown interface. Method opnum field values start with 3; opnum values 0 through 2 represent the **IUnknown::QueryInterface**, **IUnknown::AddRef**, and **IUnknown::Release** methods, respectively, as specified in [MS-DCOM] section 3.1.1.5.8.

Methods in RPC	COpnum Order
----------------	--------------

Method	Description
<u>ConfigSvcSecret</u>	Instructs the server to store the cluster secret locally. Opnum: 3
<u>RetrieveSvcSecret</u>	Retrieves the cluster secret from the server. Opnum: 4
<b><u>RetrieveHostLabel</u></b>	Retrieves the fully qualified domain name (FQDN) of the server.

[MS-CSVP] — v20140502 Failover Cluster: Setup and Validation Protocol (ClusPrep)

Copyright © 2014 Microsoft Corporation.

Method	Description
	Opnum: 5

# 3.10.4.1 ConfigSvcSecret (Opnum 3)

The **ConfigSvcSecret** method stores the cluster secret in an implementation-specific manner on the server.

```
HRESULT ConfigSvcSecret(
   [in] BSTR SecretBLOB
);
```

**SecretBLOB:** The cluster secret for the cluster in which this server is or will be a node.

**Return Values:** A signed 32-bit value that indicates return status. If the method returns a negative value, it has failed. Zero or positive values indicate success, with the lower 16 bits in positive nonzero values containing warnings or flags defined in the method implementation. For more information about Win32 error codes and <u>HRESULT</u> values, see [MS-ERREF] sections 2.2 and 2.1.

Return value/code	Description
0x00000000 S_OK	The call was successful.

For any other condition, this method MUST return a value that is not one of the values listed in the preceding table. The client MUST behave in one consistent, identical manner for all values that are not listed in the preceding table.

Exceptions Thrown: No exceptions are thrown beyond those thrown by the underlying RPC protocol [MS-RPCE].

The opnum field value for this method is 3.

When processing this call the server MUST store the cluster secret such that it persists across reboots and does not change except as part of processing a subsequent **ConfigSvcSecret** method call. The server MUST overwrite any previous value of the cluster secret. The server SHOULD store the cluster secret in a secure way.

## 3.10.4.2 RetrieveSvcSecret (Opnum 4)

The **RetrieveSvcSecret** method returns the cluster secret stored on this server.

```
HRESULT RetrieveSvcSecret(
   [out] BSTR* SecretBLOB
);
```

SecretBLOB: The value of the cluster secret as stored on this server.

**Return Values:** A signed 32-bit value that indicates return status. If the method returns a negative value, it has failed. Zero or positive values indicate success, with the lower 16 bits in positive nonzero values containing warnings or flags defined in the method implementation.

[MS-CSVP] — v20140502 Failover Cluster: Setup and Validation Protocol (ClusPrep)

Copyright © 2014 Microsoft Corporation.

Release: Thursday, May 15, 2014

For more information about Win32 error codes and <u>**HRESULT**</u> values, see [<u>MS-ERREF</u>] sections 2.2 and 2.1.

Return value/code	Description
0x00000000 S_OK	The call was successful.
0x80070002 ERROR_FILE_NOT_FOUND	The cluster secret has not yet been configured by a previous call to <u>ConfigSvcSecret</u> .

For any other condition, this method MUST return a value that is not one of the values listed in the preceding table. The client MUST behave in one consistent, identical manner for all values that are not listed in the preceding table.

Exceptions Thrown: No exceptions are thrown beyond those thrown by the underlying RPC protocol [MS-RPCE].

The opnum field value for this method is 4.

When processing this call the server MUST do the following:

- Retrieve the cluster secret from its storage in an implementation-specific manner.
- If the cluster secret was not previously set by a call to ConfigSvcSecret, the server MUST return 0x80070002 (ERROR\_FILE\_NOT\_FOUND) error code.

The server returns the following information to the client:

The cluster secret.

## 3.10.4.3 RetrieveHostLabel (Opnum 5)

The **RetrieveHostLabel** method returns the fully qualified domain name (FQDN) of the server.

```
HRESULT RetrieveHostLabel(
   [out] BSTR* HostLabel
);
```

**HostLabel:** The host name of the server. This is the first part of the FQDN.

**Return Values:** A signed 32-bit value that indicates return status. If the method returns a negative value, it has failed. Zero or positive values indicate success, with the lower 16 bits in positive nonzero values containing warnings or flags defined in the method implementation. For more information about Win32 error codes and <u>HRESULT</u> values, see [MS-ERREF] sections 2.2 and 2.1.

Return value/code	Description
0x00000000 S_OK	The call was successful.

For any other condition, this method MUST return a value that is not one of the values listed in the preceding table. The client MUST behave in one consistent, identical manner for all values that are not listed in the preceding table.

[MS-CSVP] — v20140502 Failover Cluster: Setup and Validation Protocol (ClusPrep)

Copyright © 2014 Microsoft Corporation.

Exceptions Thrown: No exceptions are thrown beyond those thrown by the underlying RPC protocol [MS-RPCE].

The opnum field value for this method is 5.

When processing this call, the server MUST do the following:

• Retrieve the server hostname via an implementation-specific method.

Return the following information to the client:

The server hostname

## 3.10.5 Timer Events

No protocol timer events are required on the client beyond the timers required in the underlying RPC protocol.

### 3.10.6 Other Local Events

No additional local events are used on the client beyond the events maintained in the underlying RPC protocol.

## 3.11 IClusterSetup Client Details

## 3.11.1 Abstract Data Model

None.

### 3.11.2 Timers

No protocol timers are required beyond those used internally by RPC to implement resiliency to network outages, as specified in [MS-RPCE] section 3.2.3.2.1.

## 3.11.3 Initialization

The client application initiates the conversation with the server by performing DCOM activation (as specified in [MS-DCOM] section 3.2.4.1.1) of the **CLSID** specified in section 1.9. After getting the interface pointer to the DCOM object as a result of the activation, the client application works with the object by making calls on the DCOM interface that it supports. After the conversation with the server completes, the client application performs a release on the interface pointer.

## 3.11.4 Message Processing Events and Sequencing Rules

This protocol MUST indicate to the RPC runtime that it is to perform a strict NDR/NDR64 data consistency check at target level 6.0, as specified in section <u>3</u> of [MS-RPCE].

This protocol MUST indicate to the RPC runtime that it is to reject a NULL unique or full pointer with a nonzero conformant value, as specified in section  $\underline{3}$  of [MS-RPCE].

The client MUST have previously called <u>ConfigSvcSecret</u> before calling <u>RetrieveSvcSecret</u>; however, the **ConfigSvcSecret** call MAY be from a previous activation of the <u>IClusterSetup</u> interface.

[MS-CSVP] — v20140502 Failover Cluster: Setup and Validation Protocol (ClusPrep)

Copyright © 2014 Microsoft Corporation.

## 3.11.5 Timer Events

No protocol timer events are required on the client beyond the timers required in the underlying RPC protocol.

## **3.11.6 Other Local Events**

A client's invocation of each method is typically the result of local application activity. The local application on the client computer specifies values for all input parameters. No other higher-layer triggered events are processed. The values for input parameters are specified in section  $\underline{2}$ .

No additional local events are used on the client beyond the events maintained in the underlying RPC protocol.

## 3.12 IClusterLog Server Details

### 3.12.1 Abstract Data Model

None.

### 3.12.2 Timers

No protocol timers are required beyond those used internally by RPC to implement resiliency to network outages, as specified in [MS-RPCE] section 3.2.3.2.1.

## 3.12.3 Initialization

The Failover Cluster Setup and Validation <u>IClusterLog</u> Remote Protocol server MUST be initialized by registering the RPC interface and listening on the RPC well-known endpoint, as specified in section <u>2.1</u>. The server MUST then wait for Failover Cluster Setup and Validation **IClusterLog** Remote Protocol clients to establish connections.

### 3.12.4 Message Processing Events and Sequencing Rules

This protocol MUST indicate to the RPC runtime that it is to perform a strict NDR/NDR64 data consistency check at target level 6.0, as specified in section <u>3</u> of [MS-RPCE].

This protocol MUST indicate to the RPC runtime that it is to reject a NULL unique or full pointer with nonzero conformant value, as specified in section  $\underline{3}$  of [MS-RPCE].

The <u>IClusterLog</u> interface methods do not have any dependencies, including:

- <u>GenerateClusterLog (Opnum 3)</u>
- <u>GenerateTimeSpanLog (Opnum 4)</u>

All methods MUST NOT throw exceptions.

This DCOM interface inherits the IUnknown interface. Method opnum field values start with 3; opnum values 0 through 2 represent the **IUnknown::QueryInterface**, **IUnknown::AddRef**, and **IUnknown::Release** methods, respectively, as specified in [MS-DCOM] section 3.1.1.5.8.

Methods in RPC Opnum Order

[MS-CSVP] — v20140502 Failover Cluster: Setup and Validation Protocol (ClusPrep)

Copyright © 2014 Microsoft Corporation.

Release: Thursday, May 15, 2014

Method	Description
<u>GenerateClusterLog</u>	Creates a file with log entries. Opnum: 3
<u>GenerateTimeSpanLog</u>	Creates a file with log entries that date back only for the specified number of minutes. Opnum: 4

# 3.12.4.1 GenerateClusterLog (Opnum 3)

The **GenerateClusterLog** method writes a file that contains diagnostic information about failover clusters for the server on which it executes. The content and format of the file are implementation-specific, but SHOULD contain diagnostic information.

```
HRESULT GenerateClusterLog(
   [out] BSTR* LogFilePath
);
```

- **LogFilePath:** Upon successful completion of this method, the server MUST set this parameter to the location where the server has exposed a file containing the diagnostic log data. The path is relative to the machine and starts with a share name. The format is "<share>\<filename>" where <share> is a share name, and <filename> is the name of the file or device. The *LogFilePath* parameter MUST form a valid **UncPath** if "\\<servername>\" is prepended to its contents. On unsuccessful completion of this method, the client MUST ignore this value.
- **Return Values:** A signed 32-bit value that indicates return status. If the method returns a negative value, it has failed. Zero or positive values indicate success, with the lower 16 bits in positive nonzero values containing warnings or flags defined in the method implementation. For more information about Win32 error codes and <u>HRESULT</u> values, see [MS-ERREF] sections 2.2 and 2.1.

Return value/code	Description
0x00000000 S_OK	The call was successful.

For any other condition, this method MUST return a value that is not one of the values listed in the preceding table. The client MUST behave in one consistent, identical manner for all values that are not listed in the preceding table.

Exceptions Thrown: No exceptions are thrown beyond those thrown by the underlying RPC protocol [MS-RPCE].

The opnum field value for this method is 3.

When processing this call, the server MUST do the following:

- Place a file in a shared location on the machine.
- Generate the server-relative path to the file.

The server returns the following information to the client:

[MS-CSVP] — v20140502 Failover Cluster: Setup and Validation Protocol (ClusPrep)

Copyright © 2014 Microsoft Corporation.

Release: Thursday, May 15, 2014

The server-relative path to the file

# 3.12.4.2 GenerateTimeSpanLog (Opnum 4)

The **GenerateTimeSpanLog** method writes a file that contains diagnostic information about failover clusters for the server on which it executes. The content and format of the file is implementation-specific, but SHOULD contain diagnostic information.

```
HRESULT GenerateTimeSpanLog(
  [in] unsigned long SpanMinutes,
  [out] BSTR* LogFilePath
);
```

- **SpanMinutes:** A value, in minutes, that indicates those values that SHOULD be in the log. Events that occurred in the range of Now to (Now - *SpanMinutes*) MUST be in the log and no others. Now is the GMT on the server.
- **LogFilePath:** Has the same meaning as parameter *LogFilePath* for the <u>GenerateClusterLog</u> method specified in section <u>3.12.4.1</u>.
- **Return Values:** Return values are the same as the return values for the **GenerateClusterLog** method specified in section <u>3.12.4.1</u>.

Return value/code	Description
0x00000000 S_OK	The call was successful.

For any other condition, this method MUST return a value that is not one of the values listed in the preceding table. The client MUST behave in one consistent, identical manner for all values that are not listed in the preceding table.

Exceptions Thrown: No exceptions are thrown beyond those thrown by the underlying RPC protocol [MS-RPCE].

The opnum field value for this method is 4.

When processing this call the server MUST do the following:

- Generate the file with the correct data, honoring the *SpanMinutes* parameter.
- Place the file in a valid LogFilePath on the machine, as described in section <u>3.12.4.1</u>.
- Generate the server-relative path to the file.

Return the following information to the client:

The server-relative path to the file

## 3.12.5 Timer Events

No protocol timer events are required on the client beyond the timers required in the underlying RPC protocol.

[MS-CSVP] — v20140502 Failover Cluster: Setup and Validation Protocol (ClusPrep)

Copyright © 2014 Microsoft Corporation.

Release: Thursday, May 15, 2014

## 3.12.6 Other Local Events

No additional local events are used on the client beyond the events maintained in the underlying RPC protocol.

## 3.13 IClusterLog Client Details

### 3.13.1 Abstract Data Model

The client should use the abstract data model defined by the server; see section 3.12.1.

### 3.13.2 Timers

No protocol timers are required beyond those used internally by RPC to implement resiliency to network outages, as specified in [MS-RPCE] section 3.2.3.2.1.

## 3.13.3 Initialization

The client application initiates the conversation with the server by performing DCOM activation ([MS-DCOM] section 3.2.4.1.1) of the CLSID specified in section 1.9. After getting the interface pointer to the DCOM object as a result of the activation, the client application works with the object by making calls on the DCOM interface that it supports. After the conversation with the server completes, the client application performs a release on the interface pointer.

### 3.13.4 Message Processing Events and Sequencing Rules

This protocol MUST indicate to the RPC runtime that it is to perform a strict NDR/NDR64 data consistency check at target level 6.0, as specified in section <u>3</u> of [MS-RPCE].

This protocol MUST indicate to the RPC runtime that it is to reject a NULL unique or full pointer with a nonzero conformant value, as specified in section  $\underline{3}$  of [MS-RPCE].

### 3.13.5 Timer Events

No protocol timer events are required on the client beyond the timers required in the underlying RPC protocol.

## **3.13.6 Other Local Events**

A client's invocation of each method is typically the result of local application activity. The local application on the client computer specifies values for all input parameters. No other higher-layer triggered events are processed. The values for input parameters are specified in section 2.

No additional local events are used on the client beyond the events maintained in the underlying RPC protocol.

## 3.14 IClusterFirewall Server Details

The server SHOULD $\leq 40>$  support the IClusterFirewall DCOM interface.

## 3.14.1 Abstract Data Model

The abstract data model for  $\underline{IClusterFirewall}$  is the same as the abstract data model for  $\underline{IClusterNetwork2}$  in section  $\underline{3.6.1}$ .

[MS-CSVP] — v20140502 Failover Cluster: Setup and Validation Protocol (ClusPrep)

Copyright © 2014 Microsoft Corporation.

Release: Thursday, May 15, 2014

## 3.14.2 Timers

No protocol timers are required beyond those used internally by RPC to implement resiliency to network outages, as specified in [MS-RPCE] section 3.2.3.2.1.

## 3.14.3 Initialization

The Failover Cluster Setup and Validation IClusterFirewall Remote Protocol server MUST be initialized by registering the RPC interface and listening on the RPC well-known endpoint, as specified in section 2.1. The server MUST then wait for Failover Cluster Setup and Validation IClusterFirewall Remote Protocol clients to establish connections.

## 3.14.4 Message Processing Events and Sequencing Rules

This protocol MUST indicate to the RPC runtime that it is to perform a strict NDR/NDR64 data consistency check at target level 6.0, as specified in [MS-RPCE] section 3.

This protocol MUST indicate to the RPC runtime that it is to reject a NULL unique or full pointer with nonzero conformant value, as specified in <u>[MS-RPCE]</u> section 3.

The order in which <u>IClusterFirewall</u> interface methods are invoked becomes a precondition for subsequent methods. Preconditions include the following:

 The <u>InitializeAdapterConfiguration (Opnum 3)</u> method MUST be called before other methods described in section <u>3.14</u>.

All methods MUST NOT throw exceptions.

This DCOM interface inherits the **IUnknown** interface. Method opnum field values start with 3; opnum values 0 through 2 represent the **IUnknown::QueryInterface**, **IUnknown::AddRef**, and **IUnknown::Release** methods, respectively, as specified in <u>[MS-DCOM]</u> section 3.1.1.5.8.

Method	Description
<b>InitializeAdapterConfiguration</b>	Performs server setup required to successfully implement the other methods. Opnum: 3
GetNextAdapterFirewallConfiguration	Returns information about a network interface attached to the system. Opnum: 4

Methods in RPC Opnum Order

## 3.14.4.1 InitializeAdapterConfiguration (Opnum 3)

The **InitializeAdapterConfiguration** method initializes the server **Firewall State** to process subsequent calls of <u>GetNextAdapterFirewallConfiguration</u>.

This method is called at least once before **GetNextAdapterFirewallConfiguration**.

```
HRESULT InitializeAdapterConfiguration(
  [out] ULONG* cRetAdapters
);
```

[MS-CSVP] — v20140502 Failover Cluster: Setup and Validation Protocol (ClusPrep)

Copyright © 2014 Microsoft Corporation.

- **cRetAdapters:** A pointer to an unsigned 32-bit integer indicating the number of adapters in the network adapter index of the **Firewall State**. Upon successful completion of this method, the server MUST set this value. If the method fails, the client MUST ignore this value.
- **Return Values:** A signed 32-bit value that indicates return status. If the method returns a negative value, it has failed. Zero or positive values indicate success, with the lower 16 bits in positive nonzero values containing warnings or flags defined in the method implementation. For more information about Win32 error codes and <u>HRESULT</u> values, see [MS-ERREF] sections 2.2 and 2.1.

Return value/code	Description
0x00000000 S_OK	The call was successful.

Exceptions Thrown: No exceptions are thrown beyond those thrown by the underlying RPC protocol [MS-RPCE].

The opnum field value for this method is 3.

When processing this call, the server MUST initialize the **Firewall State**. The server MUST retain the **Firewall State** until either the protocol session terminates or this method is called again (in which case the server MUST reinitialize the **Firewall State**).

The server returns the following information to the client:

• The output parameters set to the values specified previously.

# 3.14.4.2 GetNextAdapterFirewallConfiguration (Opnum 4)

The **GetNextAdapterFirewallConfiguration** method returns information about a specific network adapter attached to the system.

```
HRESULT GetNextAdapterFirewallConfiguration(
  [in] ULONG idx,
  [out] GUID* adapterId,
  [out] CLUSTER_NETWORK_PROFILE* adapterProfile,
  [out] BOOLEAN* serverRulesEnabled,
  [out] BOOLEAN* managementRulesEnabled,
  [out] BOOLEAN* commonRulesEnabled
```

);

idx: A 32-bit unsigned integer that indicates the index of the adapter information to retrieve. The server MUST fail this method with error 0x80070057 (E\_INVALIDARG) if *idx* is greater than or equal to the *cRetAdapters* value returned by the previous call to InitializeAdapterConfiguration (Opnum 3).

- **adapterId:** A GUID that uniquely identifies the network adapter on the system. Upon successful completion of this method, the server MUST set this value. If the method fails, the client MUST ignore this value.
- **adapterProfile:** The firewall profile assigned to the network adapter. Upon successful completion of this method, the server MUST set this value to one of the specified values of **CLUSTER NETWORK PROFILE**. If the method fails, the client MUST ignore this value.

[MS-CSVP] — v20140502 Failover Cluster: Setup and Validation Protocol (ClusPrep)

Copyright © 2014 Microsoft Corporation.

serverRulesEnabled: An output parameter that indicates whether the server is suitable for server-to-server failover cluster communication. Upon successful completion of this method, the server MUST set this value to TRUE if the server is suitable or to FALSE if the server is not suitable. When the server firewall enforces policies specified in [MS-FASP], the server SHOULD set this value to TRUE if the group of rules with the localized name "Failover Clusters" is enabled. If the method fails, the client MUST ignore this value.

Value	Meaning
TRUE -128 — -1	Firewall settings allow the traffic specified previously.
FALSE 0	Firewall settings do not allow the traffic specified previously.
TRUE 1 — 128	Firewall settings allow the traffic specified previously.

**managementRulesEnabled:** An output parameter that indicates whether the server is compatible with the failover cluster management components. Upon successful completion of this method, the server MUST set this value to TRUE if the server is compatible or to FALSE if the server is not compatible. When the server firewall enforces policies specified in [MS-FASP], the server SHOULD set this value to TRUE if the group of rules with the localized name "Failover Cluster Manager" is enabled. If the method fails, the client MUST ignore this value.

Value	Meaning
TRUE -128 — -1	Firewall settings allow the traffic specified previously.
FALSE 0	Firewall settings do not allow the traffic specified previously.
TRUE 1 — 128	Firewall settings allow the traffic specified previously.

**commonRulesEnabled:** An output parameter that indicates whether the server is compatible with the failover cluster components common to failover cluster management and server-to-server failover cluster communications. Upon successful completion of this method, the server MUST set this value to TRUE if the server is compatible or to FALSE if the server is not compatible. When the server firewall enforces policies specified in [MS-FASP], the server SHOULD set this value to TRUE if the group of rules with the localized name "Failover Cluster Common" is enabled. If the method fails, the client MUST ignore this value.

Value	Meaning
TRUE -128 — -1	Firewall settings allow the traffic specified previously.
FALSE 0	Firewall settings do not allow the traffic specified previously.
TRUE 1 — 128	Firewall settings allow the traffic specified previously.

[MS-CSVP] — v20140502 Failover Cluster: Setup and Validation Protocol (ClusPrep)

Copyright © 2014 Microsoft Corporation.

**Return Values:** A signed 32-bit value that indicates return status. If the method returns a negative value, it has failed. Zero or positive values indicate success, with the lower 16 bits in positive nonzero values containing warnings or flags defined in the method implementation. For more information about Win32 error codes and <u>HRESULT</u> values, see [MS-ERREF] sections 2.2 and 2.1.

Return value/code	Description
0x00000000 S_OK	The call was successful.
0x80070057 E_INVALIDARG	The value the client specified in <i>idx</i> is greater than or equal to the <i>cRetAdapters</i> value returned by the previous call to <b>InitializeAdapterConfiguration</b> .
0x8000FFFF E_UNEXPECTED	InitializeAdapterConfiguration has not yet been called.

Exceptions Thrown: No exceptions are thrown beyond those thrown by the underlying RPC protocol [MS-RPCE].

The opnum field value for this method is 4.

The server returns the following information to the client:

• The output parameters set to the values specified previously.

### 3.14.5 Timer Events

None.

### 3.14.6 Other Local Events

None.

### 3.15 IClusterFirewall Client Details

The client SHOULD<u><41></u> support the <u>IClusterFirewall</u> DCOM interface.

## 3.15.1 Abstract Data Model

The client should use the abstract data model defined by the server; see section 3.14.1.

### 3.15.2 Timers

No protocol timers are required beyond those used internally by RPC to implement resiliency to network outages, as specified in [MS-RPCE] section 3.2.3.2.1.

## 3.15.3 Initialization

The client application initiates the conversation with the server by performing DCOM activation (as specified in <u>[MS-DCOM]</u> section 3.2.4.1.1) of the <u>CLSID</u> as specified in section <u>1.9</u>. After getting the interface pointer to the DCOM object as a result of the activation, the client application works with

[MS-CSVP] — v20140502 Failover Cluster: Setup and Validation Protocol (ClusPrep)

Copyright © 2014 Microsoft Corporation.

Release: Thursday, May 15, 2014

the object by making calls on the DCOM interface that it supports. After the conversation with the server completes, the client application performs a release on the interface pointer.

## 3.15.4 Message Processing Events and Sequencing Rules

This protocol MUST indicate to the RPC runtime that it is to perform a strict NDR/NDR64 data consistency check at target level 6.0, as specified in [MS-RPCE] section 3.

This protocol MUST indicate to the RPC runtime that it is to reject a NULL unique or full pointer with nonzero conformant value, as specified in [MS-RPCE] section 3.

# 3.15.5 Timer Events

No protocol timer events are required on the client beyond the timers required in the underlying RPC protocol.

# 3.15.6 Other Local Events

A client's invocation of each method typically is the result of local application activity. The local application on the client computer specifies values for all input parameters. No other higher-layer triggered events are processed. The values for input parameters are specified in section  $\underline{2}$ .

No additional local events are used on the client beyond the events maintained in the underlying RPC protocol.

# 3.16 IClusterUpdate Server Details

## 3.16.1 Abstract Data Model

This section describes a conceptual model of possible data organization that an implementation maintains to participate in this protocol. The described organization is provided to facilitate the explanation of how the protocol behaves. This document does not mandate that implementations adhere to this model as long as their external behavior is consistent with that described in this document.

**ClusterUpdates**: A set of **ClusterUpdate** data structures representing the updates that have been installed on the server.

**ClusterUpdate**: A data structure representing an update that includes the following elements:

- ClusterUpdate.Id: A string containing the ID of the update, for example, the string that would be returned by the IUpdateIdentity::UpdateId method described in [MS-UAMG] (section 3.36.4.2).
- ClusterUpdate.Title: A string containing the title of the update, for example, the string that would be returned by the IUpdate::Title method described in [MS-UAMG] (section 3.20.4.1).
- ClusterUpdate.Description: A string containing the description of the update, for example, the string that would be returned by the IUpdate::Description method described in [MS-UAMG] (section 3.20.4.9).
- ClusterUpdate.SupportUrI: A string containing the support URL of the update, for example, the string that would be returned by the IUpdate::SupportUrl method described in [MS-UAMG] (section 3.20.4.34).

[MS-CSVP] — v20140502 Failover Cluster: Setup and Validation Protocol (ClusPrep)

Copyright © 2014 Microsoft Corporation.

- ClusterUpdate.ArticleIds: A collection of strings, each containing the ID of a Knowledge Base article for the update, for example, the strings that would be returned by the IUPdate::KBArticleIDs method described in [MS-UAMG] (section 3.20.4.39).
- ClusterUpdate.BulletinIds: A collection of strings, each containing the ID of a security bulletin associated with the update, for example, the strings that would be returned by the IUpdate::SecurityBulletinIDs method described in [MS-UAMG] (section 3.20.4.32).
- ClusterUpdate.UpdateIds: A collection of strings, each containing the ID of an update superseded by this update, for example, the strings that would be returned by the IUpdate::SupersededUpdateIDs method described in [MS-UAMG] (section 3.20.4.33).

## 3.16.2 Timers

None.

# 3.16.3 Initialization

Servers implementing **IClusterUpdate** MUST be initialized by registering the RPC interface and listening on the RPC well-known endpoint, as specified in section 2.1. The server MUST then wait for clients to establish connections.

# 3.16.4 Message Processing Events and Sequencing Rules

This protocol MUST indicate to the RPC runtime that it is to perform a strict NDR/NDR64 data consistency check at target level 6.0, as specified in [MS-RPCE] (section 3). This protocol MUST indicate to the RPC runtime that it is to reject a NULL unique or full pointer with nonzero conformant value, as specified in [MS-RPCE] (section 3).

The **IClusterUpdate** interface methods do not have any dependencies.

All methods in this interface MUST NOT throw exceptions.

This DCOM interface inherits the **IUnknown** interface. Method opnum field values for the **IClusterUpdate** methods start with 3. Opnum values 0, 1, and 2 represent the IUnknown::QueryInterface, IUnknown::AddRef, and IUnknown::Release methods, respectively, as specified in **[MS-DCOM]** (section 3.1.1.5.8).

Methods in RPC Opnum Order

Method	Description
<u>GetUpdates</u>	Returns an XML string describing the updates installed on the server Opnum: 3
<u>Count</u>	Returns the number of updates installed on the server. Opnum: 4

# 3.16.4.1 IClusterUpdate::GetUpdates (Opnum 3)

The **GetUpdates** method queries the local server for all of the updates that are installed on the local server.

```
HRESULT GetUpdates(
   [out] ULONG* UpdateCount,
```

[MS-CSVP] — v20140502 Failover Cluster: Setup and Validation Protocol (ClusPrep)

Copyright © 2014 Microsoft Corporation.

```
[out] BSTR* updates
);
```

**UpdateCount:** Upon successful completion of the method, the server MUST set this parameter to the number of updates in the **ClusterUpdates** collection.

**updates:** Upon successful completion of this method, the server MUST set this parameter to a null-terminated Unicode string containing XML representing the contents of the **ClusterUpdates** collection. The XML is formatted as follows:

The XML string starts with an XML tag with the name "updates" that has an attribute with the name "version" with a value set to 1.0.

<updates version="1.0">

Next, for each **ClusterUpdate** entry in the **ClusterUpdates** collection, there is an XML element with the name "update". These elements MUST contain the following child elements:

- "id", with text containing the value of **ClusterUpdate.Id**.
- "title", with text containing the value of ClusterUpdate.Title.
- "description", with text containing the value of ClusterUpdate.Description.
- "supportUrl", with text containing the value of **ClusterUpdate.SupportUrl**.
- "knowledgebase", with a child "articleId" XML element for each entry in the ClusterUpdate.ArticleIds collection. If the ClusterUpdate.ArticleIds collection is empty, then the "knowledgebase" element MUST be an empty XML element. Otherwise, the child XML elements are as follows:
  - "articleId", with text containing the value of one entry from the ClusterUpdate.ArticleIds collection.
- "securityBulletin", with a child XML element for each entry in the ClusterUpdate.SecurityBulletins collection. If the ClusterUpdate.SecurityBulletins collection is empty, then the "securityBulletin" element MUST be an empty XML element. Otherwise, the child XML elements are as follows:
  - "bulletinId", with text containing the value of one entry from the **ClusterUpdate.SecurityBulletins** collection.
- "superseded", with a child XML element for each entry in the ClusterUpdate.UpdateIds collection. If the ClusterUpdate.UpdateIds collection is empty, then the "superseded" element MUST be an empty XML element. Otherwise, the child XML elements are as follows:
  - "updateId", with text containing the value of one entry from the **ClusterUpdate.UpdateIds** collection.

The XML string concludes with an XML close tag with the name "updates".

**Return Values:** A signed 32-bit value that indicates return status. If the method returns a negative value, it has failed. Zero or positive values indicate success, with the lower 16 bits in positive nonzero values containing warnings or flags defined in the method implementation.

[MS-CSVP] — v20140502 Failover Cluster: Setup and Validation Protocol (ClusPrep)

Copyright © 2014 Microsoft Corporation.

Release: Thursday, May 15, 2014

For more information about Win32 error codes and <u>**HRESULT**</u> values, see [<u>MS-ERREF</u>] sections <u>2.2</u> and <u>2.1</u>.

Return value/code	Description
0x00000000 S_OK	The call was successful.

For any other condition, this method MUST return a value that is not one of the values listed in the preceding table. The client MUST behave in an identical manner for all return values not listed in the preceding table.

Exceptions Thrown: No exceptions are thrown beyond those thrown by the underlying RPC protocol [MS-RPCE].

The opnum field value for this method is 3.

When processing this call, the server MUST do the following:

 Construct the ClusterUpdates collection consisting of the list of software updates installed on the local server, using an implementation-specific mechanism.

The server returns the following information to the client:

• The XML string that describes the updates installed on the local server.

### 3.16.4.2 IClusterUpdate::Count (Opnum 4)

The **Count** method returns the number of updates that are installed on the local server.

```
HRESULT Count(
  [out] LONG* Count
);
```

**Count:** A value indicating the number of updates installed on the local server.

**Return Values:** A signed 32-bit value that indicates return status. If the method returns a negative value, it has failed. Zero or positive values indicate success, with the lower 16 bits in positive nonzero values containing warnings or flags defined in the method implementation. For more information about Win32 error codes and <u>HRESULT</u> values, see [MS-ERREF] sections 2.2 and 2.1.

Return value/code	Description
0x00000000 S_OK	The call was successful.

For any other condition, this method MUST return a value that is not one of the values listed in the preceding table. The client MUST behave in an identical manner for all return values not listed in the preceding table.

Exceptions Thrown: No exceptions are thrown beyond those thrown by the underlying RPC protocol [MS-RPCE].

The opnum field value for this method is 4.

[MS-CSVP] — v20140502 Failover Cluster: Setup and Validation Protocol (ClusPrep)

Copyright © 2014 Microsoft Corporation.

Release: Thursday, May 15, 2014

When processing this call, the server MUST do the following:

 Construct the **ClusterUpdates** collection consisting of the list of software updates installed on the local server, using an implementation-specific mechanism.

The server returns the following information to the client:

• The number of updates in the ClusterUpdates collection.

## **3.16.5** Timer Events

No protocol timer events are required on the server beyond the timers required in the underlying RPC protocol.

# 3.16.6 Other Local Events

No additional local events are used on the server beyond the events maintained in the underlying RPC protocol.

### 3.17 IClusterUpdate Client Details

### 3.17.1 Abstract Data Model

None.

### 3.17.2 Timers

No protocol timers are required beyond those used internally by the RPC protocol to implement resiliency to network outages, as specified in [MS-RPCE] (section 3.2.3.2.1).

### 3.17.3 Initialization

The client application initiates the conversation with the server by performing DCOM activation, as specified in [MS-DCOM] (section 3.2.4.1.1), of the CLSID specified in section 1.9. After obtaining an interface pointer to the DCOM object as a result of the activation, the client application works with the object by making calls on the DCOM interface that it supports. After the conversation with the server completes, the client application releases the interface pointer.

### 3.17.4 Message Processing Events and Sequencing Rules

This protocol MUST indicate to the RPC runtime that it is to perform a strict NDR/NDR64 data consistency check at target level 6.0, as specified in [MS-RPCE] (section 3). This protocol MUST indicate to the RPC runtime that it is to reject a NULL unique or full pointer with nonzero conformant value, as specified in [MS-RPCE] (section 3).

## 3.17.5 Timer Events

No protocol timer events are required on the client beyond the timers required in the underlying RPC protocol.

## 3.17.6 Other Local Events

A client's invocation of each method is typically the result of local application activity. The local application on the client computer specifies values for all input parameters. No other higher-layer triggered events are processed. The values for input parameters are specified in section  $\underline{2}$ .

[MS-CSVP] — v20140502 Failover Cluster: Setup and Validation Protocol (ClusPrep)

Copyright © 2014 Microsoft Corporation.

Release: Thursday, May 15, 2014

No additional local events are used on the client beyond the events maintained in the underlying RPC protocol.

[MS-CSVP] — v20140502 Failover Cluster: Setup and Validation Protocol (ClusPrep)

Copyright © 2014 Microsoft Corporation.

Release: Thursday, May 15, 2014

# **4** Protocol Examples

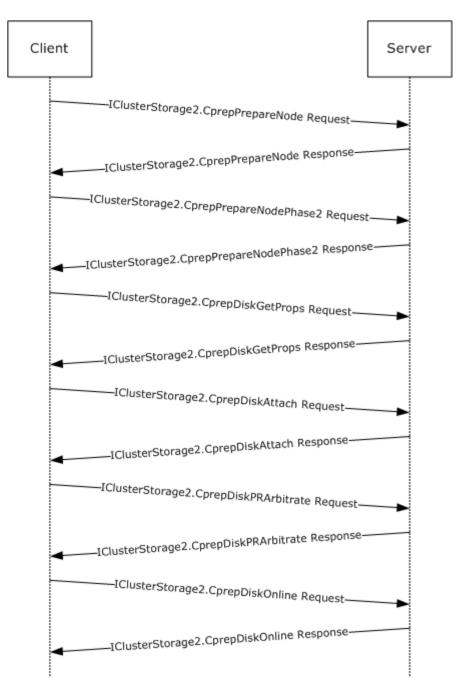
# 4.1 A Shared Disk Online

The following example illustrates how a protocol client brings a disk that is shared by multiple servers online. Assume that only one disk will be brought online and that the disk is currently not owned by any server.

The following diagram is a depiction of the message flow.

[MS-CSVP] — v20140502 Failover Cluster: Setup and Validation Protocol (ClusPrep)

Copyright © 2014 Microsoft Corporation.



#### Figure 1: Message flow: Bringing a shared Disk online

- 1. The client initializes an RPC connection for the correct interface as specified in section <u>3.3.3</u>. The client knows the names of the server.
- 2. The client issues a **<u>CprepPrepareNode</u>** request.
- The client issues a <u>CprepPrepareNodePhase2</u> request. This returns the number of disks attached to the system.

[MS-CSVP] — v20140502 Failover Cluster: Setup and Validation Protocol (ClusPrep)

Copyright © 2014 Microsoft Corporation.

Release: Thursday, May 15, 2014

- The client picks a disk number for a shared disk and issues a <u>CprepDiskGetProps</u> request. This returns, among other things, the <u>CPREP\_DISKID</u> structure to use to represent the **ClusPrepDisk**.
- The client uses the CPREP\_DISKID from the previous call and issues a <u>CprepDiskAttach</u> call. This allows the server-side implementation to do any preprocessing needed to support further operations on the disk.
- 6. The client issues a <u>CprepDiskPRArbitrate</u> request, again using the **CPREP\_DISKID** for the disk. This establishes ownership of the disk, which is required to bring the disk online.
- 7. The client uses the **CPREP\_DISKID** for the **ClusPrepDisk** and calls **<u>CprepDiskOnline</u>**, which brings the **ClusPrepDisk** to an online state.

## 4.2 Validate Network Configuration

The following example illustrates how a protocol client validates network communication to and from the protocol server.

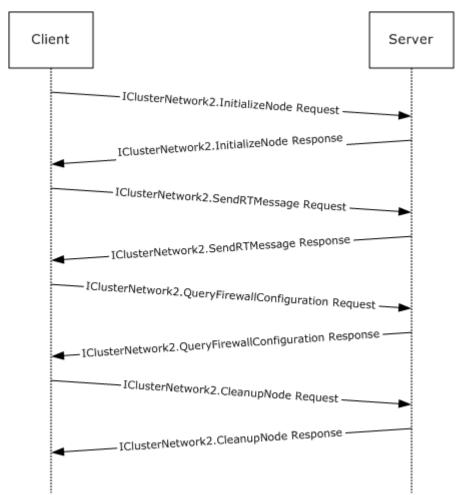


Figure 2: Message flow: Validating the network configuration

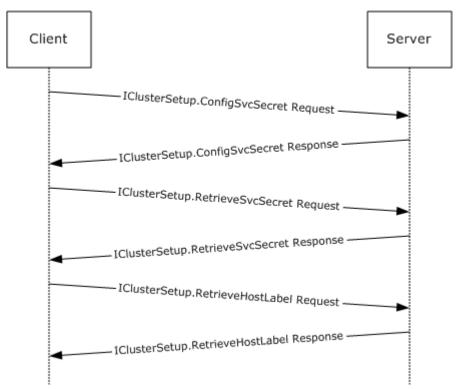
[MS-CSVP] — v20140502 Failover Cluster: Setup and Validation Protocol (ClusPrep)

Copyright © 2014 Microsoft Corporation.

- 1. The client initializes an RPC connection for the correct interface as specified in section <u>3.6.3</u>. The client recognizes the names of the server.
- 2. The client issues an <u>InitializeNode</u> method request. This prepares the server for further communication with the client.
- 3. The client issues a <u>SendRTMessage</u> method request. This verifies that the networking communication channel is functional.
- 4. The client uses the **QueryFirewallConfiguration** method to determine whether the firewall state of the server is compatible with use in a failover cluster.
- 5. The client uses the <u>CleanupNode</u> method to remove any state initialized by **InitializeNode**.

# 4.3 Cluster Setup

The following example illustrates how a protocol client sets up a cluster to and from the protocol server.



### Figure 3: Message flow: Setting up a cluster

- 1. The client initializes an RPC connection for the correct interface as specified in section <u>3.10.3</u>. The client recognizes the names of the server.
- The client uses the <u>ConfigSvcSecret</u> method to store the cluster secret in an implementationspecific manner on the server.
- The client uses the <u>RetrieveSvcSecret</u> method to retrieve the cluster secret stored on this server.

[MS-CSVP] — v20140502 Failover Cluster: Setup and Validation Protocol (ClusPrep)

Copyright © 2014 Microsoft Corporation.

4. The client uses the <u>RetrieveHostLabel</u> method to obtain the fully qualified domain name (FQDN) of the server.

[MS-CSVP] — v20140502 Failover Cluster: Setup and Validation Protocol (ClusPrep)

Copyright © 2014 Microsoft Corporation.

Release: Thursday, May 15, 2014

## **5** Security

## 5.1 Security Considerations for Implementers

None.

## 5.2 Index of Security Parameters

None.

[MS-CSVP] — v20140502 Failover Cluster: Setup and Validation Protocol (ClusPrep)

Copyright © 2014 Microsoft Corporation.

## 6 Appendix A: Full IDL

For ease of implementation, the full IDL follows, where "ms-oaut.idl" refers to the IDL found in [MS-OAUT] Appendix A. The syntax uses the IDL syntax extensions defined in [MS-RPCE] sections 2.2.4 and 3.1.1.5.1. For example, as noted in [MS-RPCE] section 2.2.4.9, a pointer\_default declaration is not required and pointer\_default(unique) is assumed.

```
import "ms-oaut.idl";
#define SAFEARRAY(type) SAFEARRAY
typedef enum _CPREP_DISKID_ENUM {
    CprepIdSignature = 0x0000000,
    CprepIdGuid = 0x00000001,
CprepIdNumber = 0x00000fa0,
    CprepIdUnknown = 0x00001388
} CPREP DISKID ENUM, *PCPREP DISKID ENUM;
typedef struct CPREP DISKID {
    CPREP DISKID ENUM DiskIdType;
    [switch is(DiskIdType)] union {
        [case(CprepIdSignature)]unsigned long DiskSignature;[case(CprepIdGuid)]GUIDDiskGuid;[case(CprepIdNumber)]unsigned long DeviceNumber;[case(CprepIdUnknown)]unsigned long Junk;
    };
} CPREP DISKID, *PCPREP DISKID;
typedef enum DiskStackType {
    DiskStackScsiPort = 0x0000000,
    DiskStackStorPort = 0x0000001,
    DiskStackFullPort = 0x00000002
} DiskStackType;
typedef struct CPREP SCSI ADDRESS {
    unsigned long Length;
    unsigned char PortNumber;
    unsigned char PathId;
    unsigned char TargetId;
    unsigned char Lun;
} CPREP SCSI ADDRESS, *PCPREP SCSI ADDRESS;
typedef struct DISK PROPS {
    unsigned long DiskNumber;
CPREP_DISKID DiskId;
unsigned long DiskBusType;
DiskStackType StackType;
    CPREP SCSI ADDRESS ScsiAddress;
    Long DiskIsClusterable;
wchar_t Adaptor De file
    unsigned long NumPaths;
unsigned long Flags;
} DISK PROPS, * PDISK PROPS;
typedef struct _DISK_PROPS_EX {
    ULONG DiskNumber;
CPREP_DISKID DiskId;
ULONG DiskBusTume
    ULONG
                           DiskBusType;
    DiskStackType StackType;
```

[MS-CSVP] — v20140502 Failover Cluster: Setup and Validation Protocol (ClusPrep)

Copyright © 2014 Microsoft Corporation.

```
CPREP SCSI ADDRESS ScsiAddress;
            DiskIsClusterable;
    BOOL
   WCHAR AdapterDesc[260];
[string] LPWSTR pwszFriendlyName;
ULONG Numper'
    ULONG
                        Flags;
                        ExtendedFlags;
    ULONG
    [string] LPWSTR pwszPoolName;
[string] LPWSTR pwszPage83Id;
    [string] LPWSTR pwszSerialNumber;
    GUID
                        guidPoolId;
} DISK_PROPS_EX, * PDISK_PROPS_EX;
typedef enum _CLUSTER_NETWORK PROFILE {
 ClusterNetworkProfilePublic = 0x00,
 ClusterNetworkProfilePrivate = 0x01,
 ClusterNetworkProfileDomainAuthenticated = 0x02
} CLUSTER NETWORK PROFILE, *PCLUSTER NETWORK PROFILE;
[
    object,
    uuid(12108A88-6858-4467-B92F-E6CF4568DFB6),
    pointer default(unique)
1
interface IClusterStorage2 : IUnknown
{
    HRESULT CprepDiskRawRead(
        [in] CPREP DISKID DiskId,
        [in] unsigned long ulSector,
        [in] unsigned long cbData,
        [out, size is(cbData), length is(*pcbDataRead)] byte *pbData,
        [out] unsigned long *pcbDataRead,
        [out] unsigned long *ulLatency
    );
    HRESULT CprepDiskRawWrite(
        [in] CPREP DISKID DiskId,
        [in] unsigned long ulSector,
        [in] unsigned long cbData,
        [in, size is(cbData)] byte* pbData,
        [out] unsigned long* pcbDataWritten,
        [out] unsigned long *ulLatency
    );
    HRESULT CprepPrepareNode(
        [out] unsigned long* pulMajorVersion,
        [out] unsigned long* pulMinorVersion,
        [out] unsigned long* pdwCPrepVersion
    );
    HRESULT CprepPrepareNodePhase2(
        [in] unsigned long AttachDisksOnSystemBus,
        [out] unsigned long* pulNumDisks
    );
    HRESULT CprepDiskGetProps(
        [in] CPREP DISKID DiskId,
        [out] DISK PROPS * DiskProps
    );
```

[MS-CSVP] — v20140502 Failover Cluster: Setup and Validation Protocol (ClusPrep)

Copyright © 2014 Microsoft Corporation.

Release: Thursday, May 15, 2014

```
HRESULT Opnum8NotUsedOnWire();
HRESULT Opnum9NotUsedOnWire();
HRESULT Opnum10NotUsedOnWire();
HRESULT Opnum11NotUsedOnWire();
HRESULT CprepDiskStopDefense(
    [in] CPREP DISKID DiskId
);
HRESULT CprepDiskOnline(
    [in] CPREP_DISKID DiskId,
    [out] unsigned long* MaxPartitionNumber
);
HRESULT CprepDiskVerifyUnique(
    [in] CPREP_DISKID DiskId
);
HRESULT Opnum15NotUsedOnWire();
HRESULT Opnum16NotUsedOnWire();
HRESULT CprepDiskWriteFileData(
    [in] CPREP_DISKID DiskId,
    [in] unsigned long ulPartition,
    [in, string] wchar_t* FileName,
    [in] unsigned long cbDataIn,
    [in, size_is(cbDataIn)] byte* DataIn
);
HRESULT CprepDiskVerifyFileData(
    [in] CPREP DISKID DiskId,
    [in] unsigned long ulPartition,
    [in, string] wchar_t* FileName,
    [in] unsigned long cbDataIn,
    [in, size is(cbDataIn)] byte* DataIn
);
HRESULT CprepDiskDeleteFile(
    [in] CPREP DISKID DiskId,
    [in] unsigned long ulPartition,
    [in, string] wchar_t* FileName
);
HRESULT CprepDiskOffline(
   [in] CPREP DISKID DiskId
);
HRESULT Opnum21NotUsedOnWire();
HRESULT CprepDiskGetUniqueIds(
    [in] CPREP DISKID DiskId,
    [in] unsigned long cbData,
    [out, size is(cbData), length is(*pcbDataOut)] byte* pbData,
    [out] unsigned long *pcbDataOut,
    [out] unsigned long *pcbNeeded
);
HRESULT CprepDiskAttach(
```

[MS-CSVP] — v20140502 Failover Cluster: Setup and Validation Protocol (ClusPrep)

Copyright  $\circledast$  2014 Microsoft Corporation.

Release: Thursday, May 15, 2014

```
[in] CPREP DISKID DiskId
);
HRESULT CprepDiskPRArbitrate(
    [in] CPREP DISKID DiskId
);
HRESULT CprepDiskPRRegister(
    [in] CPREP_DISKID DiskId
);
HRESULT CprepDiskPRUnRegister(
   [in] CPREP_DISKID DiskId
);
HRESULT CprepDiskPRReserve(
    [in] CPREP_DISKID DiskId
);
HRESULT CprepDiskPRRelease(
   [in] CPREP DISKID DiskId
);
HRESULT CprepDiskDiskPartitionIsNtfs(
   [in] CPREP DISKID DiskId,
    [in] unsigned long ulPartition
);
HRESULT CprepDiskGetArbSectors(
    [in] CPREP DISKID DiskId,
    [out] unsigned long *SectorX,
    [out] unsigned long *SectorY
);
HRESULT CprepDiskIsPRPresent(
   [in] CPREP DISKID DiskId,
    [out] unsigned long *Present
);
HRESULT CprepDiskPRPreempt(
   [in] CPREP DISKID DiskId
);
HRESULT CprepDiskPRClear(
   [in] CPREP DISKID DiskId
);
HRESULT CprepDiskIsOnline(
    [in] CPREP DISKID DiskId
);
HRESULT CprepDiskSetOnline(
    [in] CPREP_DISKID DiskId
);
HRESULT CprepDiskGetFSName(
    [in] CPREP DISKID DiskId,
    [in] unsigned long Partition,
    [out] wchar_t FsName[100]
```

Copyright © 2014 Microsoft Corporation.

Release: Thursday, May 15, 2014

```
);
   HRESULT CprepDiskIsReadable(
       [in] CPREP DISKID DiskId
   );
   HRESULT CprepDiskGetDsms(
        [in] unsigned long Size,
        [out] unsigned long *pReserved,
        [out, size is(Size), length is(*pReserved)] byte *RegisteredDsms
   );
};
[
   object,
   uuid(11942D87-A1DE-4E7F-83FB-A840D9C5928D),
   helpstring("IClusterStorage3 Interface"),
   pointer_default(unique)
1
interface IClusterStorage3 : IUnknown{
    [helpstring("method DiskGetUniqueIds3")]
   HRESULT CprepDiskGetUniqueIds3(
[in]
                                CPREP DISKID
                                                            DiskId,
[out, size_is( ,*pcbDihSize)]
                                BYTE
                                                             **ppbDeviceIdHeader,
                                ULONG
                                                             *pcbDihSize,
[out]
                                                             **ppDeviceDescriptor,
[out, size is( ,*pcbDdSize)]
                                BYTE
                                                             *pcbDdSize
[out]
                                ULONG
                );
    [helpstring("method CprepCheckNetFtBindings3")]
   HRESULT CprepCheckNetFtBindings3(
            HRESULT
            );
    [helpstring("method CprepCsvTestSetup3")]
   HRESULT CprepCsvTestSetup3(
[in]
                                            GUID
                                                        TestShareGuid,
[in, string]
                                            LPWSTR
                                                        Reserved
);
    [helpstring("method CprepIsNodeClustered3")]
   HRESULT CprepIsNodeClustered3(
            [out]
                                                        BOOLEAN
                                                                     *pbIsClusterNode
            );
    [helpstring("method CprepCreateNewSmbShares3")]
   HRESULT CprepCreateNewSmbShares3(
            [out, string, size is(,*pdwNumberOfPaths)] LPWSTR
                                                                     **ppwszSharePaths,
            [out]
                                                         DWORD
                                                                     *pdwNumberOfPaths
            );
    [helpstring("method CprepConnectToNewSmbShares3")]
```

```
[MS-CSVP] — v20140502
Failover Cluster: Setup and Validation Protocol (ClusPrep)
```

Copyright © 2014 Microsoft Corporation.

Release: Thursday, May 15, 2014

] ]	<pre>prepConnectToNewSmbShares3(     in, string, size_is(dwNumberOfPaths,)]     in] ;</pre>	LPWSTR DWORD	*ppwszSharePaths, dwNumberOfPaths
HRESULT C [ [	ng("method CprepDiskGetProps3")] prepDiskGetProps3( in] out] ;	CPREP_DISKI DISK_PROPS_	
HRESULT C [ [	ng("method CprepDiskIsReadOnly3")] prepDiskIsReadOnly3( in] out] ;	CPREP_DISKI BOOLEAN	D DiskId, *pbReadOnly
	ng("method CprepDiskPRRegister3")] prepDiskPRRegister3(	CPREP_DISKI ULONGLONG ULONGLONG	D DiskId, OldPrKey, NewPrKey
	ng("method CprepDiskFindKey3")] prepDiskFindKey3(	CPREP_DISKI ULONGLONG BOOLEAN	D DiskId, Key, *pbFound
	ng("method CprepDiskPRPreempt3")] prepDiskPRPreempt3(	CPREP_DISKI ULONGLONG ULONGLONG	D DiskId, OwnerKey, NewKey
-	ng("method CprepDiskPRReserve3")] prepDiskPRReserve3(	CPREP_DISKI ULONGLONG	D DiskId, Key
-	ng("method CprepDiskIsPRPresent3")] prepDiskIsPRPresent3(	CPREP_DISKI ULONGLONG	D DiskId, Key
HRESULT C [in] [in] );	ng("method CprepDiskPRRelease3")] prepDiskPRRelease3(	CPREP_DISKI ULONGLONG	D DiskId, Key
[helpstri	ng("method_CprepDiskPRClear3")]		

[helpstring("method CprepDiskPRClear3")]

[MS-CSVP] — v20140502 Failover Cluster: Setup and Validation Protocol (ClusPrep)

Copyright © 2014 Microsoft Corporation.

Release: Thursday, May 15, 2014

```
HRESULT CprepDiskPRClear3(
                                                          CPREP_DISKID DiskId,
       [in]
        [in]
                                                          ULONGLONG
        );
};
typedef struct NODE_ROUTE_INFO {
   BSTR remoteVirtualIP;
SAFEARRAY(BSTR) localUnicastIPs;
SAFEARRAY(BSTR) remoteUnicastIPs;
    SAFEARRAY (ULONG)
                           indices;
} NODE ROUTE INFO;
typedef struct ADD_ROUTES_REQUEST{
    BSTR
                                remoteVirtualIP;
    SAFEARRAY (NODE ROUTE INFO) nodeRouteInfos;
} ADD_ROUTES_REQUEST;
typedef enum ROUTE_STATUS {
   DOWN,
    UP,
    UP DOWN
} ROUTE STATUS;
typedef struct ROUTE_LOSS_AND_STATE {
   ULONG packetLoss;
    ROUTE STATUS
                     status;
} ROUTE LOSS AND STATE;
typedef struct ADD_ROUTES_REPLY {
   SAFEARRAY (ULONG)
                                        indices;
    SAFEARRAY (ROUTE LOSS AND STATE) replies;
    boolean
                                        routeUnavailable;
} ADD ROUTES REPLY;
[
    object,
    uuid(2931C32C-F731-4c56-9FEB-3D5F1C5E72BF),
    pointer default (unique)
1
interface IClusterNetwork2 : IUnknown
{
    HRESULT SendRTMessage(
       [in] BSTR SourceIPAddress,
        [in] BSTR DestIPAddress,
        [in] unsigned short DestPort,
        [in] unsigned short AddressFamily,
        [in] unsigned long MessageSize,
        [in] unsigned long Timeout,
        [out] unsigned long* RTElapsedTime
    );
    HRESULT InitializeNode(
        [in] unsigned short RequestUDPPort,
        [out] unsigned short *BoundUDPPort,
        [out] unsigned long* NodeMajorVersion,
        [out] unsigned long* NodeMinorVersion,
        [out] unsigned long* ClusprepVersion
```

[MS-CSVP] - v20140502 Failover Cluster: Setup and Validation Protocol (ClusPrep)

Copyright © 2014 Microsoft Corporation.

Release: Thursday, May 15, 2014

153 / 166

Key

```
HRESULT GetIpConfigSerialized(
       [in] small ApplyClusterFilter,
        [out] SAFEARRAY(byte) * Data,
        [out] int* pcbOut
   );
   HRESULT CleanupNode ();
   HRESULT QueryFirewallConfiguration(
       [out] small* serverRulesEnabled,
        [out] small* mgmtRulesEnabled
   );
   HRESULT ProcessAddRoutes (
        [in] const ADD ROUTES REQUEST* request
       );
   HRESULT GetAddRoutesStatus(
       [out] ADD ROUTES REPLY* reply
      );
   HRESULT Opnum10Reserved();
   HRESULT CancelAddRoutesRequest();
};
[
   object,
   uuid(D6105110-8917-41A5-AA32-8E0AA2933DC9),
   pointer default(unique)
interface IClusterCleanup : IUnknown
{
   HRESULT CleanUpEvictedNode(
        [in] unsigned long DelayBeforeCleanup,
        [in] unsigned long TimeOut,
        [in] unsigned long Flags
   );
   HRESULT ClearPR(
       [in] unsigned long DeviceNumber
   );
};
[
   object,
   uuid(491260B5-05C9-40D9-B7F2-1F7BDAE0927F),
   pointer_default(unique)
interface IClusterSetup : IUnknown
   HRESULT ConfigSvcSecret(
       [in] BSTR SecretBLOB
   );
   HRESULT RetrieveSvcSecret(
```

);

]

1

{

Copyright © 2014 Microsoft Corporation.

Release: Thursday, May 15, 2014

```
[out] BSTR* SecretBLOB
    );
    HRESULT RetrieveHostLabel(
        [out] BSTR* HostLabel
    );
};
[
    object,
    uuid(85923CA7-1B6B-4E83-A2E4-F5BA3BFBB8A3),
    pointer_default(unique)
]
interface IClusterLog : IUnknown
{
    HRESULT GenerateClusterLog(
        [out] BSTR* LogFilePath
    );
    HRESULT GenerateTimeSpanLog(
        [in] unsigned long SpanMinutes,
        [out] BSTR* LogFilePath
    );
};
[
    object,
    uuid (F1D6C29C-8FBE-4691-8724-F6D8DEAEAFC8),
    pointer_default(unique)
1
interface IClusterFirewall : IUnknown{
    HRESULT InitializeAdapterConfiguration (
        [out] unsigned long* cRetAdapters
        );
    \ensuremath{\mathsf{HRESULT}} <code>GetNextAdapterFirewallConfiguration</code> (
        [in] unsigned long idx,
        [out] GUID * adapterId,
        [out] CLUSTER NETWORK PROFILE * adapterProfile,
        [out] small* serverRulesEnabled,
        [out] small* managementRulesEnabled,
        [out] small* commonRulesEnabled
        );
};
[
    object,
    uuid(E3C9B851-C442-432B-8FC6-A7FAAFC09D3B),
    pointer default(unique)
1
interface IClusterUpdate : IUnknown {
    HRESULT GetUpdates (
        [out] ULONG* UpdateCount,
        [out] BSTR* updates
    );
    HRESULT Count (
        [out] LONG* Count
    );
```

[MS-CSVP] — v20140502 Failover Cluster: Setup and Validation Protocol (ClusPrep)

Copyright © 2014 Microsoft Corporation.

Release: Thursday, May 15, 2014

```
};
    [
       uuid (C72B09DB-4D53-4f41-8DCC-2D752AB56F7C),
   1
    coclass ClusterStorage2
    {
        [default] interface IClusterStorage2;
    };
    [
       uuid (E1568352-586D-43e4-933F-8E6DC4DE317A),
    ]
    coclass ClusterNetwork2
    {
        [default] interface IClusterNetwork2;
    };
    [
       uuid(A6D3E32B-9814-4409-8DE3-CFA673E6D3DE),
    1
    coclass ClusterCleanup
    {
       [default] interface IClusterCleanup;
    };
    [
       uuid(04D55210-B6AC-4248-9E69-2A569D1D2AB6),
    ]
    coclass ClusterSetup
    {
        [default] interface IClusterSetup;
    };
    [
       uuid(88E7AC6D-C561-4F03-9A60-39DD768F867D),
    ]
    coclass ClusterLog
    {
        [default] interface IClusterLog;
    };
    [
       uuid (3CFEE98C-FB4B-44C6-BD98-A1DB14ABCA3F),
    ]
    coclass ClusterFirewall
    {
       [default] interface IClusterFirewall;
    };
    [
       uuid(4142DD5D-3472-4370-8641-DE7856431FB0),
    1
    coclass ClusterUpdate
    {
        [default] interface IClusterUpdate;
    };
```

[MS-CSVP] — v20140502 Failover Cluster: Setup and Validation Protocol (ClusPrep)

Copyright © 2014 Microsoft Corporation.

Release: Thursday, May 15, 2014

## 7 Appendix B: Product Behavior

The information in this specification is applicable to the following Microsoft products or supplemental software. References to product versions include released service packs:

- Windows Vista operating system with Service Pack 1 (SP1)
- Windows Server 2008 operating system
- Windows 7 operating system
- Windows Server 2008 R2 operating system
- Windows 8 operating system
- Windows Server 2012 operating system
- Windows 8.1 operating system
- Windows Server 2012 R2 operating system

Exceptions, if any, are noted below. If a service pack or Quick Fix Engineering (QFE) number appears with the product version, behavior changed in that service pack or QFE. The new behavior also applies to subsequent service packs of the product unless otherwise specified. If a product edition appears with the product version, behavior is different in that product edition.

Unless otherwise specified, any statement of optional behavior in this specification that is prescribed using the terms SHOULD or SHOULD NOT implies product behavior in accordance with the SHOULD or SHOULD NOT prescription. Unless otherwise specified, the term MAY implies that the product does not follow the prescription.

<<u>1> Section 2.1:</u> The following versions of Windows do not support the <u>IClusterStorage3</u> interface: Windows Vista SP1, Windows Server 2008, and Windows Server 2008 R2.

<2> Section 2.1: Neither Windows Server 2008 nor Windows Vista SP1 support the IClusterUpdate DCOM interface.

<3> Section 2.2.5: BusTypeUnknown, BusTypeScsi, BusTypeAtapi, BusTypeAta, BusType1394, BusTypeSsa, BusTypeFibre, BusTypeUsb, BusTypeRAID, BusTypeiScsi, BusTypeSas, BusTypeSata, BusTypeSd, BusTypeMmc, and BusTypeMmc are valid in Windows Vista SP1 and Windows Server 2008.

BusTypeVirtual and BusTypeFileBackedVirtual are valid in Windows Vista SP1, Windows Server 2008, and Windows Server 2008 R2.

BusTypeSpaces is valid in Windows Vista SP1, Windows Server 2008, Windows Server 2008 R2, Windows Server 2012, and Windows Server 2012 R2.

<4> Section 2.2.5: DISK\_FAILING\_IO, DISK\_NO\_PAGE83, DISK\_COLLISION, DISK\_OUTOFSPACE, DISK\_POOL\_DRIVE, DISK\_POOL\_DRIVE\_NOT\_TESTABLE, and DISK\_POOL\_CLUSTERED are used only in Windows Server 2012 and Windows Server 2012 R2.

<5> Section 2.2.6: Does not apply to Windows Vista SP1, Windows Server 2008, and Windows Server 2008 R2.

<6> Section 2.2.6: These values apply to Windows Server 2012 and Windows Server 2012 R2 only.

[MS-CSVP] — v20140502 Failover Cluster: Setup and Validation Protocol (ClusPrep)

Copyright © 2014 Microsoft Corporation.

Release: Thursday, May 15, 2014

<7> Section 2.2.6: These values apply to Windows Server 2012 and Windows Server 2012 R2 only.

<8> Section 2.2.6: These values apply to Windows Server 2012 and Windows Server 2012 R2 only.

<9> Section 2.2.18: The NODE\_ROUTE\_INFO structure is only available on Windows 8.1 and Windows Server 2012 R2.

<<u>10> Section 2.2.19</u>: The **ADD\_ROUTES\_REQUEST** structure is only available on Windows 8.1 and Windows Server 2012 R2.

<<u>11> Section 2.2.20</u>: The **ROUTE\_STATUS** structure is only available on Windows 8.1 and Windows Server 2012 R2.

<12> Section 2.2.21: The **ROUTE\_LOSS\_AND\_STATE** structure is only available on Windows 8.1 and Windows Server 2012 R2.

<<u>13> Section 2.2.22</u>: The **ADD\_ROUTES\_REPLY** structure is only available on Windows 8.1 and Windows Server 2012 R2.

<<u>14> Section 3.1:</u> Windows Vista SP1, Windows Vista SP2, and Windows 7 implement the client side of the Failover Cluster: Setup and Validation Protocol (ClusPrep).

<15> Section 3.2.4: For CprepDiskAttach, ERROR\_NOT\_FOUND is returned.

<16> Section 3.2.4: CprepDiskIsOnline (section 3.2.4.25) and CprepDiskSetOnline (section 3.2.4.26) return 0x80070490 (ERROR\_NOT\_FOUND) if the ClusPrepDisk designated by the CPREP\_DISKID parameter is not in the Attached state.

<<u>17> Section 3.2.4.22</u>: This value is only supported on Windows 8, Windows Server 2012, Windows 8.1, and Windows Server 2012 R2. Windows Server 2012 and Windows Server 2012 R2 servers return this value if the persistent reserve is held by the local node. However, if a persistent reserve is found but is not held by the local node, return 0x00000001 instead.

<18> Section 3.4.1: Applies to Windows Server 2008 and Windows Server 2008 with SP2.

<19> Section 3.4.1: Applies to Windows Server 2012 and Windows Server 2012 R2.

<20> Section 3.4.4: The following versions of Windows do not support the <u>IClusterStorage3</u> interface: Windows Vista SP1, Windows Server 2008, and Windows Server 2008 R2.

<21> Section 3.4.4: For CprepDiskAttach, ERROR\_NOT\_FOUND is returned.

<22> Section 3.4.4: CprepDiskIsOnline (section 3.2.4.25) and CprepDiskSetOnline (section 3.2.4.26) return 0x80070490 (ERROR\_NOT\_FOUND) if the ClusPrepDisk designated by the CPREP\_DISKID parameter is not in the Attached state.

<23> Section 3.5: The following versions of Windows do not support the <u>IClusterStorage3</u> interface: Windows Vista SP1, Windows Server 2008, and Windows Server 2008 R2.

<24> Section 3.6.1: In Windows Server 2008 and Windows Server 2008 R2, the Network Adapter Configuration is defined as the data type <u>ADAPTERLIST</u>.

<25> Section 3.6.1: Routes are implemented in Windows Server 2012 R2 only.

<26> Section 3.6.4.1: In Windows Server 2008 R2, the value has to be the server's operating system major version. In Windows Server 2008, the value has to be 100.

[MS-CSVP] — v20140502 Failover Cluster: Setup and Validation Protocol (ClusPrep)

Copyright © 2014 Microsoft Corporation.

<27> Section 3.6.4.1: In Windows Server 2008 R2, the value has to be the server's operating system minor version. In Windows Server 2008, the value has to be 200.

<28> Section 3.6.4.1: In Windows Server 2008 R2, the value has to be 3. In Windows Server 2008, the value has to be 1.

<29> Section 3.6.4.1: In Windows Server 2008 R2, the value has to be the server's operating system major version. In Windows Server 2008, the value has to be 100.

<30> Section 3.6.4.1: In Windows Server 2008 R2, the value has to be the server's operating system minor version. In Windows Server 2008, the value has to be 200.

<31> Section 3.6.4.1: In Windows Server 2008 R2, the value has to be 3. In Windows Server 2008, the value has to be 1.

<32> Section 3.6.4.2: The SourceIPAddress parameter currently serves only as a placeholder that is used to enable future modifications to the method of network verification.

<33> Section 3.6.4.2: In Windows Server 2008 R2, Windows Server 2012, and Windows Server 2012 R2, this is the maximum amount of time to wait for a response from the destination address. In Windows Server 2008, the value is unused, and the server MUST ignore it.

<34> Section 3.6.4.3: For Windows Server 2008 and Windows Server 2008 R2, cluster adapters are identified by the **ClusterAdapter** field in the <u>ADAPTER</u> structure.

<35> Section 3.6.4.3: Windows Server 2008 and Windows Server 2008 R2 set the Data parameter to a buffer that contains a valid <u>ADAPTERLIST</u> structure, as specified in section 2.2.11.

<36> Section 3.6.4.5: Windows Server 2008 sets this value to TRUE if the group of rules with the localized name "Failover Cluster Management" is enabled.

<37> Section 3.6.4.6: The **ProcessAddRoutes** method is implemented in Windows Server 2012 R2 only.

<a>> Section 3.6.4.7: The **GetAddRoutesStatus** method is implemented in Windows Server 2012 R2 only.</a>

<39> Section 3.6.4.8: The **CancelAddRoutesRequest** method is implemented in Windows Server 2012 R2 only.

<40> Section 3.14: Windows Server 2008 does not support the IClusterFirewall DCOM interface.

<41> Section 3.15: Neither Windows Server 2008 nor Windows Vista SP1 supports the IClusterFirewall DCOM interface.

Copyright © 2014 Microsoft Corporation.

# 8 Change Tracking

No table of changes is available. The document is either new or has had no changes since its last release.

[MS-CSVP] — v20140502 Failover Cluster: Setup and Validation Protocol (ClusPrep)

Copyright © 2014 Microsoft Corporation.

## 9 Index

## A

Abstract data model client IClusterCleanup (section 3.1.1 43, section 3.9.1 121) IClusterFirewall (section 3.1.1 43, section 3.15.1 134) IClusterLog (section 3.1.1 43, section 3.13.1 130) IClusterNetwork2 (section 3.1.1 43, section 3.7.1117IClusterSetup (section 3.1.1 43, section 3.11.1 126) IClusterStorage2 (section 3.1.1 43, section 3.3.1 80) IClusterStorage3 (section 3.1.1 43, section 3.5.1 103) server IClusterCleanup 118 **IClusterFirewall 130 IClusterLog 127** IClusterNetwork2 105 **IClusterSetup 122** IClusterStorage2 43 IClusterStorage3 83 ADAPTER packet 29 ADAPTER2 packet 35 ADAPTERLIST packet 27 ADAPTERLIST2 packet 34 ADD ROUTES REPLY structure 41 ADD ROUTES REQUEST structure 40 Applicability 12

### С

CancelAddRoutesRequest method 116 Capability negotiation 12 Change tracking 160 CleanUpEvictedNode method 119 CleanupNode method 111 ClearPR method 120 Client IClusterCleanup abstract data model (section 3.1.1 43, section 3.9.1 121) initialization (section 3.1.3 43, section 3.9.3 122) local events (section 3.1.6 43, section 3.9.6 122) message processing (section 3.1.4 43, section 3.9.4 122) overview 43 sequencing rules (section 3.1.4 43, section 3<u>.9.4</u> 122) timer events (section 3.1.5 43, section 3.9.5 122) timers (section 3.1.2 43, section 3.9.2 122) **IClusterFirewall** 

abstract data model (section 3.1.1 43, section 3.15.1134) initialization (section 3.1.3 43, section 3.15.3 134) local events (section 3.1.6 43, section 3.15.6 135) message processing (section 3.1.4 43, section 3.15.4 135) overview (section 3.1 43, section 3.15 134) sequencing rules (section 3.1.4 43, section 3.15.4 135) timer events (section 3.1.5 43, section 3.15.5 135) timers (section 3.1.2 43, section 3.15.2 134) **IClusterFirewall interface 134** IClusterLog abstract data model (section 3.1.1 43, section 3.13.1 130) initialization (section 3.1.3 43, section 3.13.3 130) local events (section 3.1.6 43, section 3.13.6 130) message processing (section 3.1.4 43, section 3.13.4 130) overview 43 sequencing rules (section 3.1.4 43, section 3.13.4130timer events (section 3.1.5 43, section 3.13.5 130)timers (section 3.1.2 43, section 3.13.2 130) IClusterNetwork2 abstract data model (section 3.1.1 43, section 3.7.1 117) initialization (section 3.1.3 43, section 3.7.3 117) local events (section 3.1.6 43, section 3.7.6 117)message processing (section 3.1.4 43, section 3.7.4 117) overview 43 sequencing rules (section 3.1.4 43, section <u>3.7.4</u> 117) timer events (section 3.1.5 43, section 3.7.5 117)timers (section 3.1.2 43, section 3.7.2 117) **IClusterSetup** abstract data model (section 3.1.1 43, section <u>3.11.1</u> 126) initialization (section 3.1.3 43, section 3.11.3 126) local events (section 3.1.6 43, section 3.11.6 127) message processing (section 3.1.4 43, section 3.11.4 126) overview 43 sequencing rules (section 3.1.4 43, section <u>3.11.4</u> 126) timer events (section 3.1.5 43, section 3.11.5 127)

[MS-CSVP] — v20140502 Failover Cluster: Setup and Validation Protocol (ClusPrep)

Copyright © 2014 Microsoft Corporation.

timers (section 3.1.2 43, section 3.11.2 126) IClusterStorage2 abstract data model (section 3.1.1 43, section 3.3.1 80) initialization (section 3.1.3 43, section 3.3.3 81) local events (section 3.1.6 43, section 3.3.6 82) message processing CPrepDisks - attaching 81 disk partitions - querying 81 sectors - querying 81 overview (section 3.1.4 43, section 3.3.4 81) partition file system - accessing 82 SCSI-3 persistent reservations 82 server - preparing 81 overview 43 sequencing rules CPrepDisks - attaching 81 disk partitions - querying 81 sectors - querying 81 overview (section 3.1.4 43, section 3.3.4 81) partition file system - accessing 82 SCSI-3 persistent reservations 82 server - preparing 81 timer events (section 3.1.5 43, section 3.3.5 82) timers (section 3.1.2 43, section 3.3.2 80) IClusterStorage3 abstract data model (section 3.1.1 43, section <u>3.5.1</u> 103) initialization (section 3.1.3 43, section 3.5.3 103) local events (section 3.1.6 43, section 3.5.6 105) message processing CPrepDisks - attaching 103 disk partitions - querying 104 sectors - querying 104 overview (section 3.1.4 43, section 3.5.4 103) partition file system - accessing 104 SCSI-3 persistent reservations 104 server preparing 103 share access 105 sequencing rules CPrepDisks - attaching 103 disk partitions - querying 104 sectors - querying 104 overview (section 3.1.4 43, section 3.5.4 103) partition file system - accessing 104 SCSI-3 persistent reservations 104 server preparing 103 share access 105

timer events 43 timers (section 3.1.2 43, section 3.5.2 103) Cluster setup example 144 CLUSTER NETWORK PROFILE enumeration 34 Common data types 15 ConfigSvcSecret method 124 Count method 138 CPREP DISKID structure 16 CPREP DISKID ENUM enumeration 15 CPREP SCSI ADDRESS structure 17 CprepCheckNetFtBindings3 method 89 CprepConnectToNewSmbShares3 method 92 CprepCreateNewSmbShares3 method 91 CprepCsvTestSetup3 method 90 CprepDiskAttach method 65 CprepDiskDeleteFile method 61 CprepDiskDiskPartitionIsNtfs method 70 CprepDiskFindKey3 method 96 CprepDiskGetArbSectors method 71 CprepDiskGetDsms method 78 CprepDiskGetFSName method 76 CprepDiskGetProps method 55 CprepDiskGetProps3 method 93 CprepDiskGetUniqueIds method 63 CprepDiskGetUniqueIds3 method 87 CprepDiskIsOnline method 75 CprepDiskIsPRPresent method 72 CprepDiskIsPRPresent3 method 100 CprepDiskIsReadable method 78 CprepDiskIsReadOnly3 method 94 CprepDiskOffline method 62 CprepDiskOnline method 57 CprepDiskPRArbitrate method 65 CprepDiskPRClear method 74 CprepDiskPRClear3 method 102 CprepDiskPRPreempt method 73 CprepDiskPRPreempt3 method 97 CprepDiskPRRegister method 66 CprepDiskPRRegister3 method 95 CprepDiskPRRelease method 69 CprepDiskPRRelease3 method 101 CprepDiskPRReserve method 68 CprepDiskPRReserve3 method 99 CprepDiskPRUnRegister method 67 CprepDiskRawRead method 50 CprepDiskRawWrite method 51 CprepDiskSetOnline method 75 CprepDiskStopDefense method 55 CprepDiskVerifyFileData method 60 CprepDiskVerifyUnique method 58 CprepDiskWriteFileData method 59 CprepIsNodeClustered3 method 91 CprepPrepareNode method 53 CprepPrepareNodePhase2 method 53

## D

Data model - abstract client IClusterCleanup (<u>section 3.1.1</u> 43, <u>section</u> <u>3.9.1</u> 121)

[MS-CSVP] — v20140502 Failover Cluster: Setup and Validation Protocol (ClusPrep)

Copyright © 2014 Microsoft Corporation.

Release: Thursday, May 15, 2014

IClusterFirewall (section 3.1.1 43, section 3.15.1 134) IClusterLog (section 3.1.1 43, section 3.13.1 130) IClusterNetwork2 (section 3.1.1 43, section <u>3.7.1</u> 117) IClusterSetup (section 3.1.1 43, section 3.11.1 126) IClusterStorage2 (section 3.1.1 43, section 3.3.1 80) IClusterStorage3 (section 3.1.1 43, section 3.5.1 103) server IClusterCleanup 118 **IClusterFirewall 130** IClusterLog 127 IClusterNetwork2 105 **IClusterSetup 122** IClusterStorage2 43 IClusterStorage3 83 Data types 15 DISK PROPS structure 17 DISK PROPS EX structure 21 DiskStackType enumeration 17

### Е

Examples <u>cluster setup</u> 144 <u>shared disk online</u> 141 <u>validate network configuration</u> 143

#### F

<u>Fields - vendor-extensible</u> 12 <u>Full IDL</u> 147

#### G

GenerateClusterLog method 128 GenerateTimeSpanLog method 129 GetAddRoutesStatus method 115 GetIpConfigSerialized method 110 GetNextAdapterFirewallConfiguration method 132 GetUpdates method 136 Glossary 9

#### Ι

IClusterCleanup interface - server 118 IClusterFirewall interface <u>client</u> 134 <u>server</u> 130 IDL 147 Implementer - security considerations 146 Index of security parameters 146 Informative references 11 Initialization client IClusterCleanup (section 3.1.3 43, section 3.9.3 122)

IClusterFirewall (section 3.1.3 43, section 3.15.3 134) IClusterLog (section 3.1.3 43, section 3.13.3 130) IClusterNetwork2 (section 3.1.3 43, section <u>3.7.3</u> 117) IClusterSetup (section 3.1.3 43, section 3.11.3 126) IClusterStorage2 (section 3.1.3 43, section 3.3.3 81) IClusterStorage3 (section 3.1.3 43, section 3.5.3 103) server **IClusterCleanup** 118 **IClusterFirewall 131 IClusterLog** 127 IClusterNetwork2 106 **IClusterSetup 123** IClusterStorage2 44 IClusterStorage3 84 InitializeAdapterConfiguration method 131 InitializeNode method 108 Interfaces client - IClusterFirewall 134 server IClusterCleanup 118 **IClusterFirewall 130 Introduction 9 IPPREFIX** packet 33

### L

Local events client IClusterCleanup (section 3.1.6 43, section 3.9.6 122) IClusterFirewall (section 3.1.6 43, section <u>3.15.6</u> 135) IClusterLog (section 3.1.6 43, section 3.13.6 130) IClusterNetwork2 (section 3.1.6 43, section 3.<u>7.6</u> 117) IClusterSetup (section 3.1.6 43, section 3.11.6 127) IClusterStorage2 (section 3.1.6 43, section 3.3.6 82) IClusterStorage3 (section 3.1.6 43, section <u>3.5.6</u> 105) server **IClusterCleanup** 121 **IClusterFirewall** 134 IClusterLog 130 IClusterNetwork2 117 IClusterSetup 126 IClusterStorage2 disk establish ownership 80 relinguish ownership 80 overview 80 IClusterStorage3 103

[MS-CSVP] — v20140502 Failover Cluster: Setup and Validation Protocol (ClusPrep)

Copyright © 2014 Microsoft Corporation.

Release: Thursday, May 15, 2014

#### Μ

Message processing client IClusterCleanup (section 3.1.4 43, section 3.9.4 122) IClusterFirewall (section 3.1.4 43, section 3.15.4 135) IClusterLog (section 3.1.4 43, section 3.13.4 130) IClusterNetwork2 (section 3.1.4 43, section 3.7.4 117) IClusterSetup (section 3.1.4 43, section 3.11.4 126) IClusterStorage2 CPrepDisks - attaching 81 disk partitions - querying 81 sectors - querying 81 overview (section 3.1.4 43, section 3.3.4 81) partition file system - accessing 82 SCSI-3 persistent reservations 82 server - preparing 81 IClusterStorage3 CPrepDisks - attaching 103 disk partitions - querying 104 sectors - querying 104 overview (section 3.1.4 43, section 3.5.4 103) partition file system - accessing 104 SCSI-3 persistent reservations 104 server preparing 103 share access 105 server IClusterCleanup 118 **IClusterFirewall 131** IClusterLog 127 IClusterNetwork2 107 **IClusterSetup 123** IClusterStorage2 45 IClusterStorage3 84 Messages data types 15 transport 14

## Ν

NODE ROUTE INFO structure 40 Normative references 10

#### 0

Overview (synopsis) 11

### Ρ

Parameters - security index 146 <u>PCPREP\_DISKID</u> 16 <u>PCPREP\_SCSI\_ADDRESS</u> 17 <u>PDISK\_PROPS</u> 17 PDISK PROPS EX 21 Preconditions 12 Prerequisites 12 ProcessAddRoutes method 114 Product behavior 157

### Q

QueryFirewallConfiguration method 112

### R

References <u>informative</u> 11 <u>normative</u> 10 <u>REGISTERED DSM packet</u> 25 <u>REGISTERED DSMS packet</u> 26 <u>Relationship to other protocols</u> 12 <u>RetrieveHostLabel method</u> 125 <u>RetrieveSvcSecret method</u> 124 <u>ROUTE LOSS AND STATE structure</u> 41 <u>ROUTE STATUS enumeration</u> 41

### S

Security implementer considerations 146 parameter index 146 SendRTMessage method 109 Sequencing rules client IClusterCleanup (section 3.1.4 43, section 3.9.4 122) IClusterFirewall (section 3.1.4 43, section <u>3.15.4</u> 135) IClusterLog (section 3.1.4 43, section 3.13.4 130)IClusterNetwork2 (section 3.1.4 43, section <u>3.7.4</u> 117) IClusterSetup (section 3.1.4 43, section 3.11.4 126) IClusterStorage2 CPrepDisks - attaching 81 disk partitions - querying 81 sectors - querying 81 overview (section 3.1.4 43, section 3.3.4 81) partition file system - accessing 82 SCSI-3 persistent reservations 82 server - preparing 81 IClusterStorage3 CPrepDisks - attaching 103 disk partitions - querying 104 sectors - querying 104 overview (section 3.1.4 43, section 3.5.4 103) partition file system - accessing 104 SCSI-3 persistent reservations 104 server preparing 103 share access 105

[MS-CSVP] — v20140502 Failover Cluster: Setup and Validation Protocol (ClusPrep)

Copyright © 2014 Microsoft Corporation.

Release: Thursday, May 15, 2014

server **IClusterCleanup** 118 **IClusterFirewall** 131 IClusterLog 127 IClusterNetwork2 107 IClusterSetup 123 IClusterStorage2 45 IClusterStorage3 84 SERIALIZEDGUID packet 29 Server IClusterCleanup abstract data model 118 initialization 118 interface 118 local events 121 message processing 118 overview 118 sequencing rules 118 timer events 121 timers cleanup 118 delay cleanup 118 overview 118 **IClusterFirewall** abstract data model 130 initialization 131 interface 130 local events 134 message processing 131 overview 130 sequencing rules 131 timer events 134 timers 131 IClusterLog abstract data model 127 initialization 127 local events 130 message processing 127 sequencing rules 127 timer events 129 timers 127 IClusterNetwork2 abstract data model 105 initialization 106 local events 117 message processing 107 sequencing rules 107 timer events 117 timers overview 106 round-trip message 106 **IClusterSetup** abstract data model 122 initialization 123 local events 126 message processing 123 sequencing rules 123 timer events 126 timers 123 IClusterStorage2 abstract data model 43

initialization 44 local events disk establish ownership 80 relinquish ownership 80 overview 80 message processing 45 sequencing rules 45 timer events 79 timers 44 IClusterStorage3 abstract data model 83 initialization 84 local events 103 message processing 84 sequencing rules 84 timer events 103 timers 84 Shared disk online example 141 Standards assignments 12 STORAGE DEVICE ID DESCRIPTOR packet 26 STORAGE IDENTIFIER packet 27

### Т

Timer events client IClusterCleanup (section 3.1.5 43, section <u>3.9.5</u> 122) IClusterFirewall (section 3.1.5 43, section 3.15.5 135) IClusterLog (section 3.1.5 43, section 3.13.5 130)IClusterNetwork2 (section 3.1.5 43, section <u>3.7.5</u> 117) IClusterSetup (section 3.1.5 43, section 3.11.5 127) IClusterStorage2 (section 3.1.5 43, section <u>3.3.5</u> 82) IClusterStorage3 43 server IClusterCleanup 121 **IClusterFirewall** 134 IClusterLog 129 IClusterNetwork2 117 **IClusterSetup 126** IClusterStorage2 79 IClusterStorage3 103 Timers client IClusterCleanup (section 3.1.2 43, section <u>3.9.2</u> 122) IClusterFirewall (section 3.1.2 43, section 3.15.2 134) IClusterLog (section 3.1.2 43, section 3.13.2 130) IClusterNetwork2 (section 3.1.2 43, section <u>3.7.2</u> 117) IClusterSetup (section 3.1.2 43, section 3.11.2 126) IClusterStorage2 (section 3.1.2 43, section <u>3.3.2</u> 80)

[MS-CSVP] — v20140502 Failover Cluster: Setup and Validation Protocol (ClusPrep)

Copyright © 2014 Microsoft Corporation.

Release: Thursday, May 15, 2014

IClusterStorage3 (section 3.1.2 43, section <u>3.5.2</u> 103) server IClusterCleanup cleanup 118 delay cleanup 118 overview 118 IClusterFirewall 131 IClusterLog 127 IClusterNetwork2 overview 106 round-trip message 106 IClusterSetup 123 IClusterStorage2 44 IClusterStorage3 84 Tracking changes 160 Transport 14

#### V

<u>Validate network configuration example</u> 143 <u>Vendor-extensible fields</u> 12 <u>Versioning</u> 12

[MS-CSVP] — v20140502 Failover Cluster: Setup and Validation Protocol (ClusPrep)

Copyright © 2014 Microsoft Corporation.

Release: Thursday, May 15, 2014