# [MS-CHAP]:

# **Extensible Authentication Protocol Method for Microsoft Challenge Handshake Authentication Protocol (CHAP)**

#### **Intellectual Property Rights Notice for Open Specifications Documentation**

- **Technical Documentation.** Microsoft publishes Open Specifications documentation for protocols, file formats, languages, standards as well as overviews of the interaction among each of these technologies.
- **Copyrights.** This documentation is covered by Microsoft copyrights. Regardless of any other terms that are contained in the terms of use for the Microsoft website that hosts this documentation, you may make copies of it in order to develop implementations of the technologies described in the Open Specifications and may distribute portions of it in your implementations using these technologies or your documentation as necessary to properly document the implementation. You may also distribute in your implementation, with or without modification, any schema, IDL's, or code samples that are included in the documentation. This permission also applies to any documents that are referenced in the Open Specifications.
- No Trade Secrets. Microsoft does not claim any trade secret rights in this documentation.
- Patents. Microsoft has patents that may cover your implementations of the technologies described in the Open Specifications. Neither this notice nor Microsoft's delivery of the documentation grants any licenses under those or any other Microsoft patents. However, a given Open Specification may be covered by Microsoft Open Specification Promise or the Community Promise. If you would prefer a written license, or if the technologies described in the Open Specifications are not covered by the Open Specifications Promise or Community Promise, as applicable, patent licenses are available by contacting iplq@microsoft.com.
- Trademarks. The names of companies and products contained in this documentation may be covered by trademarks or similar intellectual property rights. This notice does not grant any licenses under those rights. For a list of Microsoft trademarks, visit www.microsoft.com/trademarks.
- **Fictitious Names.** The example companies, organizations, products, domain names, email addresses, logos, people, places, and events depicted in this documentation are fictitious. No association with any real company, organization, product, domain name, email address, logo, person, place, or event is intended or should be inferred.

**Reservation of Rights.** All other rights are reserved, and this notice does not grant any rights other than specifically described above, whether by implication, estoppel, or otherwise.

**Tools.** The Open Specifications do not require the use of Microsoft programming tools or programming environments in order for you to develop an implementation. If you have access to Microsoft programming tools and environments you are free to take advantage of them. Certain Open Specifications are intended for use in conjunction with publicly available standard specifications and network programming art, and assumes that the reader either is familiar with the aforementioned material or has immediate access to it.

# **Revision Summary**

Date	Revision History	Revision Class	Comments
10/22/2006	0.01		MCPP Milestone 1 Initial Availability
01/19/2007	1.0		MCPP Milestone 1
03/02/2007	1.1		Monthly release
04/03/2007	1.2		Monthly release
05/11/2007	1.3		Monthly release
06/01/2007	1.3.1	Editorial	Revised and edited the technical content.
07/03/2007	1.3.2	Editorial	Revised and edited the technical content.
07/20/2007	1.3.3	Editorial	Revised and edited the technical content.
08/10/2007	1.3.4	Editorial	Revised and edited the technical content.
09/28/2007	1.3.5	Editorial	Revised and edited the technical content.
10/23/2007	1.3.6	Editorial	Revised and edited the technical content.
11/30/2007	2.0	Major	Updated and revised the technical content.
01/25/2008	2.0.1	Editorial	Revised and edited the technical content.
03/14/2008	3.0	Major	Updated and revised the technical content.
05/16/2008	3.0.1	Editorial	Revised and edited the technical content.
06/20/2008	3.0.2	Editorial	Revised and edited the technical content.
07/25/2008	3.0.3	Editorial	Revised and edited the technical content.
08/29/2008	3.0.4	Editorial	Revised and edited the technical content.
10/24/2008	3.0.5	Editorial	Revised and edited the technical content.
12/05/2008	4.0	Major	Updated and revised the technical content.
01/16/2009	4.0.1	Editorial	Revised and edited the technical content.
02/27/2009	4.0.2	Editorial	Revised and edited the technical content.
04/10/2009	5.0	Major	Updated and revised the technical content.
05/22/2009	6.0	Major	Updated and revised the technical content.
07/02/2009	6.0.1	Editorial	Revised and edited the technical content.
08/14/2009	7.0	Major	Updated and revised the technical content.

Date	Revision History	Revision Class	Comments
09/25/2009	7.1	Minor	Updated the technical content.
11/06/2009	8.0	Major	Updated and revised the technical content.
12/18/2009	8.0.1	Editorial	Revised and edited the technical content.
01/29/2010	9.0	Major	Updated and revised the technical content.
03/12/2010	9.1	Minor	Updated the technical content.
04/23/2010	9.1.1	Editorial	Revised and edited the technical content.
06/04/2010	9.1.2	Editorial	Revised and edited the technical content.
07/16/2010	9.2	Minor	Clarified the meaning of the technical content.
08/27/2010	9.3	Minor	Clarified the meaning of the technical content.
10/08/2010	9.3	No change	No changes to the meaning, language, or formatting of the technical content.
11/19/2010	9.3	No change	No changes to the meaning, language, or formatting of the technical content.
01/07/2011	10.0	Major	Significantly changed the technical content.
02/11/2011	11.0	Major	Significantly changed the technical content.
03/25/2011	11.0	No change	No changes to the meaning, language, or formatting of the technical content.
05/06/2011	12.0	Major	Significantly changed the technical content.
06/17/2011	12.1	Minor	Clarified the meaning of the technical content.
09/23/2011	13.0	Major	Significantly changed the technical content.
12/16/2011	14.0	Major	Significantly changed the technical content.
03/30/2012	14.0	No change	No changes to the meaning, language, or formatting of the technical content.
07/12/2012	14.0	No change	No changes to the meaning, language, or formatting of the technical content.
10/25/2012	14.0	No change	No changes to the meaning, language, or formatting of the technical content.
01/31/2013	14.0	No change	No changes to the meaning, language, or formatting of the technical content.
08/08/2013	15.0	Major	Significantly changed the technical content.
11/14/2013	15.0	No change	No changes to the meaning, language, or formatting of

Date	Revision History	Revision Class	Comments
			the technical content.
02/13/2014	15.0	No change	No changes to the meaning, language, or formatting of the technical content.

# **Contents**

1	Introduction	. 7
	1.1 Glossary	
	1.2 References	
	1.2.1 Normative References	
	1.2.2 Informative References	. 8
	1.3 Overview	
	1.4 Relationship to Other Protocols	10
	1.5 Prerequisites/Preconditions	
	1.6 Applicability Statement	11
	1.7 Versioning and Capability Negotiation	
	1.8 Vendor-Extensible Fields	
	1.9 Standards Assignments	11
2	Messages	1 2
_	2.1 Transport	
	2.2 Message Syntax	
	2.2 Plessage Sylicax	12
3	Protocol Details	14
	3.1 Common Details	14
	3.1.1 Abstract Data Model	14
	3.1.2 Timers	14
	3.1.3 Initialization	14
	3.1.4 Higher-Layer Triggered Events	15
	3.1.5 Message Processing Events and Sequencing Rules	15
	3.1.5.1 Master Session Key (MSK) Derivation	
	3.1.5.2 username	16
	3.1.6 Timer Events	16
	3.1.7 Other Local Events	16
	3.2 Peer Details	
	3.2.1 Abstract Data Model	16
	3.2.2 Timers	17
	3.2.3 Initialization	17
	3.2.4 Higher-Layer Triggered Events	
	3.2.5 Message Processing Events and Sequencing Rules	
	3.2.5.1 General Packet Validation	
	3.2.5.2 Received Challenge-Request Packet	
	3.2.5.3 Received Success-Request Packet	
	3.2.5.4 Received Failure-Request Packet	
	3.2.5.5 Received EAP Success Packet	
	3.2.5.6 Received EAP Failure Packet	_
	3.2.6 Timer Events	
	3.2.7 Other Local Events	
	3.3 EAP Server Details	
	3.3.1 Abstract Data Model	
	3.3.2 Timers	
	3.3.3 Initialization	
	3.3.4 Higher-Layer Triggered Events	
	3.3.5 Message Processing Events and Sequencing Rules	
	3.3.5.1 General Packet Validation	
	3.3.5.2 Received Challenge-Response Packet	22

	3.3.5.3 Received Success-Response Packet	. 23
	3.3.5.4 Received Change-Password-Response Packet	. 23
	3.3.5.5 Received Failure-Response Packet	
	3.3.6 Timer Events	
	3.3.7 Other Local Events	
4	Protocol Examples	. 25
	4.1 Successful Mutual Authentication	. 25
	4.2 Failure Scenario with Retry	
	4.3 Failure Scenario with No Retry	
	4.4 Failure Scenario with No Retry Followed by a Failure-Response	. 26
	4.5 Success Scenario with Change-Password-Response	
	4.6 Success Scenario on Retry After Challenge-Response Is Recomputed	
	4.7 Authentication Failure at the Peer	. 29
_		
	5 Security	
	5.1 Security Considerations for Implementers	
	5.2 Index of Security Parameters	. 30
6	5 Appendix A: Product Behavior	. 31
	• •	
7	7 Change Tracking	. 33
0	) Taday	24
ð	3 Index	. 34

## 1 Introduction

The Extensible Authentication Protocol Method for Microsoft Challenge Handshake Authentication Protocol (CHAP) uses the Microsoft Challenge Handshake Authentication Protocol version 2 (MSCHAPv2) [RFC2759], as an **authentication** method within the **Extensible Authentication Protocol (EAP)** framework [RFC3748].

Sections 1.8, 2, and 3 of this specification are normative and can contain the terms MAY, SHOULD, MUST, MUST NOT, and SHOULD NOT as defined in RFC 2119. Sections 1.5 and 1.9 are also normative but cannot contain those terms. All other sections and examples in this specification are informative.

## 1.1 Glossary

The following terms are defined in [MS-GLOS]:

authentication
authentication server
authenticator
code page
dictionary attack
EAP method
EAP server
encryption
Extensible Authentication Protocol (EAP)
Group Policy
master session key
mutual authentication
peer
session
Unicode string

The following terms are specific to this document:

**EAP-CHAP:** The Extensible Authentication Protocol for the Microsoft Challenge Handshake Authentication Protocol.

**EAP Peer:** A network access client requesting access to a network using **EAP** as the **authentication** method.

MAY, SHOULD, MUST, SHOULD NOT, MUST NOT: These terms (in all caps) are used as described in <a href="[RFC2119]">[RFC2119]</a>. All statements of optional behavior use either MAY, SHOULD, or SHOULD NOT.

# 1.2 References

References to Microsoft Open Specifications documentation do not include a publishing year because links are to the latest version of the documents, which are updated frequently. References to other documents include a publishing year when one is available.

A reference marked "(Archived)" means that the reference document was either retired and is no longer being maintained or was replaced with a new document that provides current implementation details. We archive our documents online [Windows Protocol].

7 / 35

[MS-CHAP] - v20140124

Extensible Authentication Protocol Method for Microsoft Challenge Handshake Authentication Protocol (CHAP)

Copyright © 2014 Microsoft Corporation.

## 1.2.1 Normative References

We conduct frequent surveys of the normative references to assure their continued availability. If you have any issue with finding a normative reference, please contact <a href="mailto:dochelp@microsoft.com">dochelp@microsoft.com</a>. We will assist you in finding the relevant information.

[IANA-EAP] IANA, "Extensible Authentication Protocol (EAP) Registry", October 2006, <a href="http://www.iana.org/assignments/eap-numbers">http://www.iana.org/assignments/eap-numbers</a>

[MS-UCODEREF] Microsoft Corporation, "Windows Protocols Unicode Reference".

[RFC2119] Bradner, S., "Key words for use in RFCs to Indicate Requirement Levels", BCP 14, RFC 2119, March 1997, <a href="http://www.rfc-editor.org/rfc/rfc2119.txt">http://www.rfc-editor.org/rfc/rfc2119.txt</a>

[RFC2548] Zorn, G., "Microsoft Vendor-Specific RADIUS Attributes", RFC 2548, March 1999, <a href="http://www.ietf.org/rfc/rfc2548.txt">http://www.ietf.org/rfc/rfc2548.txt</a>

[RFC2716] Aboba, B., and Simon, D., "PPP EAP TLS Authentication Protocol", RFC 2716, October 1999, <a href="http://www.ietf.org/rfc/rfc2716.txt">http://www.ietf.org/rfc/rfc2716.txt</a>

[RFC2759] Zorn, G., "Microsoft PPP CHAP Extensions, Version 2", RFC 2759, January 2000, http://www.ietf.org/rfc/rfc2759.txt

[RFC3079] Zorn, G., "Deriving Keys for Use with Microsoft Point-to-Point Encryption (MPPE)", RFC 3079, March 2001, <a href="http://www.ietf.org/rfc/rfc3079.txt">http://www.ietf.org/rfc/rfc3079.txt</a>

[RFC3748] Aboba, B., Blunk, L., Vollbrecht, J., et al., "Extensible Authentication Protocol (EAP)", RFC 3748, June 2004, <a href="http://www.ietf.org/rfc/rfc3748.txt">http://www.ietf.org/rfc/rfc3748.txt</a>

[UNICODE5.0.0/2007] The Unicode Consortium, "Unicode 5.0.0", 2007, http://www.unicode.org/versions/Unicode5.0.0/

#### 1.2.2 Informative References

[IEEE802.1X] Institute of Electrical and Electronics Engineers, "IEEE Standard for Local and Metropolitan Area Networks - Port-Based Network Access Control", December 2004, http://ieeexplore.ieee.org/iel5/9828/30983/01438730.pdf

[MS-GLOS] Microsoft Corporation, "Windows Protocols Master Glossary".

[MS-GPWL] Microsoft Corporation, "Group Policy: Wireless/Wired Protocol Extension".

[MS-PEAP] Microsoft Corporation, "Protected Extensible Authentication Protocol (PEAP)".

[RFC1661] Simpson, W., Ed., "The Point-to-Point Protocol (PPP)", STD 51, RFC 1661, July 1994, http://www.ietf.org/rfc/rfc1661.txt

[RFC2865] Rigney, C., Willens, S., Rubens, A., and Simpson, W., "Remote Authentication Dial In User Service (RADIUS)", RFC 2865, June 2000, http://www.ietf.org/rfc/rfc2865.txt

[RFC2869] Rigney, C., Willats, W., and Calhoun, P., "RADIUS Extensions", RFC 2869, June 2000, http://www.ietf.org/rfc/869.txt

# 1.3 Overview

When users or devices are attached to a network, network administrators often require them to be authenticated and authorized before they access the network. For example, a wireless network

8 / 35

[MS-CHAP] - v20140124

Extensible Authentication Protocol Method for Microsoft Challenge Handshake Authentication Protocol (CHAP)

Copyright © 2014 Microsoft Corporation.

administrator might allow only known users to connect to the network. Similarly, a virtual private network (VPN) operator might require that only known and authorized users have remote network access.

The Extensible Authentication Protocol (EAP) enables extensible authentication for network access. **EAP methods** operate within the EAP framework to support a variety of authentication techniques. For example, an administrator who requires digital certificate-based authentication might deploy the EAP-TLS method. For more information, see [RFC2716].

Strong credentials such as digital certificates offer many security benefits. However, in many environments these credentials can be prohibitively expensive to send to clients. In such environments, an administrator might use a simple password-based EAP method where the client and server have shared authentication.

The Extensible Authentication Protocol Method for Microsoft Challenge Handshake Authentication Protocol (CHAP) is an EAP method that is designed to meet this need. It does so by having the client and server use MSCHAPv2 to mutually authenticate each other.

To understand the Extensible Authentication Protocol Method for Microsoft CHAP, it is necessary to understand both EAP and MSCHAPv2, as specified in <a href="[RFC3748]">[RFC3748]</a> sections 3 and 4, and <a href="[RFC2759]">[RFC2759]</a> section 1, respectively.

The flow for successful authentication with Extensible Authentication Protocol Method for Microsoft CHAP is as follows:

- 1. An EAP session is established between a client (EAP peer) and an EAP server.
- 2. The EAP server and EAP peer negotiate the EAP method to use. The Extensible Authentication Protocol Method for Microsoft CHAP is selected.
- 3. The EAP peer and EAP server continue to exchange EAP messages with MSCHAPv2 packets encapsulated in the payload.
- 4. After the MSCHAPv2 packets successfully authenticate the client and the server to each other, the EAP authentication finishes.

The Extensible Authentication Protocol Method for Microsoft CHAP is exposed to the same security threats as MSCHAPv2 and should be protected inside a secure tunnel, such as the one provided by PEAP [MS-PEAP].

The Extensible Authentication Protocol Method for Microsoft CHAP is typically deployed in an environment such as the one that is shown in the following diagram. The EAP peer mutually authenticates with an EAP server through a network access server, for example, a Point-to-Point Protocol (PPP) dial-up server, wireless access point, or VPN gateway.

The Extensible Authentication Protocol Method for Microsoft CHAP messages are carried from the EAP peer to the network access server (NAS) over lower-layer protocols, such as PPP or 802.1X (Port-Based Network Access Control, which is an IEEE standard for local and metropolitan area networks) [IEEE802.1X].

The Extensible Authentication Protocol Method for Microsoft CHAP messages are then carried from the network access server to the EAP server over a higher-level protocol, such as Remote Authentication Dial-In User Service (RADIUS). For more information about RADIUS, see <a href="[RFC2865]">[RFC2865]</a> and <a href="[RFC2869]">[RFC2869]</a>.

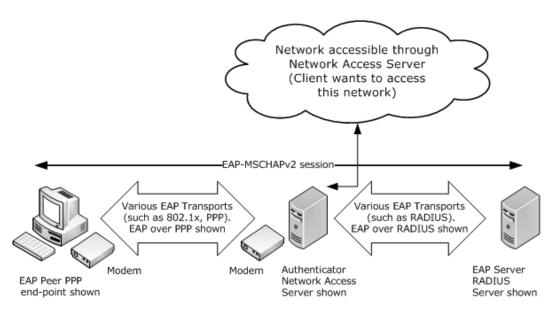


Figure 1: Typical deployment of Extensible Authentication Protocol Method for Microsoft CHAP

# 1.4 Relationship to Other Protocols

The Extensible Authentication Protocol Method for Microsoft CHAP is an EAP method that encapsulates MSCHAPv2 messages to provide password-based authentications in the EAP framework.

The Extensible Authentication Protocol Method for Microsoft CHAP, like EAP, can run over any EAP transport that is specified in [RFC3748]. For more information, refer to the Point-to-Point Protocol (PPP) [RFC1661], PEAP [MS-PEAP], or RADIUS [RFC2865].

The Extensible Authentication Protocol Method for Microsoft CHAP should not be confused with another protocol, specified in [IANA-EAP], that has the EAP method type of 0x1D (decimal 29) and the same type description as the Extensible Authentication Protocol Method for Microsoft CHAP. The protocol with that type is unused.

The diagram in section 2.1 illustrates the relationship between EAP [RFC3748], the Extensible Authentication Protocol Method for Microsoft CHAP, and MSCHAPv2 [RFC2759].

The protocol has a configuration setting called **fUseWinLogonCreds**, as specified in section 3.1.1. The EAP peer that initializes this protocol is responsible for configuring this setting as well. The peer itself might be configured through the **group policy**. For example, the Group Policy: Wireless/Wired Protocol Extension [MS-GPWL] specifies the group policy protocol to configure and deploy wireless local area network (WLAN). This configuration also carries the EAP method configuration as a part of it. The peer can use this configuration to initialize the MS-CHAP method.

#### 1.5 Prerequisites/Preconditions

The Extensible Authentication Protocol Method for Microsoft CHAP has no specific prerequisites or preconditions; however, both EAP and MSCHAPv2 have their own prerequisites, as specified in [RFC3748] and [RFC2759], respectively.

10 / 35

[MS-CHAP] - v20140124

Extensible Authentication Protocol Method for Microsoft Challenge Handshake Authentication Protocol (CHAP)

Copyright © 2014 Microsoft Corporation.

For example, MSCHAPv2 depends on the out-of-band establishment of a shared secret between a **peer** and its **authentication server**. EAP depends on the out-of-band configuration of which methods are supported by a peer and its EAP server.

## 1.6 Applicability Statement

The Extensible Authentication Protocol Method for Microsoft CHAP is used when an EAP session is already set up and MSCHAPv2 is negotiated between a peer and its EAP server, as specified in [RFC3748] and [RFC2759], respectively.

The Extensible Authentication Protocol Method for Microsoft CHAP is susceptible to **dictionary attacks** and any other vulnerabilities of MSCHAPv2. It should only be used by itself in environments where it is safe from eavesdroppers. In other cases (for example, in wireless networks), it is recommended that EAP with the MSCHAPv2 authentication method is run with **encryption** to provide additional protection.

The client and server implementations of this protocol will interoperate if the username is made up of standard ASCII characters. If the username is made up of extended ASCII characters, the **code pages** of the client and server have to be the same for the client and server to interoperate.

For more information, see [MS-PEAP] or [RFC2716].

The Extensible Authentication Protocol Method for Microsoft CHAP security claims are specified in section 5.

The client and server implementations of this protocol have to use the same system active **ANSI code page** as specified in [MS-UCODEREF] section 2.2.1 for them to interoperate successfully.

## 1.7 Versioning and Capability Negotiation

None.

#### 1.8 Vendor-Extensible Fields

None.

#### 1.9 Standards Assignments

Parameter	Value	Reference
EAP Type ID	0x1A (decimal 26)	[IANA-EAP]
"MS-EAP-Authentication"		

# 2 Messages

# 2.1 Transport

When MSCHAPv2 is used as an EAP authentication method, protocols that carry EAP ultimately provide the transport of the encapsulated MSCHAPv2 messages, for example, the Point-to-Point Protocol (PPP) [RFC1661], 802.1X [IEEE802.1X], and RADIUS [RFC2865].

In the following diagram, the shaded regions represent the Extensible Authentication Protocol Method for Microsoft CHAP.




Figure 2: Transport representation for the Extensible Authentication Protocol Method for Microsoft CHAP

# 2.2 Message Syntax

All message fields are transmitted from left to right, unless otherwise indicated.

The general format of EAP-MSCHAPv2 request and response messages is to embed MSCHAPv2 [RFC2759] packets in the Type-Data (or the payload) part of an EAP [RFC3748] message. In two response messages, only the MSCHAPv2 Success/Failure Code value is encapsulated instead of the whole MSCHAPv2 packet.

The following table specifies the encapsulation of MSCHAPv2 in EAP request messages, which are received by the peer. The format of EAP request messages are specified in [RFC3748] section 4.1, with the **Type** field set to 0x1A and an OpCode of 01 for request. <1>

EAP-MSCHAPv2 message	Encapsulation
Challenge-Request	MSCHAPv2 Challenge Packet
Success-Request	MSCHAPv2 Success Packet
Failure-Request	MSCHAPv2 Failure Packet

The MSCHAPv2 Failure packet, encapsulated in a Failure-Request packet, SHOULD have the **E** field (error code) set to ERROR\_PASSWD\_EXPIRED(648) or ERROR\_AUTHENTICATION\_FAILURE(691). The **R** bit can be set to zero or one as specified in section 3.3.5.2. The **C** field is the challenge value and the **V** field SHOULD always be set to 3 (as specified in [RFC2759]). The M = msg field is currently not used. The processing rules for the Failure-Request packet are as specified in sections 3.2.5.4 and 3.3.5.2.

The following table specifies the encapsulation of MSCHAPv2 in EAP response messages, which are received by the EAP server. The format of EAP response messages is specified in <a href="[RFC3748]">[RFC3748]</a> section 4.1, with the **Type** field set to 0x1A and an OpCode of 02 for response.

EAP-MSCHAPv2 message	Encapsulation
Challenge-Response	MSCHAPv2 Response Packet
Success-Response	MSCHAPv2 Success Code value only
Failure-Response	MSCHAPv2 Failure Code value only
Change-Password-Response	MSCHAPv2 Change-Password Packet

## 3 Protocol Details

The following sections specify details of the Extensible Authentication Protocol Method for Microsoft CHAP, including abstract data models and message processing rules.

The protocol details that follow are presented in three sections:

- Common details for both peer and EAP servers (section 3.1)
- Peer-specific details (section 3.2)
- EAP server-specific details (section 3.3)

#### 3.1 Common Details

The details in this section are common to both peers and EAP server.

#### 3.1.1 Abstract Data Model

This section describes a conceptual model that an implementation can maintain to participate in this protocol. The described organization is provided to facilitate the explanation of how the protocol behaves. This specification does not mandate that an implementation adhere to this model as long as the external behavior of the implementation is consistent with the behavior that is described in this document.

The **EAP-CHAP** peer and server participating in this protocol must maintain the following variables.

**PeerChallenge:** A 16-octet random number generated by peer and used in the generation of NT Response ([RFC2759] section 4), Master Session Key (section 3.1.5.1), and AuthenticatorResponse ([RFC2759] section 5).

**AuthenticatorChallenge:** A 16-octet random number generated by EAP Server and used in the generation of NT Response ([RFC2759] section 4), Master Session Key (section 3.1.5.1), and AuthenticatorResponse ([RFC2759] section 5).

**Username:** A 0-256 octet string formed by using the system active **ANSI code page** as specified in [MS-UCODEREF] section 2.2.1, and used in the generation of NT Response ([RFC2759] section 4), Master Session Key (section 3.1.5.1), and AuthenticatorResponse ([RFC2759] section 5).

**Password:** A 0-256 Unicode string (generated using Normalization Form C [UNICODE5.0.0/2007]), used in the generation of NT Response ([RFC2759] section 4), Master Session Key (section 3.1.5.1), and AuthenticatorResponse ([RFC2759] section 5).

**fUseWinLogonCreds:** A Boolean flag (configured through LogonCreds flag as specified in <a href="MS-GPWL">[MS-GPWL]</a> section 2.2.3.1.3) indicating whether **Username** and **Password** are obtained from the currently logged on user context.

#### **3.1.2 Timers**

EAP-CHAP relies on EAP timers, as specified in <a>[RFC3748]</a> section 4.3.

#### 3.1.3 Initialization

See sections 3.2.3 and 3.3.3.

14 / 35

[MS-CHAP] - v20140124

Extensible Authentication Protocol Method for Microsoft Challenge Handshake Authentication Protocol (CHAP)

Copyright © 2014 Microsoft Corporation.

# 3.1.4 Higher-Layer Triggered Events

None.

## 3.1.5 Message Processing Events and Sequencing Rules

The Extensible Authentication Protocol Method for Microsoft CHAP uses the common message processing events and sequencing rules specified for EAP in [RFC3748]. These include:

- The optional EAP-Identity message exchange prior to **authenticator**, which is used when an authenticator does not know the identity of a peer (as specified in [RFC3748] section 3.1).
- EAP Request/Response processing.
- EAP Success/Failure, which indicates the termination of the authentication phase.

An implementation MUST follow the semantics for all EAP messages, as specified in [RFC3748].

If a peer or an EAP server receives an invalid Extensible Authentication Protocol Method for Microsoft CHAP message, the authentication phase MUST terminate. In this instance, invalid means "not conforming to this specification".

EAP method execution at an entity involves processing the embedded MSCHAPv2 packet (if any) from the received Extensible Authentication Protocol Method for Microsoft CHAP message. Any processing of an embedded MSCHAPv2 message MUST be done as specified in [RFC2759]. Any resulting MSCHAPv2 message is embedded into a new EAP message and returned to the remote entity. The following list provides more detail.

- If the MSCHAPv2 processing generates a new MSCHAPv2 packet, it MUST be enclosed as a Type-Data of an EAP message with Type-Code set to 0x1A and sent to the other end. The rules for selecting the appropriate EAP code value for the MSCHAPv2 code value are specified in section 2.
- If the MSCHAPv2 processing results in an error, the peer and EAP server processing differ from each other. Message processing events are specified in sections 3.2.5 and 3.3.5.
- If the MSCHAPv2 processing results in either an error or a new MSCHAPv2 packet (as happens
  when a peer receiving a Success-Request message that has an embedded MSCHAPv2 Success
  packet is validated successfully), the applicable message processing events are as specified in
  section 3.2.5.

# 3.1.5.1 Master Session Key (MSK) Derivation

Upon successful authentication, Extensible Authentication Protocol Method for Microsoft CHAP derives two 16-byte keys, MasterSendKey and MasterReceiveKey (as specified in <a href="[RFC3079]">[RFC3079]</a>, section 3.3).

MS-MPPE key attributes, defined in <a>[RFC2548]</a> section 2.4.2 and 2.4.3, are defined as follows on an Authenticator:

```
MS-MPPE-Recv-Key = MasterReceiveKey
MS-MPPE-Send-Key = MasterSendKey
```

MS-MPPE keys attributes on a Peer are as populated as follows.

```
MS-MPPE-Recv-Key = MasterSendKey
```

15 / 35

[MS-CHAP] - v20140124

Extensible Authentication Protocol Method for Microsoft Challenge Handshake Authentication Protocol (CHAP)

Copyright © 2014 Microsoft Corporation.

The **Master Session Key** [RFC3748] is derived from the two keys as follows:

```
MSK = MasterReceiveKey + MasterSendKey + 32 bytes zeroes (padding)
```

# 3.1.5.2 username

The **username** field is used in different routines, as specified in [RFC2759]. It is formed using the system's ANSI code page.

[RFC2759] implementations MUST treat username as an opaque stream of bytes and MUST NOT convert it into ASCII format.

#### 3.1.6 Timer Events

EAP-CHAP relies on the timer events in EAP, as specified in [RFC3748] section 4.3.

#### 3.1.7 Other Local Events

None.

#### 3.2 Peer Details

The details in this section are peer-specific.

#### 3.2.1 Abstract Data Model

This section describes a model of possible data organization that a peer-side implementation maintains to participate in this protocol. The described organization is provided to facilitate the explanation of how the protocol behaves. This specification does not mandate that an implementation adhere to this model as long as the external behavior of the implementation is consistent with what is described in this specification.

The peer maintains the current state of the authentication in an integer variable called **currentState**. The **currentState** variable is initialized to EAP\_CHAP\_BEGIN when the client starts the EAP-CHAP authentication, and remains valid until the authentication is completed. At any point in time, the **currentState** variable can have one of the following values, each one representing the current state of the client machine.

- EAP\_CHAP\_BEGIN
- EAP CHAP CHALLENGE RESPONSE SENT
- EAP\_CHAP\_SUCCESS\_RESPONSE\_SENT
- EAP\_CHAP\_FAILURE\_RESPONSE\_SENT
- EAP\_CHAP\_SUCCESS
- EAP\_CHAP\_FAILED

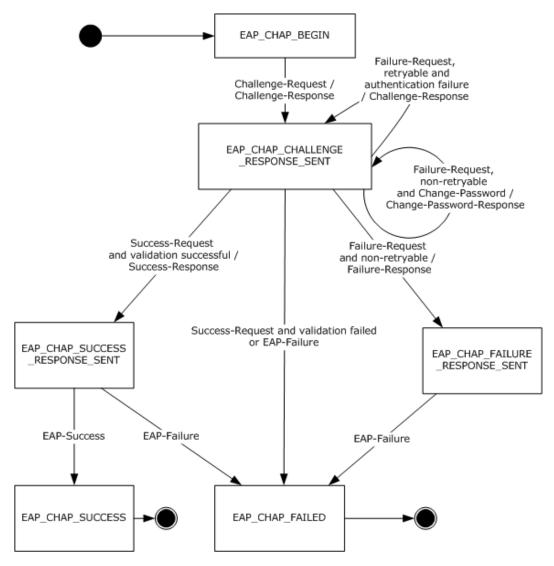


Figure 3: EAP-CHAP Peer State Machine

#### **3.2.2 Timers**

See section 3.1.2.

## 3.2.3 Initialization

The Extensible Authentication Protocol Method for Microsoft CHAP is initialized on the peer when it is invoked by EAP as an authentication method. This initialization occurs when an Extensible Authentication Protocol Method for Microsoft CHAP Challenge-Request message is received from the EAP server. <2> The currentState variable is initialized to EAP\_CHAP\_BEGIN.

# 3.2.4 Higher-Layer Triggered Events

As specified in [RFC3748] sections 3.2 and 3.3, EAP gets used directly on top of data link layers such as [IEEE802.1X] or Point-to-Point Protocol. The data link layer initializes EAP for use as the

17 / 35

[MS-CHAP] - v20140124

Extensible Authentication Protocol Method for Microsoft Challenge Handshake Authentication Protocol (CHAP)

Copyright © 2014 Microsoft Corporation.

authentication mechanism, which ultimately results in an EAP server or Authenticator sending an Identity Request message (as specified in <a href="[RFC3748">[RFC3748]</a>] section 5.1) or a Challenge-Request message (in case the identity exchange is optional as specified in <a href="[RFC3748">[RFC3748]</a>] section 7.3). If the peer EAP layer receives an Identity request, it requests the identity from the EAP-CHAP method. EAP-CHAP obtains the Username and Password using an implementation-specific mechanism and gives the Username as the identity. <3>

# 3.2.5 Message Processing Events and Sequencing Rules

#### 3.2.5.1 General Packet Validation

When receiving a packet, the EAP-CHAP peer MUST validate that the packet conforms to the syntax as specified in Message Syntax (section 2.2). If an invalid packet is received, it MUST be discarded.

## 3.2.5.2 Received Challenge-Request Packet

If the **currentState** variable is set to EAP\_CHAP\_BEGIN, then:

- Assign the Challenge obtained from the embedded MSCHAPv2 packet to AuthenticatorChallenge.
- If the **Username** and **Password** are not obtained as specified in the section <u>3.2.4</u>, then the **Username** and **Password** are obtained using an implementation-specific mechanism.<4> If the **fUseWinLogonCreds** element is set, then **Username** and **Password** are obtained from the presently logged on user context by using an implementation-specific mechanism.
- Generate a **PeerChallenge**, as specified in [RFC2759] section 4.
- Prepare a Challenge-Response packet that embeds an MSCHAPv2 Challenge-Response packet, and send it to the server.
- Set currentState to EAP\_CHAP\_CHALLENGE\_RESPONSE\_SENT.

If the **currentState** variable is not set to EAP\_CHAP\_BEGIN, the packet is ignored.

## 3.2.5.3 Received Success-Request Packet

If the currentState variable is set to EAP\_CHAP\_CHALLENGE\_RESPONSE\_SENT, then:

- Validate the embedded MSCHAPv2 Success packet, as specified in [RFC2759] section 8.8.
- If the validation is successful, then:
  - Prepare a Success-Response packet, and send it to the server.
  - Set currentState to EAP CHAP SUCCESS RESPONSE SENT.
- If validation fails, then:
  - Trigger the transport layer with the authentication result as Failed.
  - Set currentState to EAP\_CHAP\_FAILED.

If the **currentState** variable is not set to EAP\_CHAP\_CHALLENGE\_RESPONSE\_SENT, the packet is ignored.

18 / 35

# 3.2.5.4 Received Failure-Request Packet

If the currentState variable is set to EAP\_CHAP\_CHALLENGE\_RESPONSE\_SENT, then:

- If the embedded MSCHAPv2 packet's **R** bit is set to 1 ([RFC2759] section 6), then:
  - Assign the Challenge obtained from the embedded MSCHAPv2 Failure packet to AuthenticatorChallenge.
  - Obtain the **Password** using an implementation-specific mechanism.
  - Generate a PeerChallenge, as specified in [RFC2759] section 4.
  - Prepare a <u>Challenge-Response packet</u> which embeds the MSCHAPv2 Challenge-Response packet, and send it to the server.
  - Leave the **currentState** set at EAP\_CHAP\_CHALLENGE\_RESPONSE\_SENT.
- If the embedded MSCHAPv2 packet's R bit is set to zero ([RFC2759] section 6), and the error code is set to password expiration error, then:
  - Assign the Challenge obtained from the embedded MSCHAPv2 Failure packet to AuthenticatorChallenge.
  - Obtain the **Password** using an implementation-specific mechanism.
  - Generate a **PeerChallenge**, as specified in [RFC2759] section 4.
  - Prepare a Change-Password-Response packet which embeds the MSCHAPv2 Change-Password packet, and send it to the server.
  - Leave the **currentState** set at EAP\_CHAP\_CHALLENGE\_RESPONSE\_SENT.
- If the embedded MSCHAPv2 packet's **R** bit is set to zero ([RFC2759] section 6) and the error code is not set to password expiration error, then:
  - The peer SHOULD trigger the transport layer with the authentication result as Failed and set currentState to EAP\_CHAP\_FAILED or, MAY prepare a Failure-Response packet, send it to the server, and set currentState to EAP\_CHAP\_FAILURE\_RESPONSE\_SENT.

If the **currentState** variable is not set to EAP\_CHAP\_CHALLENGE\_RESPONSE\_SENT, the packet is ignored.

#### 3.2.5.5 Received EAP Success Packet

If the currentState variable is set to EAP\_CHAP\_SUCCESS\_RESPONSE\_SENT, then:

- Obtain the <u>Master Session Key (section 3.1.5.1)</u> using AuthenticatorChallenge, PeerChallenge, Username, and Password.
- Trigger the transport layer with the authentication result as Success, and pass the Master Session Key to the transport layer.
- Set currentState to EAP CHAP SUCCESS.

If the **currentState** variable is not set to EAP\_CHAP\_SUCCESS\_RESPONSE\_SENT, the packet is ignored.

19 / 35

## 3.2.5.6 Received EAP Failure Packet

If the **currentState** variable is set to EAP\_CHAP\_SUCCESS\_RESPONSE\_SENT, EAP CHAP FAILURE RESPONSE SENT, or EAP CHAP CHALLENGE RESPONSE SENT, then:

- Trigger the transport layer with the authentication result as Failed.
- Set currentState to EAP CHAP FAILED.

If the **currentState** variable is not set to EAP\_CHAP\_SUCCESS\_RESPONSE\_SENT, EAP\_CHAP\_FAILURE\_RESPONSE\_SENT, or EAP\_CHAP\_CHALLENGE\_RESPONSE\_SENT, the packet is ignored.

#### 3.2.6 Timer Events

See section 3.1.6.

#### 3.2.7 Other Local Events

None.

#### 3.3 EAP Server Details

The details in this section are specific to EAP server.

#### 3.3.1 Abstract Data Model

This section describes a model of possible data organization that a peer-side implementation maintains to participate in this protocol. The described organization is provided to facilitate the explanation of how the protocol behaves. This specification does not mandate that an implementation adhere to this model as long as the external behavior of the implementation is consistent with the behavior that is described in this document.

The EAP-CHAP server participating in this protocol must maintain the following variables:

**RetryCount:** An unsigned integer indicating the number of times the peer will be allowed to resubmit the challenge response. This variable is initialized to a non-negative integer as part of EAP-CHAP method configuration and is used as specified in section 3.3.5.2.

**AllowPasswordChange:** A Boolean variable indicating whether the server should allow the client to change the client password after it has expired. This variable is initialized as part of EAP-CHAP method configuration and is used as specified in section 3.3.5.2.

The server maintains the current state of the authentication in an integer variable called **currentState**. The **currentState** variable is initialized when the server starts the EAP-CHAP authentication, and remains valid until authentication is completed. At any point in time, the **currentState** variable can have one of the following values, each one representing the current state of the server.

- EAP\_CHAP\_CHALLENGE\_SENT
- EAP CHAP SUCCESS REQUEST SENT
- EAP\_CHAP\_FAILURE\_REQUEST\_SENT
- EAP\_CHAP\_CHANGE\_PASSWORD\_SENT

20 / 35

[MS-CHAP] - v20140124

Extensible Authentication Protocol Method for Microsoft Challenge Handshake Authentication Protocol (CHAP)

Copyright © 2014 Microsoft Corporation.

- EAP\_CHAP\_SUCCESS
- EAP\_CHAP\_FAILED

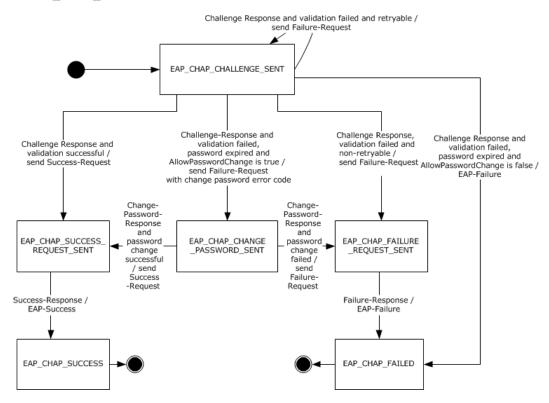


Figure 4: EAP-CHAP server state machine

#### **3.3.2 Timers**

The Extensible Authentication Protocol Method for Microsoft CHAP relies on the timers in the Extensible Authentication Protocol (EAP) [RFC3748], for EAP server. See section 3.1.2.

#### 3.3.3 Initialization

The Extensible Authentication Protocol Method for Microsoft CHAP is initialized on the EAP server when it is invoked by EAP as an authentication method. This initialization occurs when an EAP-enabled protocol (such as RADIUS [RFC2865]) invokes EAP. The EAP server responds with EAP-CHAP, and the peer performs an EAP-CHAP negotiation. After the transport layer indicates to initiate an authentication, the server prepares a Challenge-Request packet, and sends it to the peer. The **currentState** variable is initialized to EAP\_CHAP\_CHALLENGE\_SENT, and the Challenge sent in the Challenge-Request message is assigned to **AuthenticatorChallenge**.

## 3.3.4 Higher-Layer Triggered Events

The Extensible Authentication Protocol Method for Microsoft CHAP is initialized on the EAP server when it is invoked by EAP as an authentication method. This occurs when an EAP-enabled protocol, such as RADIUS [RFC2865], invokes EAP. The EAP server proposes the use of the Extensible Authentication Protocol Method for Microsoft CHAP by sending a Challenge-Request message to the peer.<5>

21 / 35

[MS-CHAP] — v20140124

Extensible Authentication Protocol Method for Microsoft Challenge Handshake Authentication Protocol (CHAP)

Copyright © 2014 Microsoft Corporation.

# 3.3.5 Message Processing Events and Sequencing Rules

#### 3.3.5.1 General Packet Validation

When receiving a packet, the EAP-CHAP server MUST validate that the packet conforms to the syntax as specified in <a href="Message Syntax (section 2.2">Message Syntax (section 2.2)</a>. If an invalid packet is received, it MUST be discarded.

## 3.3.5.2 Received Challenge-Response Packet

If the currentState variable is set to EAP\_CHAP\_CHALLENGE\_SENT, then:

- Obtain the Username and PeerChallenge from the embedded MSCHAPv2 <u>Challenge-Response</u> packet.
- Obtain the user (specified by **Username**) **Password** using an implementation-specific mechanism.
- Validate the embedded MSCHAPv2 Challenge-Response packet, as specified in [RFC2759] section
   4.
- If the validation is successful, then:
  - Prepare a Success-Request packet which embeds the resulting MSCHAPv2 Success packet, and send it to the peer.
  - Set currentState to EAP\_CHAP\_SUCCESS\_REQUEST\_SENT.
- If the validation fails due to an expired password and <u>AllowPasswordChange</u> is true, then:
  - Prepare a Failure-Request packet that embeds the MSCHAPv2 Failure packet with the R bit set to zero and the corresponding validation error, and send it to the peer.
  - Obtain the **AuthenticatorChallenge** from the Failure-Request packet.
  - Set currentState to EAP\_CHAP\_CHANGE\_PASSWORD\_SENT.
- If the validation fails due to an expired password and AllowPasswordChange is false, then:
  - Prepare an **EAP Failure packet** and send it to the peer.
  - Set currentState to EAP\_CHAP\_FAILED.
- If the validation fails due to authentication failure ([RFC2759] section 6) and the **RetryCount** datum is nonzero, then:
  - Prepare a Failure-Request packet which embeds the MSCHAPv2 Failure packet with R bit set to one and the corresponding validation error, and send it to the peer.
  - Decrement the RetryCount datum by one.
  - Obtain the AuthenticatorChallenge from the Failure-Request packet.
  - Leave currentState set at EAP CHAP CHALLENGE SENT.
- If the validation fails because on an authentication failure ([RFC2759] section 6) and the RetryCount datum is zero, then:

- Prepare a Failure-Request packet which embeds the MSCHAPv2 Failure packet with the R bit set to zero and the corresponding validation error, and send it to the peer.
- Set currentState to EAP\_CHAP\_FAILURE\_REQUEST\_SENT.

If the **currentState** variable is not set to EAP\_CHAP\_CHALLENGE\_SENT, the packet is ignored.

## 3.3.5.3 Received Success-Response Packet

If the **currentState** variable is set to EAP\_CHAP\_SUCCESS\_REQUEST\_SENT, then:

- Prepare an EAP Success packet, and send it to the peer.
- Obtain a <u>Master Session Key (section 3.1.5.1)</u> using AuthenticatorChallenge, PeerChallenge, Username, and Password.
- Trigger the transport layer with the authentication result as Success, and pass the Master Session Key to the transport layer.
- Set currentState to EAP\_CHAP\_SUCCESS.

If the **currentState** variable is not set to EAP\_CHAP\_SUCCESS\_REQUEST\_SENT, the packet is ignored.

## 3.3.5.4 Received Change-Password-Response Packet

If the **currentState** variable is set to EAP\_CHAP\_CHANGE\_PASSWORD\_SENT, then:

- Obtain **PeerChallenge** from the embedded MSCHAPv2 Change-Password-Response packet.
- Validate the embedded MSCHAPv2 Change-Password-Response packet, as specified in [RFC2759] section 7.
- If the validation is successful, then:
  - Obtain the new Password from the embedded MSCHAPv2 Change-Password-Response packet.
  - Prepare a Success-Request packet which embeds the MSCHAPv2 Success-Request packet, and send it to the peer.
  - Set currentState to EAP\_CHAP\_SUCCESS\_REQUEST\_SENT.
- If the validation fails, then:
  - Prepare a Failure-Request packet which embeds the MSCHAPv2 Failure packet that corresponds to the validation error, and send it to the peer.
  - Set currentState to EAP\_CHAP\_FAILURE\_REQUEST\_SENT.

If the **currentState** variable is not set to EAP\_CHAP\_CHANGE\_PASSWORD\_SENT, the packet is ignored.

## 3.3.5.5 Received Failure-Response Packet

If the **currentState** variable is set to EAP\_CHAP\_FAILURE\_REQUEST\_SENT, then:

Prepare an EAP Failure packet, and send it to the peer.

23 / 35

[MS-CHAP] - v20140124

Extensible Authentication Protocol Method for Microsoft Challenge Handshake Authentication Protocol (CHAP)

Copyright © 2014 Microsoft Corporation.

• Set **currentState** to EAP\_CHAP\_FAILED.

If the **currentState** variable is not set to EAP\_CHAP\_FAILURE\_REQUEST\_SENT, the packet is ignored.

## 3.3.6 Timer Events

See section 3.1.6.

# 3.3.7 Other Local Events

None.

# 4 Protocol Examples

This section presents examples of messages exchanged between a peer and an EAP server during the course of various authentication scenarios. Initial EAP Identity exchanges and a pass-through authenticator are not shown in the examples. EAP-Success and EAP-Failure messages are shown to indicate the status of the authentication.

#### 4.1 Successful Mutual Authentication

This example shows a peer and an EAP server successfully using Extensible Authentication Protocol Method for Microsoft CHAP messages for **mutual authentication**.

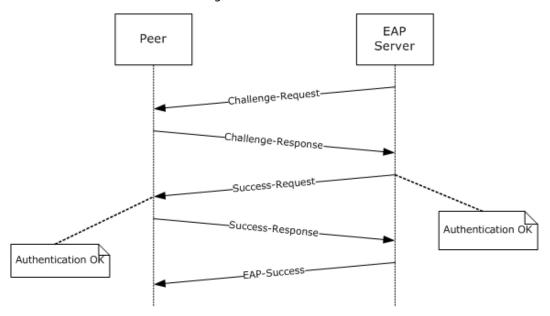


Figure 5: Peer and EAP server using successful mutual authentication

# 4.2 Failure Scenario with Retry

This example shows an authentication failure that was then retried, a subsequent authentication failure, and the EAP server terminating the authentication procedure.

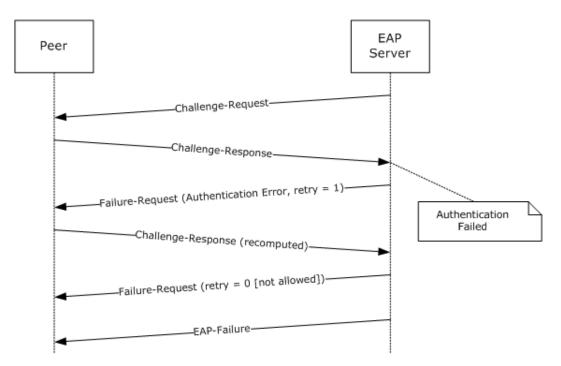


Figure 6: Authentication failure with retry that also fails

## 4.3 Failure Scenario with No Retry

This example shows an EAP server terminating the authentication procedure when a non-retryable error occurs. The EAP server is not allowed to transmit a Failure-Request message.

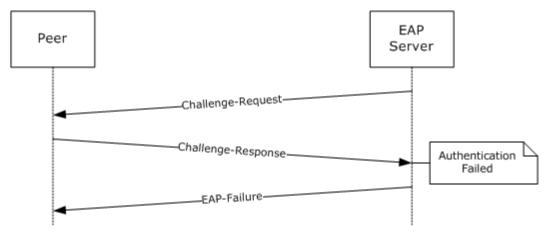


Figure 7: Authentication failure with no retry allowed

# 4.4 Failure Scenario with No Retry Followed by a Failure-Response

This example shows an EAP server transmitting a Failure-Request message on a non-retryable error. It also shows the peer responding with a Failure-Response message before the EAP server terminates the authentication procedure.

26 / 35

[MS-CHAP] - v20140124

Extensible Authentication Protocol Method for Microsoft Challenge Handshake Authentication Protocol (CHAP)

Copyright © 2014 Microsoft Corporation.

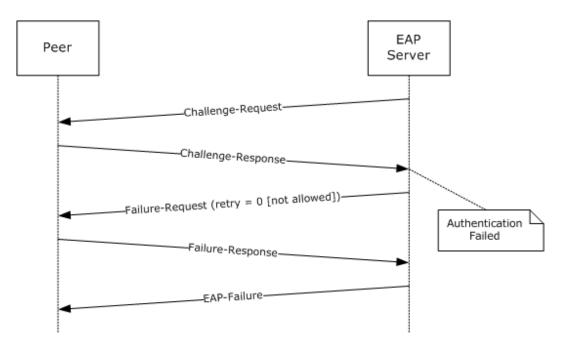


Figure 8: Failure scenario with no retry followed by a Failure-Response

# 4.5 Success Scenario with Change-Password-Response

This example shows a successful password change when the EAP server sends an expired password indication to the peer. Before sending such an indication, the EAP server checks the local policy to see if a password change is allowed. The peer collects a new password by invoking the user interface, and it sends a Change-Password-Response message to the EAP server.

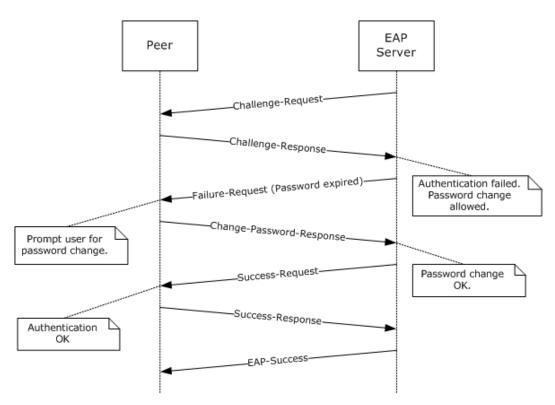


Figure 9: Success scenario with Change-Password-Response

# 4.6 Success Scenario on Retry After Challenge-Response Is Recomputed

This example shows the successful retry of an authentication after an attempt has failed. The EAP server sends a retryable failure indication to the peer. The peer recomputes the MSCHAPv2 response, possibly after invoking the user interface to collect the user password again.

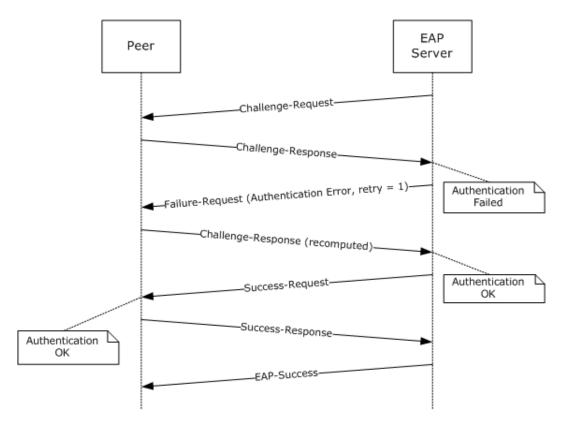


Figure 10: Success scenario on retry after Challenge-Response is recomputed

## 4.7 Authentication Failure at the Peer

This example shows a mutual authentication scenario in which the EAP server fails authentication at the peer.

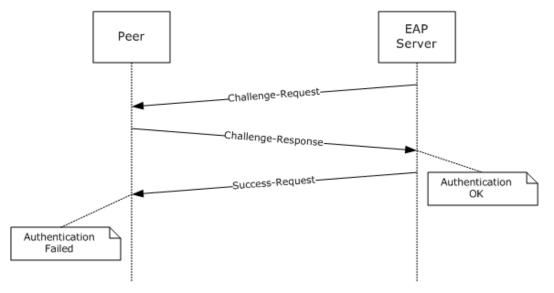


Figure 11: Authentication failure at the peer

29 / 35

[MS-CHAP] - v20140124

Extensible Authentication Protocol Method for Microsoft Challenge Handshake Authentication Protocol (CHAP)

Copyright © 2014 Microsoft Corporation.

# **5** Security

# **5.1 Security Considerations for Implementers**

Running MSCHAPv2 as an EAP method has the same security considerations as running it without EAP.

Using the terminology of the Extensible Authentication Protocol (EAP) (see [RFC3748] section 7.2.1), the security claims of this specification are shown in the following table.

Authentication mechanism	Password
CipherSuite negotiation	No
Mutual authentication	Yes
Integrity protection	Yes
Replay protection	Yes
Confidentiality	No
Key derivation	Yes
Key strength	Depends on password policy.
Dictionary attack protection	No
Fast reconnect	No
Cryptographic binding	N/A
Session independence	Depends on password policy.
Fragmentation	No
Channel binding	No

# **5.2 Index of Security Parameters**

Security parameter	Section
Challenge	See [RFC2759] section 3.
Peer-Challenge	See [RFC2759] section 4.

# 6 Appendix A: Product Behavior

The information in this specification is applicable to the following Microsoft products or supplemental software. References to product versions include released service packs:

- Windows NT operating system
- Windows 2000 operating system
- Windows Server 2003 operating system
- Windows XP operating system
- Windows Vista operating system
- Windows Server 2008 operating system
- Windows 7 operating system
- Windows Server 2008 R2 operating system
- Windows 8 operating system
- Windows Server 2012 operating system
- Windows 8.1 operating system
- Windows Server 2012 R2 operating system

Exceptions, if any, are noted below. If a service pack or Quick Fix Engineering (QFE) number appears with the product version, behavior changed in that service pack or QFE. The new behavior also applies to subsequent service packs of the product unless otherwise specified. If a product edition appears with the product version, behavior is different in that product edition.

Unless otherwise specified, any statement of optional behavior in this specification that is prescribed using the terms SHOULD or SHOULD NOT implies product behavior in accordance with the SHOULD or SHOULD NOT prescription. Unless otherwise specified, the term MAY implies that the product does not follow the prescription.

- <1> Section 2.2: On an EAP server, Windows initializes the EAP Identifier to zero for the first EAP identity request packet of an EAP session (as specified in [RFC3748]). From here on, for all the subsequent EAP Request messages, the Identifier is incremented by one. The peer uses the same identifier it received in the request packet for the EAP response packet (as specified in [RFC3748]).
- <2> Section 3.2.3: On a peer, Windows maintains a configuration that specifies whether the Extensible Authentication Protocol Method for Microsoft CHAP is to be used.
- <3> Section 3.2.4: On a peer, Windows invokes a user interface to accept the credentials from the user, and if they are provided, message processing continues. Trigger the transport layer with the authentication result as Failed, if the user cancels the authentication.
- <4> Section 3.2.5.2: On a peer, Windows invokes a user interface to accept the credentials from the user, and if they are provided, message processing continues. Trigger the transport layer with the authentication result as Failed, if the user cancels the authentication.

<5> Section 3.3.4: On an EAP server, Windows maintains a list of configured EAP methods that are supported and determines if the Extensible Authentication Protocol Method for Microsoft CHAP is supported.

<6> Section 3.3.5.2: On a server, when validation fails, Windows sends an EAP Failure packet.

<7> Section 3.3.5.4: On a server, when validation fails, Windows sends an EAP Failure packet.

7	Change Tracking
	No table of changes is available. The document is either new or has had no changes since its last release.

# 8 Index

Abstract data model peer (section 3.1.1 14, section 3.2.1 16) server (section 3.1.1 14, section 3.3.1 20) Applicability statement 11  C Capability negotiation 11 Change tracking 33  D Data model - abstract peer (section 3.1.1 14, section 3.2.1 16) server (section 3.1.1 14, section 3.2.1 16) server (section 3.1.1 14, section 3.2.1 16) server (section 3.1.1 14, section 3.3.1 20) Details - overview 14  E E Examples failure scenario authentication at the peer 29 no retry 750 no retry 76lowed by Failure-Response 26 retry 25 success scenario Change-Password-Response 27 mutual authentication 25 retry after Challenge-Response recomputed 28  F F Failure scenario authentication at the peer example 29 no retry (section 3.1.4 15, section 3.2.4 17) server (section 3.1.4 15, section 3.2.4 17) server (section 3.1.4 15, section 3.3.4 21)  G G Glossary 7  H H Higher-layer triggered events peer (section 3.1.4 15, section 3.3.4 21)  I tooal events peer (section 3.1.7 16, section 3.2.7 20) server (section 3.1.7 16, section 3.2.1 70) server (section 3.1.7 16, section 3.2.1 70) server (section 3.1.7 16, section 3.2.1 70) server (section 3.1.7 16, section 3.2.1 16) server (section 3.1.7 16, section 3.2.1 20)  EAP Failure packet - received 18 EAP Failure packet - received 19 Failure-Request packet - received 19 Failure-Request packet - received 19 Server (section 3.1.4 16, section 3.2.1 16) server (challenge-Request packet - received 18  Message processing peer Challenge-Request packet - received 18 EAP Failure packet validation 15 server (challenge-Request packet - received 19 Failure-Request packet - received 19 server (challenge-Request packet - received 19 server (section 3.1.4 16, section 3.2.1 16) server (challenge-Request packet - received 19 Failure-Request packet - received 19 Server (section 3.1.4 15, section 3.2.1 17) server (section 3.1.1 14, section 3.2.1 17) server (section 3.1.1 14, section 3.2.1 17) initialization (section 3.1.1 14, section 3.2.3 17) initialization (section 3.1.3 14, section 3.2.3 17)	A	peer ( <u>section 3.1.3</u> 14, <u>section 3.2.3</u> 17)
peer (section 3.1.1 14, section 3.3.1 20) Applicability statement 11  C Capability negotiation 11 Change tracking 33  D Data model - abstract peer (section 3.1.1 14, section 3.2.1 16) server (section 3.1.1 14, section 3.2.1 16) server (section 3.1.1 14, section 3.2.1 16) server (section 3.1.1 14, section 3.3.1 20) Datain so verview 14  E  E Examples failure scenario authentication at the peer 29 no retry 26 no retry followed by Failure-Response 26 retry 25 overview 25 success scenario Change-Password-Response packet - received 18 server Challenge-Response packet - received 18 username 16 server Challenge-Response packet - received 22 Change-Password-Response packet - received 23 ageneral packet validation 12 failure scenario authentication at the peer example 29 no retry followed by Failure-Response recomputed 28  F Failure scenario authentication at the peer example 29 no retry clouded by Failure-Response example 26 retry example 26 no retry followed by Failure-Response example 26 retry example 27 fields - vendor-extensible 11  G G Giossary 7  H  Higher-layer triggered events peer (section 3.1.4 15, section 3.2.4 17) server (section 3.1.4 15, section 3.2.4 17) intilialization (section 3.1.1 14, section 3.2.3 17) local events (section 3.1.1 14, section 3.2.2 20) message processing peer (section 3.1.2 16, section 3.2.7 20) server (section 3.1.2 16, section 3.2.7 20)  M  Message processing peer (challenge-Request packet - received 18 EAP Failure packet validation 18 Master Session Rev (MSK) derivation 15 overview 15 Success-Response packet - received 22 Change-Password-Response packet - received 23 ageneral packet validation 22 Master Session Rev (MSK) derivation 15 overview 15 Success-Response packet - received 21 Tansport 12  N Normative references 8  P P Parameters - security index 30 Peer abstract data model (section 3.1.1 14, section 3.2.1 16) infiliar-layer triggered events (section 3.1.2 15, section 3.2.2 20) message processing challenge-Response packet - received 18 EAP Failure packet validation 18  N Nor	Abstract data model	server (section 3.1.3 14, section 3.3.3 21)
Local events  Capability negotiation 11 Change tracking 33  D  Data model - abstract peer (section 3.1.1 14, section 3.2.1 16) server (section 3.1.1 14, section 3.3.1 20) Details - overview 14  E  E  Examples failure scenario authentication at the peer 29 no retry 76 lowed by Failure-Response 26 retry 25 overview 25 success scenario Change-Password-Response 27 mutual authentication 25 retry after Challenge-Response packet - received 18 server  Saliure scenario authentication at the peer 29 no retry 4fter Challenge-Response recomputed 28  F  Failure scenario authentication at the peer example 29 no retry after Challenge-Response example 26 retry example 25 Fields - vendor-extensible 11  G  Giossary 7  H  Higher-layer triggered events peer (section 3.1.4 15, section 3.2.4 17) server (section 3.1.4 15, section 3.3.4 21)  Implementer - security considerations 30 Index of security parameters 3  Local events peer (section 3.1.7 16, section 3.2.7 20) server (section 3.1.7 16, section 3.2.7 20) server (section 3.1.1 16, section 3.2.1 16) server (section 3.1.1 14, section 3.2.2 17) initialization (section 3.1.1 14, section 3.2.2 17) incomative references 8  Local events  M  Message processing peer Challenge-Request packet - received 18 EAP Failure packet - received 19 general packet validation 18 Master Session Key (MSK) derivation 15 overview 15 Success-Response packet - received 22 Change-Password-Response packet - received 23 general packet validation 22 Master Session Key (MSK) derivation 15 overview 15 Success-Response packet - received 23 general packet validation 22 Thange-Password-Response packet - received 23 general packet validation 22 Thange-Password-Response packet - received 23 general packet validation 22 Thange-Password-Response packet - received 23 general packet validation 22 Thange-Password-Response packet - received 23 general packet validation 22 Thange-Password-Response packet - received 23 general packet validation 22 Thange-Password-Response packet - received 23 general packet validation 22 Thang	peer ( <u>section 3.1.1</u> 14, <u>section 3.2.1</u> 16) server ( <u>section 3.1.1</u> 14, <u>section 3.3.1</u> 20)	
Capability negotiation 11 Change tracking 33  M  Message processing peer (section 3.1.7 16, section 3.3.7 24)  Message processing peer (section 3.1.1 14, section 3.3.1 20) Data model - abstract peer (section 3.1.1 14, section 3.3.1 20) Details - overview 14  E  Examples failure scenario     authentication at the peer 29     no retry 26     no retry followed by Failure-Response 26     retry 25     success scenario     Change-Password-Response 27     mutual authentication 25     success scenario     authentication at the peer example 29     no retry followed by Failure-Response example 26     retry 26     no retry followed by Failure-Response 27     mutual authentication 25     retry after Challenge-Response recomputed 28  F  Failure scenario     authentication at the peer example 29     no retry followed by Failure-Response example 26     retry example 25 Fields - vendor-extensible 11  G  G  Glossary 7  H  Higher-layer triggered events     peer (section 3.1.4 15, section 3.2.4 17)     server (section 3.1.4 15, section 3.3.4 21)  II  II  II  II  II  II  J  J  J  J  J	Applicability statement 11	Local events
Data model - abstract peer (section 3.1.1 14, section 3.2.1 16) server (section 3.1.1 14, section 3.3.1 20) Details - overview 14  E  Examples failure scenario authentication at the peer 29 no retry 26 no retry 726 no retry 76lowed by Failure-Response 26 retry 25 success scenario Change-Password-Response 27 mutual authentication 25 retry after Challenge-Response recomputed 28  F  Failure scenario authentication at the peer example 26 no retry followed by Failure-Response example 26 retry example 25 Fields - vendor-extensible 11  G  G  Glossary 7  H  H  H  H  H  H  H  Higher-layer triggered events peer (section 3.1.4 15, section 3.3.4 21) server (section 3.1.4 15, section 3.3.4 21) Inplementer - security considerations 30 Index of security parameters 30 Informative references 8  Message processing peer Challenge-Request packet - received 18 EAP Failure packet validation 18 Master Session Key (MSK) derivation 15 overview 15 Success-Response packet - received 22 Change-Password-Response packet - received 23 general packet validation 22 Master Session Key (MSK) derivation 15 overview 15 Success-Response packet - received 23 general packet validation 22 Master Session Key (MSK) derivation 15 overview 15 Success-Response packet - received 23 general packet validation 22 Master Session Key (MSK) derivation 15 overview 15 Success-Response packet - received 23 general packet validation 22 Master Session Key (MSK) derivation 15 overview 15 Success-Response packet - received 23 general packet validation 22 Master Session Key (MSK) derivation 15 overview 15 Success-Response packet - received 23 general packet validation 22 Master Session Key (MSK) derivation 15 overview 15 Success-Response packet - received 23 general packet validation 22 Master Session Key (MSK) derivation 15 overview 15 Success-Response packet - received 20  Normative references 8  P  Parameters - security index 30 Peer abstract data model (section 3.1.1 14, section 3.2.1 16) higher-layer triggered events (section 3.1.3 14, section 3.2.2 17) initializati	C	peer ( <u>section 3.1.7</u> 16, <u>section 3.2.7</u> 20)
Data model - abstract peer (section 3.1.1 14, section 3.2.1 16) server (section 3.1.1 14, section 3.3.1 20) Details - overview 14  E  E  Examples failure scenario authentication at the peer 29 no retry 26 no retry followed by Failure-Response 26 retry 25 overview 25 success scenario Change-Password-Response 27 mutual authentication 25 retry after Challenge-Response recomputed 28  F  Failure scenario authentication at the peer example 29 no retry (followed by Failure-Response recomputed 28)  F  Failure scenario authentication at the peer example 29 no retry vexample 25 retry after Challenge-Response example 26 rore retry consideration 25 Felids - vendor-extensible 11  G  G  Glossary 7  H  Higher-layer triggered events peer (section 3.1.4 15, section 3.2.4 17) server (section 3.1.4 15, section 3.3.4 21)  II  II  II  II  II  II  II  II  II		М
Data model - abstract peer (section 3.1.1 14, section 3.2.1 16) server (section 3.1.1 14, section 3.3.1 20) Details - overview 14  E  Examples failure scenario authentication at the peer 29 no retry 26 no retry 26 no retry followed by Failure-Response 26 retry 25 overview 25 success scenario Change-Password-Response 27 mutual authentication 25 retry after Challenge-Response recomputed 28  F  Failure scenario authentication at the peer example 29 no retry example 26 no retry followed by Failure-Response 27 mutual authentication 25 retry after Challenge-Response recomputed 28  F  Failure scenario authentication at the peer example 29 no retry example 25 Fields - vendor-extensible 11  G  G  Glossary 7  H  Higher-layer triggered events peer (section 3.1.4 15, section 3.2.4 17) server (section 3.1.4 15, section 3.3.4 21) II  Implementer - security considerations 30 Index of security parameters 30 Informative references 8  Challenge-Request packet - received 19 Failure-Request packet - received 18 Username 16  Server Challenge-Request packet - received 23 Jeers allure-Response packet - received 23 Jeers al	D	
Examples failure scenario authentication at the peer 29 no retry 26 no retry followed by Failure-Response 26 retry 25 overview 25 success scenario Change-Password-Response 27 mutual authentication 25 retry after Challenge-Response recomputed 28  Failure scenario authentication at the peer example 29 no retry followed by Failure-Response recomputed 28  Failure scenario authentication at the peer example 29 no retry example 26 no retry followed by Failure-Response example 26 retry example 25 Fields - vendor-extensible 11  G G Glossary 7  H H Higher-layer triggered events peer (section 3.1.4 15, section 3.2.4 17) server (section 3.1.4 15, section 3.3.4 21)  I I Inplementer - security considerations 30 Index of security parameters 30 Informative references 8  Master Session Key (MSK) derivation 15 success-Response packet - received 22 Change-Password-Response packet - received 23 general packet validation 22 Master Session Key (MSK) derivation 15 server Challenge-Response packet - received 23 general packet validation 22 Master Session Key (MSK) derivation 15 server Challenge-Response packet - received 23 general packet validation 22 Master Session Key (MSK) derivation 15 server Challenge-Response packet - received 23 general packet validation 22 Master Session Key (MSK) derivation 15 server Challenge-Response packet - received 23 general packet validation 22 Master Session Key (MSK) derivation 15 server Challenge-Response packet - received 23 general packet validation 22 Master Session Key (MSK) derivation 15 server Challenge-Response packet - received 23 general packet validation 22 Master Session Key (MSK) derivation 15 server Challenge-Response packet - received 23 general packet validation 22 Master Session Key (MSK) derivation 15 server Challenge-Response packet - received 27  Master Session Key (MSK) derivation 15 server Challenge-Response packet - received 27  Master Session Key (MSK) derivation 15 server Challenge-Response packet - received 27  Master Session Key (MSK) derivation 15 server Challenge-Respon	peer ( <u>section 3.1.1</u> 14, <u>section 3.2.1</u> 16) server ( <u>section 3.1.1</u> 14, <u>section 3.3.1</u> 20)	Challenge-Request packet - received 18 EAP Failure packet - received 20 EAP Success packet - received 19 Failure-Request packet - received 19
Examples failure scenario authentication at the peer 29 no retry 26 no retry 25 overview 25 success scenario Change-Password-Response 27 mutual authentication 25 retry after Challenge-Response recomputed 28  F Failure scenario authentication at the peer example 29 no retry followed by Failure-Response recomputed 28  F Failure scenario authentication at the peer example 29 no retry example 26 no retry followed by Failure-Response example 26 for retry example 25 Fields - vendor-extensible 11  G G Glossary 7  H H Higher-layer triggered events peer (section 3.1.4 15, section 3.3.4 17) server (section 3.1.4 15, section 3.3.4 21) I mplementer - security considerations 30 Index of security parameters 30 Informative references 8  Success-Request packet - received 22 Change-Password-Response packet - received 23 ageneral packet validation 22 Change-Password-Response packet - received 23 ageneral packet validation 22 Master Session Key (MSK) derivation 15 overview 15 Success-Response packet - received 23 username 16  Messages syntax 12 transport 12  N Normative references 8  P P Parameters - security index 30 Peer abstract data model (section 3.1.1 14, section 3.2.1 16) higher-layer triggered events (section 3.1.4 15, section 3.2.4 17) initialization (section 3.1.3 14, section 3.2.7 20) message processing Challenge-Response packet - received 28  Salure-Response packet - received 28  Challenge-Response packet - received 28  Salure-Response packet - received 28  Salure-Response packet - received 23  ageneral packet validation 22  Master Session Key (MSK) derivation 15 overview 15  Success-Response packet - received 23  username 16  Messages Syntax 12 transport 12  N Normative references 8  P Parameters - security index 30  peer abstract data model (section 3.1.1 14, section 3.2.1 16) higher-layer triggered events (section 3.1.2 16, section 3.2.7 20) message processing Challenge-Request packet - received 20	E	Master Session Key (MSK) derivation 15
no retry 26 no retry followed by Failure-Response 26 retry 25 overview 25 success scenario Change-Password-Response 27 mutual authentication 25 retry after Challenge-Response recomputed 28  F  Fillure scenario authentication at the peer example 29 no retry example 26 retry example 25 Fields - vendor-extensible 11  G  Glossary 7  H  H  Higher-layer triggered events peer (section 3.1.4 15, section 3.2.4 17) server (section 3.1.4 15, section 3.3.4 21)  I  I  I  I  I  I  I  I  I  I  I  I  I	failure scenario	Success-Request packet - received 18
success scenario Change-Password-Response 27 mutual authentication 25 retry after Challenge-Response recomputed 28  F  Failure scenario authentication at the peer example 29 no retry example 26 no retry followed by Failure-Response example 26 retry example 25 Fields - vendor-extensible 11  G  Glossary 7  H  Higher-layer triggered events peer (section 3.1.4 15, section 3.2.4 17) server (section 3.1.4 15, section 3.3.4 21)  I  I  Implementer - security considerations 30 Index of security parameters 30 Informative references 8  general packet validation 22 Master Session Key (MSK) derivation 15 overview 15 Success-Response packet - received 23 username 16  Messages Syntax 12 transport 12  N  Normative references 8  P  Parameters - security index 30 Peer abstract data model (section 3.1.1 14, section 3.2.1 16) higher-layer triggered events (section 3.1.2 17) server (section 3.1.4 15, section 3.2.4 17) initialization (section 3.1.3 14, section 3.2.3 17) local events (section 3.1.7 16, section 3.2.7 20) message processing Challenge-Request packet - received 18 EAP Failure packet - received 20	no retry 26 no retry followed by Failure-Response 26 retry 25	<u>Challenge-Response packet - received</u> 22 <u>Change-Password-Response packet - received</u> 23
Failure scenario authentication at the peer example 29 no retry example 26 no retry example 25 Fields - vendor-extensible 11  G  G  Glossary 7  H  Parameters - security index 30 Peer Abstract data model (section 3.1.1 14, section 3.2.1 16) server (section 3.1.4 15, section 3.3.4 21) server (section 3.1.4 15, section 3.3.4 21) Implementer - security considerations 30 Index of security parameters 30 Informative references 8  Normative references 8  Normative references 8  P  Parameters - security index 30 Peer Abstract data model (section 3.1.1 14, section 3.2.1 16) higher-layer triggered events (section 3.1.4 15, section 3.2.4 17) initialization (section 3.1.3 14, section 3.2.7 16) section 3.2.4 17) initialization (section 3.1.7 16, section 3.2.7 20) message processing Challenge-Request packet - received 18 EAP Failure packet - received 20	success scenario <u>Change-Password-Response</u> 27 <u>mutual authentication</u> 25	general packet validation 22  Master Session Key (MSK) derivation 15  overview 15
Failure scenario authentication at the peer example 29 no retry example 26 no retry followed by Failure-Response example 26 retry example 25 Fields - vendor-extensible 11  G G Overview (synopsis) 8  Glossary 7  P H Parameters - security index 30 Peer abstract data model (section 3.1.1 14, section 3.2.1 16) server (section 3.1.4 15, section 3.2.4 17) server (section 3.1.4 15, section 3.3.4 21) Implementer - security considerations 30 Index of security parameters 30 Informative references 8  N Normative references 8		<u>username</u> 16
authentication at the peer example 29 no retry example 26 no retry followed by Failure-Response example 26 retry example 25 Fields - vendor-extensible 11   G  G  Glossary 7  H  Higher-layer triggered events peer (section 3.1.4 15, section 3.2.4 17) server (section 3.1.4 15, section 3.3.4 21)  I  I  I  I  I  I  I  I  I  I  I  I  I		syntax 12
G  Goverview (synopsis) 8  Glossary 7  P  Higher-layer triggered events peer (section 3.1.4 15, section 3.2.4 17) server (section 3.1.4 15, section 3.3.4 21)  I  I  I  Implementer - security considerations 30 Index of security parameters 30 Informative references 8  Overview (synopsis) 8  P  Parameters - security index 30 Peer abstract data model (section 3.1.1 14, section 3.2.1 16) higher-layer triggered events (section 3.1.2 15, section 3.2.4 17) initialization (section 3.1.3 14, section 3.2.3 17) local events (section 3.1.7 16, section 3.2.7 20) message processing Challenge-Request packet - received 18 EAP Failure packet - received 20	authentication at the peer example 29 no retry example 26 no retry followed by Failure-Response example	N
H  Higher-layer triggered events peer (section 3.1.4 15, section 3.2.4 17) server (section 3.1.4 15, section 3.3.4 21)  I  I  I  I  I  I  I  I  I  I  I  I  I		0
Higher-layer triggered events peer (section 3.1.4 15, section 3.2.4 17) server (section 3.1.4 15, section 3.3.4 21)  I I I I I I I I I I I I I I I I I I	G	Overview (synopsis) 8
Higher-layer triggered events  peer (section 3.1.4 15, section 3.2.4 17)  server (section 3.1.4 15, section 3.3.4 21)  I  I  I  I  I  I  I  I  I  I  I  I  I	Glossary 7	Р
peer (section 3.1.4 15, section 3.2.4 17) server (section 3.1.4 15, section 3.3.4 21)  I  I  I  I  I  I  I  I  I  I  I  I  I	н	
I initialization (section 3.1.3 14, section 3.2.3 17) local events (section 3.1.7 16, section 3.2.7 20) Implementer - security considerations 30 Index of security parameters 30 Informative references 8  initialization (section 3.1.3 14, section 3.2.3 17) local events (section 3.1.7 16, section 3.2.7 20)  message processing Challenge-Request packet - received 18  EAP Failure packet - received 20	peer ( <u>section 3.1.4</u> 15, <u>section 3.2.4</u> 17)	3.2.1 16) higher-layer triggered events (section 3.1.4 15,
<u>Informative references</u> 8 <u>EAP Failure packet - received</u> 20	Implementer - security considerations 30	initialization ( <u>section 3.1.3</u> 14, <u>section 3.2.3</u> 17) local events ( <u>section 3.1.7</u> 16, <u>section 3.2.7</u> 20) message processing
	<u>Informative references</u> 8	EAP Failure packet - received 20

34 / 35

[MS-CHAP] — v20140124

Extensible Authentication Protocol Method for Microsoft Challenge Handshake Authentication Protocol (CHAP)

Copyright © 2014 Microsoft Corporation.

Failure-Request packet - received 19	local events ( <u>section 3.1.7</u> 16, <u>section 3.3.7</u> 24)
general packet validation 18	message processing
Master Session Key (MSK) derivation 15	<u>Challenge-Response packet - received</u> 22
overview 15	<u>Change-Password-Response packet - received</u>
Success-Request packet - received 18	23
<u>username</u> 16	Failure-Response packet - received 23
overview (section 3.1 14, section 3.2 16)	general packet validation 22
sequencing rules	Master Session Key (MSK) derivation 15
<u>Challenge-Request packet - received</u> 18	overview 15
EAP Failure packet - received 20	Success-Response packet - received 23
EAP Success packet - received 19	<u>username</u> 16
Failure-Request packet - received 19	overview (section 3.1 14, section 3.3 20)
general packet validation 18	sequencing rules
Master Session Key (MSK) derivation 15	<u>Challenge-Response packet - received</u> 22
<u>overview</u> 15	<u>Change-Password-Response packet - received</u>
Success-Request packet - received 18	23
username 16	Failure-Response packet - received 23
timer events ( <u>section 3.1.6</u> 16, <u>section 3.2.6</u> 20)	general packet validation 22
timers ( <u>section 3.1.2</u> 14, <u>section 3.2.2</u> 17)	Master Session Key (MSK) derivation 15
Preconditions 10	overview 15
Prerequisites 10	Success-Response packet - received 23
Product behavior 31	username 16
_	timer events ( <u>section 3.1.6</u> 16, <u>section 3.3.6</u> 24)
R	timers ( <u>section 3.1.2</u> 14, <u>section 3.3.2</u> 21)
	Standards assignments 11
References	Success scenario
informative 8	Change-Password-Response example 27
normative 8	mutual authentication example 25
Relationship to other protocols 10	retry after Challenge-Response recomputed
	example 28
S	<u>Syntax – message</u> 12
Security	т
Security implementer considerations 30	Т
implementer considerations 30	-
implementer considerations 30 parameter index 30	Timer events
implementer considerations 30 parameter index 30 Sequencing rules	Timer events peer (section 3.1.6 16, section 3.2.6 20)
implementer considerations 30 parameter index 30 Sequencing rules peer	Timer events peer ( <u>section 3.1.6</u> 16, <u>section 3.2.6</u> 20) server ( <u>section 3.1.6</u> 16, <u>section 3.3.6</u> 24)
implementer considerations 30 parameter index 30 Sequencing rules peer Challenge-Request packet - received 18	Timer events peer (section 3.1.6 16, section 3.2.6 20) server (section 3.1.6 16, section 3.3.6 24) Timers
implementer considerations 30 parameter index 30 Sequencing rules peer Challenge-Request packet - received 18 EAP Failure packet - received 20	Timer events  peer (section 3.1.6 16, section 3.2.6 20)  server (section 3.1.6 16, section 3.3.6 24)  Timers  peer (section 3.1.2 14, section 3.2.2 17)
implementer considerations 30 parameter index 30  Sequencing rules peer Challenge-Request packet - received 18 EAP Failure packet - received 20 EAP Success packet - received 19	Timer events peer (section 3.1.6 16, section 3.2.6 20) server (section 3.1.6 16, section 3.3.6 24) Timers peer (section 3.1.2 14, section 3.2.2 17) server (section 3.1.2 14, section 3.3.2 21)
implementer considerations 30 parameter index 30  Sequencing rules peer Challenge-Request packet - received 18 EAP Failure packet - received 20 EAP Success packet - received 19 Failure-Request packet - received 19	Timer events peer (section 3.1.6 16, section 3.2.6 20) server (section 3.1.6 16, section 3.3.6 24) Timers peer (section 3.1.2 14, section 3.2.2 17) server (section 3.1.2 14, section 3.3.2 21) Tracking changes 33
implementer considerations 30 parameter index 30  Sequencing rules peer Challenge-Request packet - received 18 EAP Failure packet - received 20 EAP Success packet - received 19 Failure-Request packet - received 19 general packet validation 18	Timer events peer (section 3.1.6 16, section 3.2.6 20) server (section 3.1.6 16, section 3.3.6 24) Timers peer (section 3.1.2 14, section 3.2.2 17) server (section 3.1.2 14, section 3.3.2 21) Tracking changes 33 Transport – messages 12
implementer considerations 30 parameter index 30  Sequencing rules peer Challenge-Request packet - received 18 EAP Failure packet - received 20 EAP Success packet - received 19 Failure-Request packet - received 19	Timer events peer (section 3.1.6 16, section 3.2.6 20) server (section 3.1.6 16, section 3.3.6 24) Timers peer (section 3.1.2 14, section 3.2.2 17) server (section 3.1.2 14, section 3.3.2 21) Tracking changes 33 Transport - messages 12 Triggered events - higher layer
implementer considerations 30 parameter index 30  Sequencing rules peer Challenge-Request packet - received 18 EAP Failure packet - received 20 EAP Success packet - received 19 Failure-Request packet - received 19 general packet validation 18 Master Session Key (MSK) derivation 15 overview 15	Timer events peer (section 3.1.6 16, section 3.2.6 20) server (section 3.1.6 16, section 3.3.6 24) Timers peer (section 3.1.2 14, section 3.2.2 17) server (section 3.1.2 14, section 3.3.2 21) Tracking changes 33 Transport – messages 12 Triggered events – higher layer peer (section 3.1.4 15, section 3.2.4 17)
implementer considerations 30 parameter index 30  Sequencing rules peer Challenge-Request packet - received 18 EAP Failure packet - received 20 EAP Success packet - received 19 Failure-Request packet - received 19 general packet validation 18 Master Session Key (MSK) derivation 15	Timer events peer (section 3.1.6 16, section 3.2.6 20) server (section 3.1.6 16, section 3.3.6 24) Timers peer (section 3.1.2 14, section 3.2.2 17) server (section 3.1.2 14, section 3.3.2 21) Tracking changes 33 Transport - messages 12 Triggered events - higher layer
implementer considerations 30 parameter index 30  Sequencing rules peer Challenge-Request packet - received 18 EAP Failure packet - received 20 EAP Success packet - received 19 Failure-Request packet - received 19 general packet validation 18 Master Session Key (MSK) derivation 15 overview 15 Success-Request packet - received 18	Timer events peer (section 3.1.6 16, section 3.2.6 20) server (section 3.1.6 16, section 3.3.6 24) Timers peer (section 3.1.2 14, section 3.2.2 17) server (section 3.1.2 14, section 3.3.2 21) Tracking changes 33 Transport – messages 12 Triggered events – higher layer peer (section 3.1.4 15, section 3.2.4 17)
implementer considerations 30 parameter index 30  Sequencing rules peer Challenge-Request packet - received 18 EAP Failure packet - received 20 EAP Success packet - received 19 Failure-Request packet - received 19 general packet validation 18 Master Session Key (MSK) derivation 15 overview 15 Success-Request packet - received 18 username 16	Timer events peer (section 3.1.6 16, section 3.2.6 20) server (section 3.1.6 16, section 3.3.6 24) Timers peer (section 3.1.2 14, section 3.2.2 17) server (section 3.1.2 14, section 3.3.2 21) Tracking changes 33 Transport – messages 12 Triggered events – higher layer peer (section 3.1.4 15, section 3.2.4 17) server (section 3.1.4 15, section 3.3.4 21)
implementer considerations 30 parameter index 30  Sequencing rules peer Challenge-Request packet - received 18 EAP Failure packet - received 20 EAP Success packet - received 19 Failure-Request packet - received 19 general packet validation 18 Master Session Key (MSK) derivation 15 overview 15 Success-Request packet - received 18 username 16 server	Timer events peer (section 3.1.6 16, section 3.2.6 20) server (section 3.1.6 16, section 3.3.6 24) Timers peer (section 3.1.2 14, section 3.2.2 17) server (section 3.1.2 14, section 3.3.2 21) Tracking changes 33 Transport – messages 12 Triggered events – higher layer peer (section 3.1.4 15, section 3.2.4 17) server (section 3.1.4 15, section 3.3.4 21)  V Vendor-extensible fields 11
implementer considerations 30 parameter index 30  Sequencing rules peer Challenge-Request packet - received 18 EAP Failure packet - received 20 EAP Success packet - received 19 Failure-Request packet - received 19 general packet validation 18 Master Session Key (MSK) derivation 15 overview 15 Success-Request packet - received 18 username 16 server Challenge-Response packet - received 22 Change-Password-Response packet - received 23	Timer events peer (section 3.1.6 16, section 3.2.6 20) server (section 3.1.6 16, section 3.3.6 24) Timers peer (section 3.1.2 14, section 3.2.2 17) server (section 3.1.2 14, section 3.3.2 21) Tracking changes 33 Transport - messages 12 Triggered events - higher layer peer (section 3.1.4 15, section 3.2.4 17) server (section 3.1.4 15, section 3.3.4 21)  V
implementer considerations 30 parameter index 30  Sequencing rules peer Challenge-Request packet - received 18 EAP Failure packet - received 20 EAP Success packet - received 19 Failure-Request packet - received 19 general packet validation 18 Master Session Key (MSK) derivation 15 overview 15 Success-Request packet - received 18 username 16 server Challenge-Response packet - received 22 Change-Password-Response packet - received 23 Failure-Response packet - received 23	Timer events peer (section 3.1.6 16, section 3.2.6 20) server (section 3.1.6 16, section 3.3.6 24) Timers peer (section 3.1.2 14, section 3.2.2 17) server (section 3.1.2 14, section 3.3.2 21) Tracking changes 33 Transport – messages 12 Triggered events – higher layer peer (section 3.1.4 15, section 3.2.4 17) server (section 3.1.4 15, section 3.3.4 21)  V Vendor-extensible fields 11
implementer considerations 30 parameter index 30  Sequencing rules peer Challenge-Request packet - received 18 EAP Failure packet - received 20 EAP Success packet - received 19 Failure-Request packet - received 19 general packet validation 18 Master Session Key (MSK) derivation 15 overview 15 Success-Request packet - received 18 username 16 server Challenge-Response packet - received 22 Change-Password-Response packet - received 23 Failure-Response packet - received 23 general packet validation 22	Timer events peer (section 3.1.6 16, section 3.2.6 20) server (section 3.1.6 16, section 3.3.6 24) Timers peer (section 3.1.2 14, section 3.2.2 17) server (section 3.1.2 14, section 3.3.2 21) Tracking changes 33 Transport – messages 12 Triggered events – higher layer peer (section 3.1.4 15, section 3.2.4 17) server (section 3.1.4 15, section 3.3.4 21)  V Vendor-extensible fields 11
implementer considerations 30 parameter index 30  Sequencing rules peer Challenge-Request packet - received 18 EAP Failure packet - received 20 EAP Success packet - received 19 Failure-Request packet - received 19 general packet validation 18 Master Session Key (MSK) derivation 15 overview 15 Success-Request packet - received 18 username 16 server Challenge-Response packet - received 22 Change-Password-Response packet - received 23 Failure-Response packet - received 23 general packet validation 22 Master Session Key (MSK) derivation 15	Timer events peer (section 3.1.6 16, section 3.2.6 20) server (section 3.1.6 16, section 3.3.6 24) Timers peer (section 3.1.2 14, section 3.2.2 17) server (section 3.1.2 14, section 3.3.2 21) Tracking changes 33 Transport – messages 12 Triggered events – higher layer peer (section 3.1.4 15, section 3.2.4 17) server (section 3.1.4 15, section 3.3.4 21)  V Vendor-extensible fields 11
implementer considerations 30 parameter index 30  Sequencing rules peer Challenge-Request packet - received 18 EAP Failure packet - received 20 EAP Success packet - received 19 Failure-Request packet - received 19 general packet validation 18 Master Session Key (MSK) derivation 15 overview 15 Success-Request packet - received 18 username 16 server Challenge-Response packet - received 22 Change-Password-Response packet - received 23 Failure-Response packet - received 23 general packet validation 22 Master Session Key (MSK) derivation 15 overview 15	Timer events peer (section 3.1.6 16, section 3.2.6 20) server (section 3.1.6 16, section 3.3.6 24) Timers peer (section 3.1.2 14, section 3.2.2 17) server (section 3.1.2 14, section 3.3.2 21) Tracking changes 33 Transport – messages 12 Triggered events – higher layer peer (section 3.1.4 15, section 3.2.4 17) server (section 3.1.4 15, section 3.3.4 21)  V Vendor-extensible fields 11
implementer considerations 30 parameter index 30  Sequencing rules peer Challenge-Request packet - received 18 EAP Failure packet - received 20 EAP Success packet - received 19 Failure-Request packet - received 19 general packet validation 18 Master Session Key (MSK) derivation 15 overview 15 Success-Request packet - received 18 username 16 server Challenge-Response packet - received 22 Change-Password-Response packet - received 23 Failure-Response packet - received 23 general packet validation 22 Master Session Key (MSK) derivation 15 overview 15 Success-Response packet - received 23	Timer events peer (section 3.1.6 16, section 3.2.6 20) server (section 3.1.6 16, section 3.3.6 24) Timers peer (section 3.1.2 14, section 3.2.2 17) server (section 3.1.2 14, section 3.3.2 21) Tracking changes 33 Transport – messages 12 Triggered events – higher layer peer (section 3.1.4 15, section 3.2.4 17) server (section 3.1.4 15, section 3.3.4 21)  V Vendor-extensible fields 11
implementer considerations 30 parameter index 30  Sequencing rules peer Challenge-Request packet - received 18 EAP Failure packet - received 20 EAP Success packet - received 19 Failure-Request packet - received 19 general packet validation 18 Master Session Key (MSK) derivation 15 overview 15 Success-Request packet - received 18 username 16 server Challenge-Response packet - received 22 Change-Password-Response packet - received 23 Failure-Response packet - received 23 general packet validation 22 Master Session Key (MSK) derivation 15 overview 15	Timer events peer (section 3.1.6 16, section 3.2.6 20) server (section 3.1.6 16, section 3.3.6 24) Timers peer (section 3.1.2 14, section 3.2.2 17) server (section 3.1.2 14, section 3.3.2 21) Tracking changes 33 Transport – messages 12 Triggered events – higher layer peer (section 3.1.4 15, section 3.2.4 17) server (section 3.1.4 15, section 3.3.4 21)  V Vendor-extensible fields 11
implementer considerations 30 parameter index 30  Sequencing rules peer Challenge-Request packet - received 18 EAP Failure packet - received 20 EAP Success packet - received 19 Failure-Request packet - received 19 general packet validation 18 Master Session Key (MSK) derivation 15 overview 15 Success-Request packet - received 18 username 16 server Challenge-Response packet - received 22 Change-Password-Response packet - received 23 Failure-Response packet - received 23 general packet validation 22 Master Session Key (MSK) derivation 15 overview 15 Success-Response packet - received 23 username 16 Server	Timer events peer (section 3.1.6 16, section 3.2.6 20) server (section 3.1.6 16, section 3.3.6 24) Timers peer (section 3.1.2 14, section 3.2.2 17) server (section 3.1.2 14, section 3.3.2 21) Tracking changes 33 Transport – messages 12 Triggered events – higher layer peer (section 3.1.4 15, section 3.2.4 17) server (section 3.1.4 15, section 3.3.4 21)  V Vendor-extensible fields 11
implementer considerations 30 parameter index 30  Sequencing rules peer Challenge-Request packet - received 18 EAP Failure packet - received 20 EAP Success packet - received 19 Failure-Request packet - received 19 general packet validation 18 Master Session Key (MSK) derivation 15 overview 15 Success-Request packet - received 18 username 16 server Challenge-Response packet - received 22 Change-Password-Response packet - received 23 Failure-Response packet - received 23 general packet validation 22 Master Session Key (MSK) derivation 15 overview 15 Success-Response packet - received 23 username 16  Server abstract data model (section 3.1.1 14, section	Timer events peer (section 3.1.6 16, section 3.2.6 20) server (section 3.1.6 16, section 3.3.6 24) Timers peer (section 3.1.2 14, section 3.2.2 17) server (section 3.1.2 14, section 3.3.2 21) Tracking changes 33 Transport – messages 12 Triggered events – higher layer peer (section 3.1.4 15, section 3.2.4 17) server (section 3.1.4 15, section 3.3.4 21)  V Vendor-extensible fields 11
implementer considerations 30 parameter index 30  Sequencing rules peer Challenge-Request packet - received 18 EAP Failure packet - received 20 EAP Success packet - received 19 Failure-Request packet - received 19 general packet validation 18 Master Session Key (MSK) derivation 15 overview 15 Success-Request packet - received 18 username 16 server Challenge-Response packet - received 22 Change-Password-Response packet - received 23 Failure-Response packet - received 23 general packet validation 22 Master Session Key (MSK) derivation 15 overview 15 Success-Response packet - received 23 username 16  Server abstract data model (section 3.1.1 14, section 3.3.1 20)	Timer events peer (section 3.1.6 16, section 3.2.6 20) server (section 3.1.6 16, section 3.3.6 24) Timers peer (section 3.1.2 14, section 3.2.2 17) server (section 3.1.2 14, section 3.3.2 21) Tracking changes 33 Transport – messages 12 Triggered events – higher layer peer (section 3.1.4 15, section 3.2.4 17) server (section 3.1.4 15, section 3.3.4 21)  V Vendor-extensible fields 11
implementer considerations 30 parameter index 30  Sequencing rules peer Challenge-Request packet - received 18 EAP Failure packet - received 20 EAP Success packet - received 19 Failure-Request packet - received 19 general packet validation 18 Master Session Key (MSK) derivation 15 overview 15 Success-Request packet - received 18 username 16 server Challenge-Response packet - received 22 Change-Password-Response packet - received 23 Failure-Response packet - received 23 general packet validation 22 Master Session Key (MSK) derivation 15 overview 15 Success-Response packet - received 23 username 16  Server abstract data model (section 3.1.1 14, section 3.3.1 20) higher-layer triggered events (section 3.1.4 15,	Timer events peer (section 3.1.6 16, section 3.2.6 20) server (section 3.1.6 16, section 3.3.6 24) Timers peer (section 3.1.2 14, section 3.2.2 17) server (section 3.1.2 14, section 3.3.2 21) Tracking changes 33 Transport – messages 12 Triggered events – higher layer peer (section 3.1.4 15, section 3.2.4 17) server (section 3.1.4 15, section 3.3.4 21)  V Vendor-extensible fields 11
implementer considerations 30 parameter index 30  Sequencing rules peer Challenge-Request packet - received 18 EAP Failure packet - received 20 EAP Success packet - received 19 Failure-Request packet - received 19 general packet validation 18 Master Session Key (MSK) derivation 15 overview 15 Success-Request packet - received 18 username 16 server Challenge-Response packet - received 22 Change-Password-Response packet - received 23 general packet validation 22 Master Session Key (MSK) derivation 15 overview 15 Success-Response packet - received 23 general packet validation 22 Master Session Key (MSK) derivation 15 overview 15 Success-Response packet - received 23 username 16  Server abstract data model (section 3.1.1 14, section 3.3.1 20) higher-layer triggered events (section 3.1.4 15, section 3.3.4 21)	Timer events peer (section 3.1.6 16, section 3.2.6 20) server (section 3.1.6 16, section 3.3.6 24) Timers peer (section 3.1.2 14, section 3.2.2 17) server (section 3.1.2 14, section 3.3.2 21) Tracking changes 33 Transport – messages 12 Triggered events – higher layer peer (section 3.1.4 15, section 3.2.4 17) server (section 3.1.4 15, section 3.3.4 21)  V Vendor-extensible fields 11
implementer considerations 30 parameter index 30  Sequencing rules peer Challenge-Request packet - received 18 EAP Failure packet - received 20 EAP Success packet - received 19 Failure-Request packet - received 19 general packet validation 18 Master Session Key (MSK) derivation 15 overview 15 Success-Request packet - received 18 username 16 server Challenge-Response packet - received 22 Change-Password-Response packet - received 23 Failure-Response packet - received 23 general packet validation 22 Master Session Key (MSK) derivation 15 overview 15 Success-Response packet - received 23 username 16  Server abstract data model (section 3.1.1 14, section 3.3.1 20) higher-layer triggered events (section 3.1.4 15,	Timer events peer (section 3.1.6 16, section 3.2.6 20) server (section 3.1.6 16, section 3.3.6 24) Timers peer (section 3.1.2 14, section 3.2.2 17) server (section 3.1.2 14, section 3.3.2 21) Tracking changes 33 Transport – messages 12 Triggered events – higher layer peer (section 3.1.4 15, section 3.2.4 17) server (section 3.1.4 15, section 3.3.4 21)  V Vendor-extensible fields 11